

STEPHENS COUNTY BOARD OF EDUCATION TOCCOA, GEORGIA

ANNUAL FINANCIAL REPORT FOR THE FISCAL YEAR ENDED JUNE 30, 2020 (Including Independent Auditor's Reports)



STEPHENS COUNTY BOARD OF EDUCATION

- TABLE OF CONTENTS -

		<u>Page</u>
	SECTION I	
	FINANCIAL	
INDEPE	NDENT AUDITOR'S REPORT	
EXHIBIT	S	
	BASIC FINANCIAL STATEMENTS	
A B	GOVERNMENT-WIDE FINANCIAL STATEMENTS STATEMENT OF NET POSITION STATEMENT OF ACTIVITIES	1 2
С	FUND FINANCIAL STATEMENTS BALANCE SHEET GOVERNMENTAL FUNDS	3
D	RECONCILIATION OF THE GOVERNMENTAL FUNDS BALANCE SHEET TO THE STATEMENT OF NET POSITION	4
Е	STATEMENT OF REVENUES, EXPENDITURES AND CHANGES	4
_	IN FUND BALANCES GOVERNMENTAL FUNDS	5
F	RECONCILIATION OF THE GOVERNMENTAL FUNDS STATEMENT OF REVENUES, EXPENDITURES AND CHANGES IN FUND	0
G	BALANCES TO THE STATEMENT OF ACTIVITIES NOTES TO THE BASIC FINANCIAL STATEMENTS	6 8
SCHEDU	JLES	
	REQUIRED SUPPLEMENTARY INFORMATION	
1	SCHEDULE OF PROPORTIONATE SHARE OF THE NET PENSION LIABILITY TEACHERS RETIREMENT SYSTEM OF GEORGIA	33
2	SCHEDULE OF CONTRIBUTIONS - TEACHERS RETIREMENT SYSTEM OF GEORGIA	34
3	SCHEDULE OF PROPORTIONATE SHARE OF THE NET PENSION LIABILITY PUBLIC SCHOOL EMPLOYEES RETIREMENT SYSTEM OF GEORGIA	35
4	SCHEDULE OF PROPORTIONATE SHARE OF THE NET OPEB LIABILITY SCHOOL OPEB FUND	
5	SCHEDULE OF CONTRIBUTIONS – SCHOOL OPEB FUND	36 37
6	NOTES TO THE REQUIRED SUPPLEMENTARY INFORMATION	38
7	SCHEDULE OF REVENUES, EXPENDITURES AND CHANGES	
	IN FUND BALANCES - BUDGET AND ACTUAL GENERAL FUND	39

STEPHENS COUNTY BOARD OF EDUCATION

- TABLE OF CONTENTS -

	<u>Page</u>				
SECTION I					
FINANCIAL					
SCHEDULES					
SUPPLEMENTARY INFORMATION					
8 SCHEDULE OF EXPENDITURES OF FEDERAL AWARDS 9 SCHEDULE OF STATE REVENUE 10 SCHEDULE OF APPROVED LOCAL OPTION SALES TAX PROJECTS	40 41 43				
SECTION II					
COMPLIANCE AND INTERNAL CONTROL REPORTS					
INDEPENDENT AUDITOR'S REPORT ON INTERNAL CONTROL OVER FINANCIAL REPORTING AND ON COMPLIANCE AND OTHER MATTERS BASED ON AN AUDIT OF FINANCIAL STATEMENTS PERFORMED IN ACCORDANCE WITH <i>GOVERNMENT AUDITING STANDARDS</i> INDEPENDENT AUDITOR'S REPORT ON COMPLIANCE FOR EACH MAJOR FEDERAL PROGRAM AND ON INTERNAL CONTROL OVER COMPLIANCE REQUIRED BY THE UNIFORM GUIDANCE					

SECTION III

AUDITEE'S RESPONSE TO PRIOR YEAR FINDINGS AND QUESTIONED COSTS
SUMMARY SCHEDULE OF PRIOR YEAR FINDINGS AND QUESTIONED COSTS

SECTION IV

FINDINGS AND QUESTIONED COSTS

SCHEDULE OF FINDINGS AND QUESTIONED COSTS

SECTION I

FINANCIAL

270 Washington Street, S.W., Suite 4-101 Atlanta, Georgia 30334-8400

Greg S. Griffin STATE AUDITOR (404) 656-2174

INDEPENDENT AUDITOR'S REPORT

The Honorable Brian P. Kemp, Governor of Georgia
Members of the General Assembly of the State of Georgia
Members of the State Board of Education
and
Superintendent and Members of the
Stephens County Board of Education

Report on the Financial Statements

We have audited the accompanying financial statements of the governmental activities and each major fund of the Stephens County Board of Education (School District), as of and for the year ended June 30, 2020, and the related notes to the financial statements, which collectively comprise the School District's basic financial statements as listed in the table of contents.

Management's Responsibility for the Financial Statements

Management is responsible for the preparation and fair presentation of these financial statements in accordance with accounting principles generally accepted in the United States of America; this includes the design, implementation, and maintenance of internal control relevant to the preparation and fair presentation of financial statements that are free from material misstatement, whether due to fraud or error.

Auditor's Responsibility

Our responsibility is to express opinions on these financial statements based on our audit. We conducted our audit in accordance with auditing standards generally accepted in the United States of America and the standards applicable to financial audits contained in *Government Auditing Standards*, issued by the Comptroller General of the United States. Those standards require that we plan and perform the audit to obtain reasonable assurance about whether the financial statements are free from material misstatement.

An audit involves performing procedures to obtain audit evidence about the amounts and disclosures in the financial statements. The procedures selected depend on the auditor's judgment, including the assessment of the risks of material misstatement of the financial statements, whether due to fraud or error. In making those risk assessments, the auditor considers internal control relevant to the entity's preparation and fair presentation of the financial statements in order to design audit procedures that are appropriate in the circumstances, but not for the purpose of expressing an opinion on the effectiveness of the entity's internal control. Accordingly, we express no such opinion. An audit also includes evaluating the appropriateness of accounting policies used and the reasonableness of significant accounting estimates made by management, as well as evaluating the overall presentation of the financial statements.

We believe that the audit evidence we have obtained is sufficient and appropriate to provide a basis for our audit opinions.

Opinions

In our opinion, the financial statements referred to above present fairly, in all material respects, the respective financial position of the governmental activities and each major fund of the School District as of June 30, 2020, and the respective changes in financial position for the year then ended in accordance with accounting principles generally accepted in the United States of America.

Emphasis of Matter

As described in Note 2 to the financial statements, in 2020, the Stephens County Board of Education early adopted new accounting guidance, Governmental Accounting Standards Board (GASB) Statement No. 84, *Fiduciary Activities*. The cumulative effect of GASB Statement No. 84 is described in the restatement note in the Notes to the Basic Financial Statements. Our opinions are not modified with respect to this matter.

Other Matters

Required Supplementary Information

Management has omitted the Management's Discussion and Analysis that accounting principles generally accepted in the United States of America require to be presented to supplement the basic financial statements. Such missing information, although not a part of the basic financial statements, is required by the Governmental Accounting Standards Board who considers it to be an essential part of financial reporting for placing the basic financial statements in an appropriate operational, economic, or historical context. Our opinions on the basic financial statements are not affected by this missing information.

Accounting principles generally accepted in the United States of America require that the required supplementary information listed in the table of contents be presented to supplement the basic financial statements. Such information, although not a part of the basic financial statements, is required by the Governmental Accounting Standards Board, who considers it to be an essential part of financial reporting for placing the basic financial statements in an appropriate operational, economic, or historical context. We have applied certain limited procedures to the required supplementary information in accordance with auditing standards generally accepted in the United States of America, which consisted of inquiries of management about the methods of preparing the information and comparing the information for consistency with management's responses to our inquiries, the basic financial statements, and other knowledge we obtained during our audit of the basic financial statements. We do not express an opinion or provide any assurance on the information because the limited procedures do not provide us with sufficient evidence to express an opinion or provide any assurance.

Other Information

Our audit was conducted for the purpose of forming opinions on the financial statements that collectively comprise the School District's basic financial statements. The accompanying supplementary information, as listed in the table of contents, is presented for the purposes of additional analysis and is not a required part of the basic financial statements. The Schedule of Expenditures of Federal Awards is presented for purposes of additional analysis as required by Title 2 U. S. Code of Federal Regulations (CFR) Part 200, Uniform Administrative Requirements, Cost Principles, and Audit Requirements for Federal Awards, and is also not a required part of the basic financial statements.

The accompanying supplementary information is the responsibility of management and was derived from and relates directly to the underlying accounting and other records used to prepare the basic financial statements. Such information has been subjected to the auditing procedures applied in the audit of the basic financial statements and certain additional procedures, including comparing and reconciling such information directly to the underlying accounting and other records used to prepare the basic financial statements or to the basic financial statements themselves, and other additional procedures in accordance with auditing standards generally accepted in the United States of America. In our opinion, the information is fairly stated, in all material respects, in relation to the basic financial statements taken as a whole.

Other Reporting Required by Government Auditing Standards

In accordance with *Government Auditing Standards*, we have also issued our report dated August 30, 2021 on our consideration of the School District's internal control over financial reporting and on our tests of its compliance with certain provisions of laws, regulations, contracts, and grant agreements and other matters. The purpose of that report is solely to describe the scope of our testing of internal control over financial reporting and compliance and the results of that testing, and not to provide an opinion on the effectiveness of the School District's internal control over financial reporting or on compliance. That report is an integral part of an audit performed in accordance with *Government Auditing Standards* in considering the School District's internal control over financial reporting and compliance.

A copy of this report has been filed as a permanent record and made available to the press of the State, as provided for by Official Code of Georgia Annotated section 50-6-24.

Respectfully submitted,

They S. Lliff

Greg S. Griffin State Auditor

August 30, 2021



STEPHENS COUNTY BOARD OF EDUCATION STATEMENT OF NET POSITION JUNE 30, 2020

	GOVERNMENTAL ACTIVITIES
<u>ASSETS</u>	
Cash and Cash Equivalents	\$ 18,361,946.13
Investments	17,496.37
Receivables, Net	
Taxes	942,523.42
State Government	2,981,462.00
Federal Government Other	176,477.83 54,059.65
Inventories	30,733.16
Prepaid Items	205,864.00
Restricted Assets	
Investments with Fiscal Agent or Trustee	5,529,709.22
Capital Assets, Non-Depreciable	10,067,546.00
Capital Assets, Depreciable (Net of Accumulated Depreciation)	75,286,477.00
Total Assets	113,654,294.78
DEFERRED OUTFLOWS OF RESOURCES	
Deleted to Defeard Descript Descript Disc	40,404,074,00
Related to Defined Benefit Pension Plan Related to OPEB Plan	10,421,971.00 2,790,028.00
Neialed to OFEB Fiall	2,190,028.00
Total Deferred Outflows of Resources	13,211,999.00
LIABILITIES	
Accounts Payable	109,373.41
Salaries and Benefits Payable	4,636,582.21
Interest Payable	21,082.75
Deposits and Unearned Revenue	54,456.19
Net Pension Liability	35,345,930.00
Net OPEB Liability	30,495,545.00
Long-Term Liabilities	
Due Within One Year	1,690,000.00
Due in More Than One Year	4,000,000.00
Total Liabilities	76,352,969.56
DEFERRED INFLOWS OF RESOURCES	
Related to Defined Benefit Pension Plan	2,344,847.00
Related to OPEB Plan	7,616,507.00
Total Deferred Inflows of Resources	9,961,354.00
NET POSITION	
Net Investment in Capital Assets	80,017,771.75
Restricted for	1 104 000 17
Continuation of State/Federal Programs Debt Service	1,184,099.17 7,996,634.82
Capital Projects	425,362.68
Unrestricted (Deficit)	(49,071,898.20)
	(::,::::,::::::::::::::::::::::::::::::
Total Net Position	\$ 40,551,970.22
i otal mot i ooktoli	4 40,001,010.22

STEPHENS COUNTY BOARD OF EDUCATION STATEMENT OF ACTIVITIES FOR THE YEAR ENDED JUNE 30, 2020

				PROGRAM REVENUES					1	NET (EXPENSES)
	_	EXPENSES	CI	HARGES FOR SERVICES		OPERATING GRANTS AND CONTRIBUTIONS		CAPITAL GRANTS AND CONTRIBUTIONS	Α	REVENUES IND CHANGES IN NET POSITION
GOVERNMENTAL ACTIVITIES										
Instruction	\$	28,713,568.45 \$	\$	219,235.38	\$	21,365,533.28	\$	1,459,973.60	\$	(5,668,826.19)
Support Services										
Pupil Services		2,056,057.72		20,766.96		672,016.49		-		(1,363,274.27)
Improvement of Instructional Services		820,498.90		-		559,907.70		-		(260,591.20)
Educational Media Services		473,619.87		-		564,903.68				91,283.81
General Administration		765,319.52		-		283,030.20		6,814.83		(475,474.49)
School Administration		2,397,588.68		-		1,294,979.05		-		(1,102,609.63)
Business Administration		618,237.98		-		198,177.70				(420,060.28)
Maintenance and Operation of Plant		2,885,151.67		-		1,222,281.60		12,637.71		(1,650,232.36)
Student Transportation Services		2,143,706.53		-		909,537.93		-		(1,234,168.60)
Central Support Services		193,899.43		-		550.01		-		(193,349.42)
Other Support Services		472,717.95		-		299,369.52		-		(173,348.43)
Operations of Non-Instructional Services										
Enterprise Operations		476,633.26		-		-		-		(476,633.26)
Food Services		2,153,167.09		165,498.51		1,859,343.69		20,892.76		(107,432.13)
Interest on Short-Term and Long-Term Debt	_	89,228.50	_	-		-	-	79,228.98		(9,999.52)
Total Governmental Activities	\$_	44,259,395.55 \$	\$	405,500.85	\$	29,229,630.85	\$	1,579,547.88		(13,044,715.97)
General Revenues										
Taxes										
Property Taxes										
For Maintenance and Operations										11,065,716.06
Sales Taxes										
Special Purpose Local Option Sales Tax										
For Debt Service										4,286,506.37
Other Sales Tax										113,309.00
Grants and Contributions not Restricted to Specific Programs										2,214,845.00
Investment Earnings										366,416.30
Miscellaneous										1,417,204.40
Total General Revenues										19,463,997.13
Change in Net Position										6,419,281.16
Net Position - Beginning of Year - Restated									_	34,132,689.06
Net Position - End of Year									\$	40,551,970.22

STEPHENS COUNTY BOARD OF EDUCATION BALANCE SHEET GOVERNMENTAL FUNDS JUNE 30, 2020

	_	GENERAL FUND	PF	CAPITAL ROJECTS FUND	_	DEBT SERVICE FUND		TOTAL
<u>ASSETS</u>								
Cash and Cash Equivalents Investments Receivables, Net	\$	16,132,041.34 \$ 17,496.37	4	175,438.73 -	\$	1,754,466.06	\$	18,361,946.13 17,496.37
Taxes		230,063.88		-		712,459.54		942,523.42
State Government		2,981,462.00		-		-		2,981,462.00
Federal Government		155,395.08		-		-		155,395.08
Other		54,059.65		-		-		54,059.65
Inventories		30,733.16		-		-		30,733.16
Prepaid Items		205,864.00		-		-		205,864.00
Restricted Assets								
Investments with a Fiscal Agent or Trustee	_	<u> </u>		-	_	5,529,709.22	-	5,529,709.22
Total Assets	\$	19,807,115.48 \$	4	175,438.73	\$	7,996,634.82	\$	28,279,189.03
<u>LIABILITIES</u>	-				_		_	
LIABILITIES								
Accounts Payable	\$	59,297.36 \$		50,076.05	\$	-	\$	109,373.41
Salaries and Benefits Payable		4,636,582.21		-		-		4,636,582.21
Deposits and Unearned Revenue	_	54,456.19		-	_	-		54,456.19
Total Liabilities	_	4,750,335.76		50,076.05	_	-	_	4,800,411.81
DEFERRED INFLOWS OF RESOURCES								
Upavailable Povenue Preperty Tayos		6,576.41						6,576.41
Unavailable Revenue - Property Taxes Unavailable Revenue - Special Purpose Local Option Sales Tax		0,576.41		-		353,096.23		353,096.23
Unavailable Nevertue - Special Furpose Local Option Sales Tax	_				_	333,090.23	. –	333,090.23
Total Deferred Inflows of Resources	_	6,576.41			_	353,096.23	. <u> </u>	359,672.64
FUND BALANCES								
Nonspendable		236,597.16		-		-		236,597.16
Restricted		1,153,366.01	4	125,362.68		7,643,538.59		9,222,267.28
Committed		570,136.97		-		-		570,136.97
Unassigned		13,090,103.17		-		-		13,090,103.17
Total Fund Balances		15,050,203.31	4	125,362.68		7,643,538.59		23,119,104.58
Total Liabilities, Deferred Inflows of Resources, and Fund Balances	\$=	19,807,115.48 \$	4	175,438.73	\$_	7,996,634.82	\$_	28,279,189.03

STEPHENS COUNTY BOARD OF EDUCATION RECONCILIATION OF THE GOVERNMENTAL FUNDS BALANCE SHEET TO THE STATEMENT OF NET POSITION JUNE 30, 2020

Total fund balances - governmental funds (Exhibit "C")			\$ 23,119,104.58
Amounts reported for governmental activities in the Statement of Net Position are different because:			
Capital assets used in governmental activities are not financial resources and therefore are not reported in the funds.			
Land Construction in progress Buildings and improvements Equipment Land improvements Accumulated depreciation Some liabilities are not due and payable in the current period and,	\$	2,662,382.00 7,405,164.00 99,899,851.00 7,268,332.00 3,216,144.00 (35,097,850.00)	85,354,023.00
therefore, are not reported in the funds.			
Net pension liability Net OPEB liability	\$ 	(35,345,930.00) (30,495,545.00)	(65,841,475.00)
Qualified School Construction Bond Interest Subsidy recorded as revenue in the Statement of Activities that do not provide current financial resources are not recorded as revenue on the governmental fund statements.			21,082.75
Deferred outflows and inflows of resources related to pensions/OPEB are applicable to future periods and, therefore, are not reported in the funds.			
Related to OPEB	\$ _	8,077,124.00 (4,826,479.00)	3,250,645.00
Taxes that are not available to pay for current period expenditures are deferred in the funds.			359,672.64
Long-term liabilities, and related accrued interest, are not due and payable in the current period and therefore are not reported in the funds.			
Bonds payable Accrued interest payable	\$ 	(5,690,000.00) (21,082.75)	(5,711,082.75)

Net position of governmental activities (Exhibit "A")

40,551,970.22

STEPHENS COUNTY BOARD OF EDUCATION STATEMENT OF REVENUES, EXPENDITURES AND CHANGES IN FUND BALANCES GOVERNMENTAL FUNDS YEAR ENDED JUNE 30, 2020

	_	GENERAL FUND	CAPITA PROJEC FUND	CTS		DEBT SERVICE FUND		TOTAL
REVENUES								
Property Taxes Sales Taxes State Funds Federal Funds Charges for Services Investment Earnings Miscellaneous	\$	11,073,392.94 \$ 113,309.00 26,975,415.93 4,356,224.92 405,500.85 156,470.57 1,375,582.79	1,500,3	- \$ 18.90 21.61		3,933,410.14 - - 209,945.73 79,228.98	\$ 	11,073,392.94 4,046,719.14 28,475,734.83 4,356,224.92 405,500.85 366,416.30 1,496,433.38
Total Revenues	_	44,455,897.00	1,541,9	40.51		4,222,584.85		50,220,422.36
EXPENDITURES								
Current Instruction Support Services		27,136,253.51	224,2	47.02		-		27,360,500.53
Pupil Services		2,045,960.72		-		-		2,045,960.72
Improvement of Instructional Services		817,781.90		-		-		817,781.90 473,552.87
Educational Media Services General Administration		473,552.87 763,920.52		-		-		763,920.52
School Administration		2,455,441.68		-		-		2,455,441.68
Business Administration		616,238.98		-		-		616,238.98
Maintenance and Operation of Plant		3,023,054.68	120,1	23.00		-		3,143,177.68
Student Transportation Services		1,906,582.45	195,9	40.08		-		2,102,522.53
Central Support Services		193,620.43		-		-		193,620.43
Other Support Services		471,848.95		-		-		471,848.95
Enterprise Operations		412,826.26		-		-		412,826.26
Food Services Operation		2,162,270.76	7.007.0	-		-		2,162,270.76
Capital Outlay Debt Service		-	7,067,9	36.91		-		7,067,936.91
Dues and Fees		_				4,897.50		4,897.50
Interest		-		_		84,331.00		84,331.00
	-						_	
Total Expenditures	-	42,479,353.71	7,608,2	47.01		89,228.50	_	50,176,829.22
Revenues over (under) Expenditures	_	1,976,543.29	(6,066,3	06.50)		4,133,356.35	_	43,593.14
OTHER FINANCING SOURCES (USES)								
Transfers In		-	6,363,8	49.58		-		6,363,849.58
Transfers Out	_	(11,793.83)	_	-		(6,352,055.75)	_	(6,363,849.58)
Total Other Financing Sources (Uses)	-	(11,793.83)	6,363,8	49.58		(6,352,055.75)	_	
Net Change in Fund Balances		1,964,749.46	297,5	43.08		(2,218,699.40)		43,593.14
Fund Balances - Beginning - Restated	_	13,085,453.85	127,8	19.60		9,862,237.99		23,075,511.44
Fund Balances - Ending	\$_	15,050,203.31 \$	425,3	62.68	S	7,643,538.59	\$	23,119,104.58

STEPHENS COUNTY BOARD OF EDUCATION RECONCILIATION OF THE GOVERNMENTAL FUNDS STATEMENT OF REVENUES, EXPENDITURES AND CHANGES IN FUND BALANCES TO THE STATEMENT OF ACTIVITIES JUNE 30, 2020

Net change in fund balances total governmental funds (Exhibit "E")

\$ 43,593.14

Amounts reported for governmental activities in the Statement of Activities are different because:

Governmental funds report capital outlays as expenditures. However, in the Statement of Activities, the cost of capital assets is allocated over their estimated useful lives as depreciation expense.

 Capital outlay
 \$ 7,635,505.67

 Depreciation expense
 (1,573,008.00)
 6,062,497.67

Taxes reported in the Statement of Activities that do not provide current financial resources are not reported as revenues in the funds.

 June 30, 2019
 \$ (14,253.29)

 June 30, 2020
 359,672.64
 345,419.35

District pension contributions are reported as expenditures in the governmental funds when made. However, they are reported as deferred outflows of resources in the Statement of Net Position because the reported net pension/OPEB liability is measured a year before the District's report date. Pension/OPEB expense, which is the change in the net pension/OPEB liability adjusted for changes in deferred outflows and inflows of resources related to pensions/OPEB, is reported in the Statement of Activities.

 Pension expense
 \$ 86,979.00

 OPEB expense
 (119,208.00)
 (32,229.00)

Some items reported in the Statement of Activities do not require the use of current financial resources and therefore are not reported as expenditures in governmental funds.


Accrued interest on issuance of bonds

June 30, 2019 \$ 21,082.75

June 30, 2020 (21,082.75)

Change in net position of governmental activities (Exhibit "B")

\$ 6,419,281.16



NOTE 1: DESCRIPTION OF SCHOOL DISTRICT AND REPORTING ENTITY

REPORTING ENTITY

The Stephens County Board of Education (School District) was established under the laws of the State of Georgia and operates under the guidance of a board elected by the voters and a Superintendent appointed by the Board. The School District is organized as a separate legal entity and has the power to levy taxes and issue bonds. Its budget is not subject to approval by any other entity. Accordingly, the School District is a primary government and consists of all the organizations that compose its legal entity.

BLENDED COMPONENT UNIT

The Stephens County School Building Authority was created by House Bill 837 during the 2005 session of the Georgia General Assembly. The purpose of the Authority is to provide, acquire, construct, equip, maintain, and operate public service facilities, to acquire the necessary property therefore, both real and personal, and to lease or sell any or all of such facilities, including real and personal property for the benefit of the Stephens County School District. The Authority consists of five members appointed by the governing authority of the Stephens County School District.

The Stephens County School Building Authority is a component unit of the Stephens County Board of Education and as such the Authority's financial activity has been blended with the Stephens County Board of Education's basic financial statements.

NOTE 2: SUMMARY OF SIGNIFICANT ACCOUNTING POLICIES

The accompanying financial statements of the School District have been prepared in conformity with generally accepted accounting principles (GAAP) as prescribed by the Governmental Accounting Standards Board (GASB). GASB is the accepted standard-setting body for governmental accounting and financial reporting principles. The most significant of the School District's accounting policies are described below.

BASIS OF PRESENTATION

The School District's basic financial statements are collectively comprised of the government-wide financial statements, fund financial statements and notes to the basic financial statements. The government-wide statements focus on the School District as a whole, while the fund financial statements focus on major funds. Each presentation provides valuable information that can be analyzed and compared between years and between governments to enhance the information's usefulness.

GOVERNMENT-WIDE STATEMENTS

The Statement of Net Position and the Statement of Activities display information about the financial activities of the overall School District. Eliminations have been made to minimize the double counting of internal activities. Governmental activities generally are financed through taxes, intergovernmental revenues, and other nonexchange transactions.

The Statement of Net Position presents the School District's non-fiduciary assets, deferred outflows of resources, deferred inflows of resources and liabilities, with the difference reported as net position. Net position is reported in three categories as follows:

- Net investment in capital assets consists of the School District's total investment in capital
 assets, net of accumulated depreciation, and reduced by outstanding debt obligations related
 to those capital assets. To the extent debt has been incurred but not yet expended for capital
 assets, such amounts are not included as a component of net investment in capital assets.
- 2. **Restricted net position** consists of resources for which the School District is legally or contractually obligated to spend in accordance with restrictions imposed by external third parties or imposed by law through constitutional provisions or enabling legislation.

3. **Unrestricted net position** consists of resources not meeting the definition of the two preceding categories. Unrestricted net position often has constraints on resources imposed by management which can be removed or modified.

The Statement of Activities presents a comparison between direct expenses and program revenues for each function of the School District's governmental activities.

Direct expenses are those that are specifically associated with a program or function and, therefore, are clearly identifiable to a particular function. Indirect expenses (expenses of the School District related to the administration and support of the School District's programs, such as office and maintenance personnel and accounting) are not allocated to programs.

Program revenues include (a) charges paid by the recipients of goods or services offered by the programs and (b) grants and contributions that are restricted to meeting the operational or capital requirements of a particular program. Revenues that are not classified as program revenues, including all taxes, are presented as general revenues.

FUND FINANCIAL STATEMENTS:

The fund financial statements provide information about the School District's funds. Eliminations have been made to minimize the double counting of internal activities. The emphasis of fund financial statements is on major governmental funds, each displayed in a separate column.

The School District reports the following major governmental funds:

- The general fund is the School District's primary operating fund. It accounts for and reports all
 financial resources not accounted for and reported in another fund.
- The capital projects fund accounts for and reports financial resources including Education Special Purpose Local Option Sales Tax (ESPLOST) and grants from Georgia State Financing and Investment Commission that are restricted, committed or assigned for capital outlay expenditures, including the acquisition or construction of capital facilities and other capital assets.
- The debt service fund accounts for and reports financial resources that are restricted, committed, or assigned including taxes (sales) legally restricted for the payment of general long-term principal and interest.

BASIS OF ACCOUNTING

The basis of accounting determines when transactions are reported on the financial statements. The government-wide financial statements are reported using the economic resources measurement focus and the accrual basis of accounting. Revenues are recorded when earned and expenses are recorded at the time liabilities are incurred, regardless of when the related cash flows take place. Nonexchange transactions, in which the School District gives (or receives) value without directly receiving (or giving) equal value in exchange, include property taxes, sales taxes, grants and donations. On an accrual basis, revenue from property taxes is recognized in the fiscal year for which the taxes are levied. Revenue from sales taxes is recognized in the fiscal year in which the underlying transaction (sale) takes place. Revenue from grants and donations is recognized in the fiscal year in which all eligibility requirements have been satisfied.

The School District uses funds to report on its financial position and the results of its operations. Fund accounting is designed to demonstrate legal compliance and to aid financial management by segregating transactions related to certain governmental functions or activities. A fund is a separate accounting entity with a self-balancing set of accounts.

Governmental funds are reported using the current financial resources measurement focus and the modified accrual basis of accounting. Under this method, revenues are recognized when measurable and available. The School District considers all revenues reported in the governmental funds to be available if they are collected within sixty days after year-end. The School District considers all intergovernmental revenues to be available if they are collected within 120 days after year-end. Property taxes, sales taxes and interest are considered to be susceptible to accrual. Expenditures are recorded when the related fund liability is incurred, except for principal and interest on general long-term debt which are recognized as expenditures to the extent they have matured. Capital asset acquisitions are reported as expenditures in governmental funds. Proceeds of general long-term liabilities are reported as other financing sources.

The School District funds certain programs by a combination of specific cost-reimbursement grants, categorical grants, and general revenues. Thus, when program costs are incurred, there are both restricted and unrestricted resources available to finance the program. It is the School District's policy to first apply grant resources to such programs, followed by cost-reimbursement grants, then general revenues.

NEW ACCOUNTING PRONOUNCEMENTS

In fiscal year 2020, the School District adopted Governmental Accounting Standards Board (GASB) Statement No. 95, *Postponement of the Effective Dates of Certain Authoritative Guidance*. The primary objective of this statement is to provide temporary relief to governments and other stakeholders in light of the COVID-19 pandemic. That objective is accomplished by postponing the effective dates of certain provisions in statements and Implementation Guides that first became effective or are scheduled to become effective for period beginning after June 15, 2018, and later.

In fiscal year 2020, the School District early adopted Governmental Accounting Standards Board (GASB) Statement No. 84, *Fiduciary Activities*. This statement establishes criteria for identifying fiduciary activities of all state and local governments. The focus of the criteria generally is on (1) whether a government is controlling the assets of the fiduciary activity and (2) the beneficiaries with whom a fiduciary relationship exists. Separate criteria are included to identify fiduciary component units and postemployment benefit arrangements that are fiduciary activities. An activity meeting the criteria should be reported in a fiduciary fund in the basic financial statements. Governments with activities meeting the criteria should present a statement of fiduciary net position and a statement of changes in fiduciary net position. The cumulative effect of GASB Statement No. 84 is described in the restatement note.

In fiscal year 2020, the School District early adopted Governmental Accounting Standards Board (GASB) Statement No. 90, *Majority Equity Interests*. It defines a majority equity interest and specifies that majority equity interest in a legal separate organization should be reported as an investment. A majority equity interest that meets the definition of an investment should be measured using the equity method, unless it is held by a special-purpose government engaged only in fiduciary activities, a fiduciary fund, or an endowment (including permanent and term endowments) or permanent fund. Those governments and funds should measure the majority equity interest at fair value. The adoption of this statement did not have an impact on the School District's financial statements.

CASH AND CASH EQUIVALENTS

Cash and cash equivalents consist of cash on hand, demand deposits, investments in the State of Georgia local government investment pool (Georgia Fund 1) and short-term investments with original maturities of three months or less from the date of acquisition in authorized financial institutions. Official Code of Georgia Annotated (O.C.G.A.) §45-8-14 authorizes the School District to deposit its funds in one or more solvent banks, insured Federal savings and loan associations or insured chartered building and loan associations.

INVESTMENTS

The School District can invest its funds as permitted by O.C.G.A. §36-83-4. In selecting among options for investment or among institutional bids for deposits, the highest rate of return shall be the objective, given equivalent conditions of safety and liquidity.

Investments made by the School District in nonparticipating interest-earning contracts (such as certificates of deposit) and repurchase agreements are reported at cost. Participating interest-earning contracts and money market investments with a maturity at purchase of one year or less are reported at amortized cost. All other investments are reported at fair value.

For accounting purposes, certificates of deposit are classified as investments if they have an original maturity greater than three months when acquired.

RECEIVABLES

Receivables consist of amounts due from property and sales taxes, grant reimbursements due on Federal, State or other grants for expenditures made but not reimbursed and other receivables disclosed from information available. Receivables are recorded when either the asset or revenue recognition criteria has been met. Receivables recorded on the basic financial statements do not include any amounts which would necessitate the need for an allowance for uncollectible receivables.

INVENTORIES

Food Inventories

On the basic financial statements, inventories of donated food commodities used in the preparation of meals are reported at their Federally assigned value and purchased foods inventories are reported at cost (calculated on the first-in, first-out basis). The School District uses the consumption method to account for inventories whereby donated food commodities are recorded as an asset and as revenue when received, and expenses/expenditures are recorded as the inventory items are used. Purchased foods are recorded as an asset when purchased and expenses/expenditures are recorded as the inventory items are used.

PREPAID ITEMS

Payments made to vendors for services that will benefit future accounting periods are recorded as prepaid items, in both the government-wide and governmental fund financial statements.

RESTRICTED ASSETS

Certain resources set aside for repayment of debt are classified as restricted assets on the Statement of net position because their use is limited by applicable debt statutes, e.g. Qualified Zone Academy Bond sinking funds and Qualified School Construction Bond sinking funds.

CAPITAL ASSETS

On the government-wide financial statements, capital assets are recorded at cost where historical records are available and at estimated historical cost based on appraisals or deflated current replacement cost where no historical records exist. Donated capital assets are recorded at the acquisition value on the date donated. The cost of normal maintenance and repairs that do not add to the value of assets or materially extend the useful lives of the assets is not capitalized. The School District does not capitalize book collections or works of art.

Capital acquisition and construction are recorded as expenditures in the governmental fund financial statements at the time of purchase (including ancillary charges), and the related assets are reported as capital assets in the governmental activities column in the government-wide financial statements.

Depreciation is computed using the straight-line for all assets, except land, and is used to allocate the actual or estimated historical cost of capital assets over estimated useful lives.

Capitalization thresholds and estimated useful lives of capital assets reported in the government-wide statements are as follows:

		Capitalization	Estimated
	_	Policy	Useful Life
Land		All	N/A
Land Improvements	\$	10,000.00	10 to 60 years
Buildings and Improvements	\$	10,000.00	10 to 80 years
Equipment	\$	10,000.00	5 to 30 years
Intangible Assets	\$	100,000.00	Individually determined

DEFERRED OUTFLOWS/INFLOWS OF RESOURCES

In addition to assets, the statement of financial position will report a separate section for deferred outflows of resources. This separate financial statement element represents a consumption of resources that applies to a future period(s) and therefore will not be recognized as an outflow of resources (expense/expenditure) until then.

In addition to liabilities, the statement of financial position will report a separate section for deferred inflows of resources. This separate financial statement element represents an acquisition of resources that applies to a future period(s) and therefore will not be recognized as an inflow of resources (revenue) until that time.

LONG-TERM LIABILITIES AND BOND DISCOUNTS/PREMIUMS

In the School District's government-wide financial statements, outstanding debt is reported as liabilities. Bond premiums and discounts and the difference between the reacquisition price and the net carrying value of refunded debt are deferred and amortized over the life of the bonds using the straight-line method. To conform to generally accepted accounting principles, bond premiums and discounts should be amortized using the effective interest method. The effect of this deviation is deemed to be immaterial to the fair presentation of the basic financial statements. Bond issuance costs are recognized as an outflow of resources in the fiscal year in which the bonds are issued.

In the governmental fund financial statements, the School District recognizes the proceeds of debt and premiums as other financing sources of the current period. Bond issuance costs are reported as debt service expenditures.

PENSIONS

For purposes of measuring the net pension liability, deferred outflows of resources and deferred inflows of resources related to pensions, and pension expense, information about the pension plan's fiduciary net position and additions to/deductions from the plan's fiduciary net position have been determined on the same basis as they are reported by the plan. For this purpose, benefit payments (including refunds of employee contributions) are recognized when due and payable in accordance with the benefit terms. Investments are reported at fair value.

POSTEMPLOYMENT BENEFITS OTHER THAN PENSIONS (OPEB)

For purposes of measuring the net OPEB liability, deferred outflows of resources and deferred inflows of resources related to OPEB, and OPEB expense, information about the fiduciary net position of the Georgia School Employees Postemployment Benefit Fund (School OPEB Fund) and additions to/deductions from School OPEB Fund fiduciary net position have been determined on the same basis as they are reported by School OPEB Fund. For this purpose, benefit payments are recognized when due and payable in accordance with the benefit terms. Investments are reported at fair value.

FUND BALANCES

Fund balance for governmental funds is reported in classifications that comprise a hierarchy based primarily on the extent to which the government is bound to honor constraints on the specific purposes for which amounts in those funds can be spent.

The School District's fund balances are classified as follows:

Nonspendable consists of resources that cannot be spent either because they are in a nonspendable form or because they are legally or contractually required to be maintained intact.

Restricted consists of resources that can be used only for specific purposes pursuant constraints either (1) externally imposed by creditors, grantors, contributors, or laws and regulations of other governments or (2) imposed by law through constitutional provisions or enabling legislation.

Committed consists of resources that can be used only for specific purposes pursuant to constraints imposed by formal action of the Board. The Board is the School District's highest level of decision-making authority, and the formal action that is required to be taken to establish, modify, or rescind a fund balance commitment is a resolution approved by the Board. Committed fund balance also should incorporate contractual obligations to the extent that existing resources in the fund have been specifically committed for use in satisfying those contractual requirements.

Assigned consists of resources constrained by the School District's intent to be used for specific purposes but are neither restricted nor committed. The intent should be expressed by (1) the Board or (2) the budget or finance committee, or the Superintendent, or designee, to assign amounts to be used for specific purposes.

Unassigned consists of resources within the general fund not meeting the definition of any aforementioned category. The general fund should be the only fund that reports a positive unassigned fund balance amount. In other governmental funds, it may be necessary to report a negative unassigned fund balance.

USE OF ESTIMATES

The preparation of the financial statements in conformity with accounting principles generally accepted in the United States requires management to make estimates and assumptions that affect the amounts reported in the financial statements and accompanying notes. Actual results may differ from those estimates.

PROPERTY TAXES

The Stephens County Board of Commissioners adopted the property tax levy for the 2019 tax digest year (calendar year) on September 6, 2019 (levy date) based on property values as of January 1, 2019. Taxes were due on November 15, 2019 (lien date. Taxes collected within the current fiscal year or within 60 days after year-end on the 2019 tax digest are reported as revenue in the governmental funds for fiscal year 2020. The Stephens County Tax Commissioner bills and collects the property taxes for the School District, withholds 2.5% of taxes collected as a fee for tax collection and remits the balance of taxes collected to the School District. Property tax revenues, at the fund reporting level, during the fiscal year ended June 30, 2020, for maintenance and operations amounted to \$11,073,392.94.

The tax millage rate levied for the 2019 tax year (calendar year) for the School District was as follows (a mill equals \$1 per thousand dollars of assessed value):

School Operations 16.80 mills

Additionally, Title Ad Valorem Tax revenues, at the fund reporting level, which are included in the property taxes shown above, amounted to \$1,206,298.46 during fiscal year ended June 30, 2020.

SALES TAXES

Education Special Purpose Local Option Sales Tax (ESPLOST), at the fund reporting level, during the year amounted to \$3,933,410.14 and is to be used for capital outlay for educational purposes or debt service. This sales tax was authorized by local referendum and the sales tax must be re-authorized at least every five years. The most recent authorization expires December 31, 2022.

NOTE 3: BUDGETARY DATA

The budget is a complete financial plan for the School District's fiscal year and is based upon careful estimates of expenditures together with probable funding sources. The budget is legally adopted each year for the general, debt service, and capital projects funds. There is no statutory prohibition regarding over expenditure of the budget at any level. The budget for all governmental funds except the various school activity (principal) accounts is prepared and adopted by fund and function. The legal level of budgetary control was established by the Board at the aggregate fund level. The budget for the general fund was prepared in accordance with accounting principles generally accepted in the United States of America.

The budgetary process begins with the School District's administration presenting an initial budget for the Board's review. The administration makes revisions as necessary based on the Board's guidelines, and a tentative budget is approved. After approval of this tentative budget by the Board, such budget is advertised at least once in a newspaper of general circulation in the locality, as well as the School District's website. At the next regularly scheduled meeting of the Board after advertisement, the Board receives comments on the tentative budget, makes revisions as necessary and adopts a final budget. The approved budget is then submitted, in accordance with provisions of O.C.G.A. §20-2-167(c), to the Georgia Department of Education. The Board may increase or decrease the budget at any time during the year. All unexpended budget authority lapses at fiscal year-end.

The Superintendent is authorized by the Board to approve adjustments of no more than 5% of the amount budgeted for expenditures in any budget function for any fund. The Superintendent shall report any such adjustments to the Board. If expenditure of funds in any budget function for any fund is anticipated to be more than 5% of the budgeted amount, the Superintendent shall request Board approval for the budget amendment. Any position or expenditure not previously approved in the annual budget that exceeds \$10,000.00 shall require Board approval unless the Superintendent deems the position or purchase an emergency. In such case, the expenditure shall be reported to the Board at its regularly scheduled meeting. Under no circumstance is the Superintendent or other staff person authorized to spend funds that exceed the total budget without approval by the Board.

See the General Fund Schedule of Revenues, Expenditures and Changes in Fund Balances – Budget to Actual in the Supplementary Information Section for a detail of any over/under expenditures during fiscal year 2020.

NOTE 4: DEPOSITS, CASH EQUIVALENTS AND INVESTMENTS

COLLATERALIZATION OF DEPOSITS

O.C.G.A. \S 45-8-12 provides that there shall not be on deposit at any time in any depository for a time longer than ten days a sum of money which has not been secured by surety bond, by guarantee of insurance, or by collateral. The aggregate of the face value of such surety bond and the market value of securities pledged shall be equal to not less than 110% of the public funds being secured after the deduction of the amount of deposit insurance. If a depository elects the pooled method (O.C.G.A. \S 45-8-13.1) the aggregate of the market value of the securities pledged to secure a pool of public funds shall be not less than 110% of the daily pool balance.

Acceptable security for deposits consists of any one of or any combination of the following:

- (1) Surety bond signed by a surety company duly qualified and authorized to transact business within the State of Georgia,
- (2) Insurance on accounts provided by the Federal Deposit Insurance Corporation,
- (3) Bonds, bills, notes, certificates of indebtedness or other direct obligations of the United States or of the State of Georgia,
- (4) Bonds, bills, notes, certificates of indebtedness or other obligations of the counties or municipalities of the State of Georgia,
- (5) Bonds of any public authority created by the laws of the State of Georgia, providing that the statute that created the authority authorized the use of the bonds for this purpose,
- (6) Industrial revenue bonds and bonds of development authorities created by the laws of the State of Georgia, and
- (7) Bonds, bills, notes, certificates of indebtedness, or other obligations of a subsidiary corporation of the United States government, which are fully guaranteed by the United States government both as to principal and interest or debt obligations issued by or securities guaranteed by the Federal Land Bank, the Federal Home Loan Bank, the Federal Intermediate Credit Bank, the Central Bank for Cooperatives, the Farm Credit Banks, the Federal Home Loan Mortgage Association, and the Federal National Mortgage Association.

CATEGORIZATION OF DEPOSITS

Custodial credit risk is the risk that in the event of a bank failure, the School District's deposits may not be returned to it. The School District does not have a deposit policy for custodial credit risk. At June 30, 2020, School District had deposits with a carrying amount of \$7,747,314.51, and a bank balance of \$9,722,856.40. The bank balances insured by Federal depository insurance were \$780,804.27 and the bank balances collateralized with securities held by the pledging financial institution or by the pledging financial institution's trust department or agent in the School District's name were \$93,372.86.

At June 30, 2020, \$8,848,679.27 of the School District's bank balance was exposed to custodial credit risk as follows:

Uninsured and Uncollateralized	\$	-
Uninsured with collateral held by the pledging financial institution		-
Uninsured with collateral held by the pledging		
financial institution's trust department or		
agent but not in the School District's name	_	8,848,679.27
	-	
Total	\$	8,848,679.27

Reconciliation of cash and cash equivalents balances to carrying value of deposits:

Cash and cash equivalents

Statement of Net Position \$ 18,361,946.13

Add:

Deposits with original maturity of three months or more reported as investments 3,869,977.86

Less:

Investment pools reported as cash and cash equivalents

Georgia Fund 1 ___14,484,609.48

Total carrying value of deposits - June 30, 2020 \$ 7,747,314.51

CATEGORIZATION OF CASH EQUIVALENTS

The School District reported cash equivalents of \$14,484,609.48 in Georgia Fund 1, a local government investment pool, which is included in the cash balances above. Georgia Fund 1 is not registered with the SEC as an investment company and does not operate in a manner consistent with the SEC's Rule 2a-7 of the Investment Company Act of 1940. The investment is valued at the pool's share price, \$1.00 per share, which approximates fair value. The pool is an AAAf rated investment pool by Standard and Poor's. The weighted average maturity of Georgia Fund 1 may not exceed 60 days. The weighted average maturity for Georgia Fund 1 on June 30, 2020 was 38 days.

Georgia Fund 1, administered by the State of Georgia, Office of the State Treasurer, is not required to be categorized since the School District did not own any specific identifiable securities in the pool. The investment policy of the State of Georgia, Office of the State Treasurer for the Georgia Fund 1, does not provide for investment in derivatives or similar investments. Additional information on the Georgia Fund 1 is disclosed in the State of Georgia Comprehensive Annual Financial Report, which is publicly available at https://www.sao.georgia.gov/comprehensive-annual-financial-reports.

CATEGORIZATION OF INVESTMENTS

At June 30, 2020, the School District had the following investments:

		Investment Maturity
Investment Type	Cost-Based	Less Than 1 Year
Debt Securities		
U. S. Treasuries		
State and Local Governments (SLGS)	\$ 1,677,227.73 \$	1,677,227.73

Interest Rate Risk

Interest rate risk is the risk that changes in interest rates of debt investment will adversely affect the fair value of an investment. The School District does not have a formal policy for managing interest rate risk.

Custodial Credit Risk

Custodial credit risk for investments is the risk that, in the event of the failure of the counterparty to a transaction, the School District will not be able to recover the value of the investment or collateral securities that are in the possession of an outside party. The School District does not have a formal policy for managing custodial credit risk.

At June 30, 2020, \$1,677,227.73 of the School District's applicable investments were held by the investment's counterparty, not in the School District's name.

NOTE 5: RESTRICTED ASSETS

The restricted assets represent the investment balance of \$3,852,481.49 and \$1,677,227.73 for the QZAB Bond Sinking Fund and QSCB Bond Sinking Fund, respectively.

NOTE 6: CAPITAL ASSETS

The following is a summary of changes in the capital assets for governmental during the fiscal year:

		Balances					Balances
	_	July 1, 2019	 Increases		Decreases		June 30, 2020
Governmental Activities							
Capital Assets, Not Being Depreciated:							
Land	\$	2,662,382.00	\$ -	\$	_	\$	2,662,382.00
Construction in Progress	_	362,219.33	 7,042,944.67		-		7,405,164.00
Total Capital Assets Not Being Depreciated		3,024,601.33	7,042,944.67		-		10,067,546.00
3 - F	-		 ,			-	
Capital Assets Being Depreciated							
Buildings and Improvements		99,881,351.00	18,500.00		-		99,899,851.00
Equipment		6,704,396.00	574,061.00		10,125.00		7,268,332.00
Land Improvements		3,216,144.00	-		-		3,216,144.00
Less Accumulated Depreciation for:							
Buildings and Improvements		25,324,418.00	1,268,806.00		-		26,593,224.00
Equipment		5,094,221.00	272,012.00		10,125.00		5,356,108.00
Land Improvements	_	3,116,328.00	 32,190.00		-	-	3,148,518.00
Total Capital Assets, Being Depreciated, Net	-	76,266,924.00	 (980,447.00)	-	-		75,286,477.00
Governmental Activities Capital Assets - Net	\$_	79,291,525.33	\$ 6,062,497.67	\$	-	\$	85,354,023.00

Current year depreciation expense by function is as follows:

Instruction		\$	1,372,245.00
Support Services			
General Administration	\$ 7,145.00		
Business Administration	1,379.00		
Maintenance and Operation of Plant	11,871.00		
Student Transportation Services	158,463.00		178,858.00
Food Services		_	21,905.00
		\$	1,573,008.00

NOTE 7: INTERFUND TRANSFERS

Interfund transfers for the year ended June 30, 2020, consisted of the following:

		Transfers From				
Transferrate	_	General		Debt Service		
Transfers to	_	Fund	•	Fund		
Capital Projects Fund	\$_	11,793.83	\$	6,352,055.75		

- 1) The transfer of \$11,793.83 from the general fund to the capital projects fund was to provide supplemental funding for the purchase of school buses.
- 2) The transfer of \$6,352,055.75 from the debt service to the capital projects fund was made to move sales tax revenues to provide funding various SPLOST projects.

NOTE 8: LONG-TERM LIABILITIES

The changes in long-term liabilities during the fiscal year for governmental activities were as follows:

	_			G	overnmental	Acti	vities	
	_	Balance July 1, 2019	Additions	_	Deductions		Balance June 30, 2020	 Due Within One Year
Qualified Zone Academy Bonds Qualified School Construction Bonds	\$	4,000,000.00 1,690,000.00	\$ -	\$	-	\$	4,000,000.00 1,690,000.00	\$ 1,690,000.00
	\$_	5,690,000.00	\$ -	\$	-	\$	5,690,000.00	\$ 1,690,000.00

The School District's outstanding Qualified Zone Academy Bonds of \$4,000,000.00 and Qualified School Construction Bonds of \$1,690,000.00 contain provisions that in an event of default, outstanding amounts may become immediately due if the School District is unable to make payment.

GENERAL OBLIGATION DEBT OUTSTANDING

In fiscal year 2017, the voters of Stephens County, in conjunction with a local referendum to impose a 1% Special Purpose Local Option Sales Tax within the School District, authorized the School District to issue general obligation bonds in the amount of \$13,500,000.00 for various capital outlay projects and debt retirement. None of these bonds have been issued to date.

At June 30, 2020, the School District has no debt outstanding associated with general obligation bonds and no immediate plans to issue these bonds in the future.

QUALIFIED ZONE ACADEMY BONDS (QZAB)

Section 226 of the Taxpayer Relief Act of 1997 (Public Law 105-34) provides for a source of capital at no or at nominal interest rates for costs incurred by School Districts in connection with the establishment of special academic programs, in partnership with the business community. The School District, in agreement with Stephens County Building Authority has entered into such an arrangement.

This agreement establishes a method of repayment for qualified interest-free debt instrument. The amount on deposit at June 30, 2020 was \$3,852,481.49.

Debt currently outstanding under Qualified Zone Academy Bonds is as follows:

	Interest		Maturity		Amount
Description	Rate	Issue Date	Date	Amount Issued	Outstanding
	_				 _
Series 2005 QZAB	0.00%	8/11/2005	8/11/2021	\$ 4,000,000.00	\$ 4,000,000.00

The following schedule reports the required annual Qualified Zone Academy Bond payments:

Fiscal Year Ended June 30:	Principal		
		_	
2022	\$	4,000,000.00	

QUALIFIED SCHOOL CONSTRUCTION BONDS (QSCB)

Section 1521 of the American Recovery and Reinvestment Act (ARRA) of 2009 provides for a source of capital at no or at nominal interest rates for costs incurred by School Districts in connection with the construction, rehabilitation or repair of a public-school facility or for the acquisition of land where a school will be built. Investors receive Federal income tax credits at prescribed tax credit rates in lieu of interest, which essentially allows School Districts to borrow without incurring interest costs.

When the stated interest rate on the QSCB results in interest payments that exceed the supplemental interest, payments discussed in the preceding paragraph, the School District may apply for a direct cash subsidy payment from the U.S. Treasury which is intended to reduce the stated interest rate to a nominal percentage. To qualify for this subsidy the School District is required to periodically file appropriate documents with the Internal Revenue Service. These subsidy payments do not include the amount of any supplemental interest paid on a QSCB. The interest subsidy received by the School District in fiscal year 2020 was \$79,228.98, which funded all but \$5,102.02 of interest expense due on the OSCB.

Debt currently outstanding under Qualified School Construction Bonds is as follows:

					Amount
Description	Interest Rate	Issue Date	Maturity Date	Amount Issued	Outstanding
Series 2010 QSCB	4.99%	12/15/2010	10/1/2020 \$	1,690,000.00 \$	1,690,000.00

The following is a schedule reports the required Qualified School Construction Bond payments:

Fiscal Year Ended June 3	30:	Principal		Interest
			_	
2021	\$	1,690,000.00	\$	42,165.50

NOTE 9: RISK MANAGEMENT

INSURANCE

The School District is exposed to various risks of loss related to torts; theft of, damage to and destruction of assets; errors or omissions; job related illness or injuries to employees; and natural disasters. Except as described below, the School District carries commercial insurance for these risks. Settled claims resulting from these insured risks have not exceeded commercial insurance coverage in any of the past three fiscal years.

The School District has elected to self-insure for losses related to natural disasters. The School District has not experienced any losses related to this risk in the past three years.

WORKERS' COMPENSATION

Georgia Education Workers' Compensation Trust

The School District participates in the Georgia Education Workers' Compensation Trust (the Trust), a public entity risk pool organized on December 1, 1991, to develop, implement and administer a program of workers' compensation self-insurance for its member organizations. The School District pays an annual premium to the Trust for its general workers' compensation insurance coverage. Specific excess of loss insurance coverage is provided through an agreement by the Trust with the Safety National Casualty Company to provide coverage for potential losses sustained by the Trust in excess of \$1.0 million loss per occurrence, up to the statutory limit. Employers' Liability insurance coverage is also provided with limits of \$2.0 million. The Trust covers the first \$1.0 million of each Employers Liability claim with Safety National providing additional Employers Liability limits up to a \$2.0 million per occurrence maximum. Safety National Casualty Company also provides \$2.0 million in aggregate coverage to the Trust, attaching at 107% of the loss fund and based on the Fund's annual normal premium.

UNEMPLOYMENT COMPENSATION

The School District is self-insured with regard to unemployment compensation claims. The School District accounts for claims within the general fund with expenses/expenditures and liability being reported when it is probable that a loss has occurred, and the amount of that loss can be reasonably estimated. The School District has had no unemployment compensation claims during the last two fiscal years.

SURETY BOND

The School District purchased a surety bond to provide additional insurance coverage as follows:

Position Covered	Amount		
Superintendent	\$	100,000.00	

NOTE 10: FUND BALANCE CLASSIFICATION DETAILS

The School District's financial statements include the following amounts presented in the aggregate at June 30, 2020:

Nonspendable			
Inventories	\$ 30,733.16		
Prepaid Assets	205,864.00	\$	236,597.16
Restricted		=	
Continuation of Federal Programs	\$ 1,130,544.20		
Continuation of State Programs	22,821.81		
Capital Projects	425,362.68		
Debt Service	7,643,538.59		9,222,267.28
Committed		-	
School Activity Accounts			570,136.97
Unassigned			13,090,103.17
Fund Balance, June 30, 2020		\$_	23,119,104.58

When multiple categories of fund balance are available for expenditure, the School District will start with the most restricted category and spend those funds first before moving down to the next category with available funds.

NOTE 11: SIGNIFICANT CONTINGENT LIABILITIES

FEDERAL GRANTS

Amounts received or receivable principally from the Federal government are subject to audit and review by grantor agencies. This could result in requests for reimbursement to the grantor agency for any costs which are disallowed under grant terms. Any disallowances resulting from the grantor audit may become a liability of the School District. However, the School District believes that such disallowances, if any, will be immaterial to its overall financial position.

LITIGATION

The School District is a defendant in various legal proceedings pertaining to matters incidental to the performance of routine School District operations. The ultimate disposition of these proceedings is not presently determinable but is not believed to have a material adverse effect on the financial condition of the School District.

NOTE 12: OTHER POST-EMPLOYMENT BENEFITS (OPEB)

GEORGIA SCHOOL PERSONNEL POST-EMPLOYMENT HEALTH BENEFIT FUND

Plan Description: Certified teachers and non-certified public school employees of the School District as defined in §20-2-875 of the Official Code of Georgia Annotated (O.C.G.A.) are provided OPEB through the School OPEB Fund - a cost-sharing multiple-employer defined benefit postemployment healthcare plan, reported as an employee trust fund and administered by a Board of Community Health (Board). Title 20 of the O.C.G.A. assigns the authority to establish and amend the benefit terms of the group health plan to the Board.

Benefits Provided: The School OPEB Fund provides healthcare benefits for retirees and their dependents due under the group health plan for public school teachers, including librarians, other certified employees of public schools, regional educational service agencies and non-certified public school employees. Retiree medical eligibility is attained when an employee retires and is immediately eligible to draw a retirement annuity from Employees' Retirement System (ERS), Georgia Judicial Retirement System (JRS), Legislative Retirement System (LRS), Teachers Retirement System (TRS) or Public School Employees Retirement System (PSERS). If elected, dependent coverage starts on the same day as retiree coverage. Medicare-eligible retirees are offered Standard and Premium Medicare Advantage plan options. Non-Medicare eligible retiree plan options include Health Reimbursement Arrangement (HRA), Health Maintenance Organization (HMO) and a High Deductible Health Plan (HDHP). The School OPEB Fund also pays for administrative expenses of the fund. By law, no other use of the assets of the School OPEB Fund is permitted.

Contributions: As established by the Board, the School OPEB Fund is substantially funded on a payas-you-go basis; that is, annual cost of providing benefits will be financed in the same year as claims occur. Contributions to the School OPEB Fund from the School District were \$804,912.00 for the year ended June 30, 2020. Active employees are not required to contribute to the School OPEB Fund.

OPEB Liabilities, OPEB Expense, and Deferred Outflows of Resources and Deferred Inflows of Resources Related to OPEB

At June 30, 2020, the School District reported a liability of \$30,495,545.00 for its proportionate share of the net OPEB liability. The net OPEB liability was measured as of June 30, 2019. The total OPEB liability used to calculate the net OPEB liability was based on an actuarial valuation as of June 30, 2018. An expected total OPEB liability as of June 30, 2019 was determined using standard roll-forward techniques. The School District's proportion of the net OPEB liability was actuarially determined based on employer contributions during the fiscal year ended June 30, 2019. At June 30, 2019, the School District's proportion was 0.248494%, which was an increase of 0.000851% from its proportion measured as of June 30, 2018.

For the year ended June 30, 2020, the School District recognized OPEB expense of \$924,120.00. At June 30, 2020, the School District reported deferred outflows of resources and deferred inflows of resources related to OPEB from the following sources:

		OPEB				
	_	Deferred	Deferred			
		Outflows of		Inflows of		
		Resources	_	Resources		
Differences between expected and actual experience	\$	-	\$	3,317,598.00		
Changes of assumptions		1,059,051.00		4,298,909.00		
Net difference between projected and actual earnings on OPEB plan investments		66,410.00		-		
Changes in proportion and differences between School District contributions and proportionate share of contributions		859,655.00		-		
School District contributions subsequent to the measurement date	-	804,912.00	. <u>-</u>	<u>-</u>		
Total	\$	2,790,028.00	\$	7,616,507.00		

School District contributions subsequent to the measurement date are reported as deferred outflows of resources and will be recognized as a reduction of the net OPEB liability in the year ended June 30, 2021. Other amounts reported as deferred outflows of resources and deferred inflows of resources related to OPEB will be recognized in OPEB expense as follows:

Year Ended June 30:		OPEB			
2021	\$	(1,257,990.00)			
2022	\$	(1,257,990.00)			
2023	\$	(1,260,542.00)			
2024	\$	(1,104,891.00)			
2025	\$	(613,214.00)			
Therafter	\$	(136,764.00)			

Actuarial assumptions: The total OPEB liability as of June 30, 2019 was determined by an actuarial valuation as of June 30, 2018 using the following actuarial assumptions and other inputs, applied to all periods included in the measurement and rolled forward to the measurement date of June 30, 2019:

OPEB:

Inflation	2.50%
Salary increases	3.00% - 8.75%, including inflation
Long-term expected rate of return	7.30%, compounded annually, net of
Healthcare cost trend rate	investment expense, and including inflation
Pre-Medicare Eligible	7.250%
Medicare Eligible	5.375%
Ultimate trend rate	
Pre-Medicare Eligible	4.75%
Medicare Eligible	4.75%
Year of Ultimate trend rate	
Pre-Medicare Eligible	2028
Medicare Eligible	2022

Mortality rates were based on the RP-2000 Combined Mortality Table for Males or Females, as appropriate, with adjustments for mortality improvements based on Scale BB as follows:

- For TRS members: The RP-2000 White Collar Mortality Table projected to 2025 with projection scale BB (set forward 1 year for males) is used for death after service retirement and beneficiaries. The RP-2000 Disabled Mortality Table projected to 2025 with projection scale BB (set forward two years for males and four years for females) is used for death after disability retirement.
- For PSERS members: The RP-2000 Blue-Collar Mortality Table projected to 2025 with projection scale BB (set forward 3 years for males and 2 years for females) is used for the period after service retirement and for beneficiaries of deceased members. The RP-2000 Disabled Mortality Table projected to 2025 with projection scale BB (set forward 5 years for both males and females) is used for the period after disability retirement.

The actuarial assumptions used in the June 30, 2018 valuation were based on the results of an actuarial experience study for the pension systems, which covered the five-year period ending June 30, 2014, and adopted by the pension Board on December 17, 2015. The next experience study for TRS will be for the period ending June 30, 2018.

The remaining actuarial assumptions (e.g., initial per capita costs, health care cost trends, rate of plan participation, rates of plan election, etc.) used in the June 30, 2018 valuation were based on a review of recent plan experience done concurrently with the June 30, 2018 valuation.

Projection of benefits for financial reporting purposes are based on the substantive plan (the plan as understood by the employer and plan members) and include the types of benefits provided at the time of each valuation and the historical pattern of sharing of benefit costs between the employer and plan members to that point. The actuarial methods and assumptions used include techniques that are designed to reduce the effects of short-term volatility in actuarial accrued liabilities and the actuarial value of assets, consistent with the long-term perspective of the calculation.

The long-term expected rate of return on OPEB plan investments was determined using a log-normal distribution analysis in which best-estimate ranges of expected future real rates of return (expected nominal returns, net of investment expense and the assumed rate of inflation) are developed for each major asset class. These ranges are combined to produce the long-term expected rate of return by weighting the expected future real rates of return by the target asset allocation percentage and by adding expected inflation. During fiscal year 2018, the School OPEB fund updated their investment strategy to a more long-term approach. The target allocation and best estimates of arithmetic real rates of return for each major asset class are summarized in the following table:

Asset class	Target allocation	Long-Term Expected Real Rate of Return*
Fixed income	30.00%	(0.10)%
Domestic Stocks Large Cap	46.20%	8.90%
Domestic Stocks Small Cap	1.30%	13.20%
Int'l Stocks - Developed Mkt	12.40%	8.90%
Int'l Stocks - Emerging Mkt	5.10%	10.90%
Alternatives	5.00%	12.00%
Total	100.00%	

^{*}Net of Inflation

Discount Rate: The discount rate has changed since the prior measurement date from 3.87% to 3.58%. In order to measure the total OPEB liability for the School OPEB Fund, a single equivalent interest rate of 3.58% was used as the discount rate. This is comprised mainly of the yield or index rate for 20-year tax-exempt general obligation municipal bonds with an average rating of AA or higher (3.50% per the Bond Buyers Index). The projection of cash flows used to determine the discount rate assumed that contributions from members and from the employer will be made at the current level as averaged over the last five years, adjusted for annual projected changes in headcount. Projected future benefit payments for all current plan members were projected through 2119. Based on these assumptions, the OPEB plan's fiduciary net position was projected to be available to make OPEB payments for inactive employees through year 2026. Therefore, the calculated discount rate of 3.58% was applied to all periods of projected benefit payments to determine the total OPEB liability.

Sensitivity of the School District's proportionate share of the net OPEB liability to changes in the discount rate: The following presents the School District's proportionate share of the net OPEB liability calculated using the discount rate of 3.58%, as well as what the School District's proportionate share of the net OPEB liability would be if it were calculated using a discount rate that is 1-percentage-point lower (2.58%) or 1 percentage-point higher (4.58%) than the current discount rate:

		1% Decrease (2.58%)		Current Discount Rate (3.58%)		1% Increase (4.58%)
School District's proportionate share	-	(2.0070)	-	(0.0070)	-	(1.00%)
of the Net OPEB Liability	\$	35.445.889.00	\$	30,495,545.00	\$	26.468.663.00

Sensitivity of the School District's proportionate share of the net OPEB liability to changes in the healthcare cost trend rates: The following presents the School District's proportionate share of the net OPEB liability, as well as what the School District's proportionate share of the net OPEB liability would be if it were calculated using healthcare cost trend rates that are 1-percentage-point lower or 1-percentage-point higher than the current healthcare cost trend rates:

	Current Healthcare					
		1% Decrease		Cost Trend Rate		1% Increase
School District's proportionate share	_		_		_	
of the Net OPEB Liability	\$	25,689,266.00	\$	30.495.545.00	\$	36.599.884.00

OPEB plan fiduciary net position: Detailed information about the OPEB plan's fiduciary net position is available in the Comprehensive Annual Financial Report which is publicly available at https://sao.georgia.gov/comprehensive-annual-financial-reports.

NOTE 13: RETIREMENT PLANS

The School District participates in various retirement plans administered by the State of Georgia, as further explained below.

TEACHERS RETIREMENT SYSTEM OF GEORGIA (TRS)

Plan Description: All teachers of the School District as defined in O.C.G.A §47-3-60 and certain other support personnel as defined by O.C.G.A. §47-3-63 are provided a pension through the Teachers Retirement System of Georgia (TRS). TRS, a cost-sharing multiple-employer defined benefit pension plan, is administered by the TRS Board of Trustees (TRS Board). Title 47 of the O.C.G.A. assigns the authority to establish and amend the benefit provisions to the State Legislature. The Teachers Retirement System of Georgia issues a publicly available separate financial report that can be obtained at www.trsga.com/publications.

Benefits Provided: TRS provides service retirement, disability retirement, and death benefits. Normal retirement benefits are determined as 2% of the average of the employee's two highest paid consecutive years of service, multiplied by the number of years of creditable service up to 40 years. An employee is eligible for normal service retirement after 30 years of creditable service, regardless of age, or after 10 years of service and attainment of age 60. Ten years of service is required for disability and death benefits eligibility. Disability benefits are based on the employee's creditable service and compensation up to the time of disability. Death benefits equal the amount that would be payable to the employee's beneficiary had the employee retired on the date of death. Death benefits are based on the employee's creditable service and compensation up to the date of death.

Contributions: Per Title 47 of the O.C.G.A., contribution requirements of active employees and participating employers, as actuarially determined, are established and may be amended by the TRS Board. Pursuant to O.C.G.A. §47-3-63, the employer contributions for certain full-time public school support personnel are funded on behalf of the employer by the State of Georgia. Contributions are expected to finance the costs of benefits earned by employees during the year, with an additional amount to finance any unfunded accrued liability. Employees were required to contribute 6.00% of their annual pay during fiscal year 2020. The School District's contractually required contribution rate for the year ended June 30, 2020 was 21.14% of annual School District payroll, of which 20.88% of payroll was required from the School District and 0.26% of payroll was required from the State. For the current fiscal year, employer contributions to the pension plan were \$4,374,093.00 and \$31,829.72 from the School District and the State, respectively.

PUBLIC SCHOOL EMPLOYEES RETIREMENT SYSTEM (PSERS)

Plan Description: PSERS is a cost-sharing multiple-employer defined benefit pension plan established by the Georgia General Assembly in 1969 for the purpose of providing retirement allowances for public school employees who are not eligible for membership in the Teachers Retirement System of Georgia. The ERS Board of Trustees, plus two additional trustees, administers PSERS. Title 47 of the O.C.G.A. assigns the authority to establish and amend the benefit provisions to the State Legislature. PSERS issues a publicly available financial report that can be obtained at www.ers.ga.gov/financials.

Benefits Provided: A member may retire and elect to receive normal monthly retirement benefits after completion of ten years of creditable service and attainment of age 65. A member may choose to receive reduced benefits after age 60 and upon completion of ten years of service.

Upon retirement, the member will receive a monthly benefit of \$15.25, multiplied by the number of years of creditable service. Death and disability benefits are also available through PSERS. Additionally, PSERS may make periodic cost-of-living adjustments to the monthly benefits. Upon termination of employment, member contributions with accumulated interest are refundable upon request by the member. However, if an otherwise vested member terminates and withdraws his/her member contribution, the member forfeits all rights to retirement benefits.

Contributions: The general assembly makes an annual appropriation to cover the employer contribution to PSERS on behalf of local school employees (bus drivers, cafeteria workers, and maintenance staff). The annual employer contribution required by statute is actuarially determined and paid directly to PSERS by the State Treasurer in accordance with O.C.G.A. §47-4-29(a) and 60(b). Contributions are expected to finance the costs of benefits earned by employees during the year, with an additional amount to finance any unfunded accrued liability.

Individuals who became members prior to July 1, 2012 contribute \$4 per month for nine months each fiscal year. Individuals who became members on or after July 1, 2012 contribute \$10 per month for nine months each fiscal year. The State of Georgia, although not the employer of PSERS members, is required by statute to make employer contributions actuarially determined and approved and certified by the PSERS Board of Trustees. The current fiscal year contribution by the State of Georgia was \$94.878.00.

Pension Liabilities, Pension Expense, and Deferred Outflows of Resources and Deferred Inflows of Resources Related to Pensions

At June 30, 2020, the School District reported a liability of \$35,345,930.00 for its proportionate share of the TRS net pension liability.

The TRS net pension liability reflected a reduction for support provided to the School District by the State of Georgia for certain public school support personnel. The amount recognized by the School District as its proportionate share of the net pension liability, the related State of Georgia support, and the total portion of the net pension liability that was associated with the School District were as follows:

School District's proportionate share of the net pension liability	\$ 35,345,930.00
State of Georgia's proportionate share of the net pension liability associated	
with the School District	261,258.00
Total	\$ 35,607,188.00

The net pension liability for TRS was measured as of June 30, 2019. The total pension liability used to calculate the net pension liability was based on an actuarial valuation as of June 30, 2018. An expected total pension liability as of June 30, 2019 was determined using standard roll-forward techniques. The School District's proportion of the net pension liability was based on contributions to TRS during the fiscal year ended June 30, 2019.

At June 30, 2019, the School District's TRS proportion was 0.164379%, which was a decrease of 0.002389% from its proportion measured as of June 30, 2018.

At June 30, 2020, the School District did not have a PSERS liability for a proportionate share of the net pension liability because of a Special Funding Situation with the State of Georgia, which is responsible for the net pension liability of the plan. The amount of the State's proportionate share of the net pension liability associated with the School District is \$544,007.00.

The PSERS net pension liability was measured as of June 30, 2019. The total pension liability used to calculate the net pension liability was based on an actuarial valuation as of June 30, 2018. An expected total pension liability as of June 30, 2019 was determined using standard roll-forward techniques. The State's proportion of the net pension liability associated with the School District was based on actuarially determined contributions paid by the State during the fiscal year ended June 30, 2019.

For the year ended June 30, 2020, the School District recognized pension expense of \$4,399,506.00 for TRS and \$167,765.00 for PSERS and revenue of \$71,778.00 for TRS and \$167,765.00 for PSERS. The revenue is support provided by the State of Georgia. For TRS the State of Georgia support is provided only for certain support personnel.

At June 30, 2020, the School District reported deferred outflows of resources and deferred inflows of resources related to pensions from the following sources:

	TRS			
		Deferred		Deferred
		Outflows of		Inflows of
	_	Resources		Resources
Differences between expected and actual experience	\$	1,992,277.00	\$	10,479.00
Changes of assumptions		3,391,903.00		-
Net difference between projected and actual earnings on pension plan investments		-		841,694.00
Changes in proportion and differences between School District contributions and proportionate share of contributions		663,698.00		1,492,674.00
School District contributions subsequent to the measurement date	_	4,374,093.00		<u>-</u>
Total	\$_	10,421,971.00	\$	2,344,847.00

The School District contributions subsequent to the measurement date for TRS are reported as deferred outflows of resources and will be recognized as a reduction of the net pension liability in the year ended June 30, 2021. Other amounts reported as deferred outflows of resources and deferred inflows of resources related to pensions will be recognized in pension expense as follows:

Year Ended June 30:	TRS		
2021	\$ 1,120	0,820.00	
2022	\$ 352	1,636.00	
2023	\$ 1,143	3,707.00	
2024	\$ 1,086	6,868.00	

Actuarial assumptions: The total pension liability as of June 30, 2019 was determined by an actuarial valuation as of June 30, 2018, using the following actuarial assumptions, applied to all periods included in the measurement:

Teachers Retirement System:

Inflation	2.50%
Salary increases	3.00% – 8.75%, average, including inflation
Investment rate of return	7.25%, net of pension plan investment expense, including inflation
Post-retirement benefit increases	1.50% semi-annually

Post-retirement mortality rates were based on the RP-2000 White Collar Mortality Table with future mortality improvement projected to 2025 with the Society of Actuaries' projection scale BB (set forward one year for males) for service requirements and dependent beneficiaries. The RP-2000 Disabled Mortality table with future mortality improvement projected to 2025 with Society of Actuaries' projection scale BB (set forward two years for males and four years for females) was used for the death after disability retirement. Rates of mortality in active service were based on the RP-2000 Employee Mortality Table projected to 2025 with projection scale BB.

The actuarial assumptions used in the June 30, 2018 valuation were based on the results of an actuarial experience study for the period July 1, 2009 – June 30, 2014, with the exception of the long-term assumed rate of return.

Public School Employees Retirement System:

Inflation	2.75%
Salary increases	N/A
Investment rate of return	7.30%, net of pension plan investment expense, including inflation
Post-retirement benefit increases	1.50% semi-annually

Post-retirement mortality rates were based on the RP-2000 Blue-Collar Mortality Table projected to 2025 with projection scale BB (set forward 3 years for males and 2 years for females) for the period after service retirements and for dependent beneficiaries. The RP-2000 Disabled Mortality projected to 2025 with projection scale BB (set forward 5 years for both males and females) was used for death after disability retirement. There is a margin for future mortality improvement in the tables used by the System. Based on the results of the most recent experience study adopted by the Board on December 17, 2015, the numbers of expected future deaths are 9-11% less than the actual number of deaths that occurred during the study period for healthy retirees and 9-11% less than expected under the selected table for disabled retirees. Rates of mortality in active service were based on the RP-2000 Employee Mortality Table projected to 2025 with projection scale BB.

STEPHENS COUNTY BOARD OF EDUCATION NOTES TO THE BASIC FINANCIAL STATEMENTS JUNE 30, 2020

The actuarial assumptions used in the June 30, 2018 valuation were based on the results of an actuarial experience study for the period July 1, 2009 – June 30, 2014, with the exception of the assumed investment rate of return.

The long-term expected rate of return on TRS and PSERS pension plan investments was determined using a log-normal distribution analysis in which best-estimate ranges of expected future real rates of return (expected returns, net of pension plan investment expense and inflation) are developed for each major asset class. These ranges are combined to produce the long-term expected rate of return by weighting the expected future real rates of return by the target asset allocation percentage and by adding expected inflation. The target allocation and best estimates of arithmetic real rates of return for each major asset class are summarized in the following table:

Asset class	TRS Target allocation	PSERS Target allocation	Long-term expected real rate of return*
Fixed income	30.00%	30.00%	(0.10)%
Domestic large stocks	51.00%	46.20%	8.90%
Domestic small stocks	1.50%	1.30%	13.20%
International developed market stocks	12.40%	12.40%	8.90%
International emerging market stocks	5.10%	5.10%	10.90%
Alternative		5.00%	12.00%
Total	100.00%	100.00%	

^{*} Rates shown are net of assumed rate of inflation.

Discount Rate: The discount rate used to measure the total TRS pension liability was 7.25%. The discount rate used to measure the total PSERS pension liability was 7.30%. The projection of cash flows used to determine the discount rate assumed that plan member contributions will be made at the current contribution rate and that employer and nonemployer contributions will be made at rates equal to the difference between actuarially determined contribution rates and the member rate. Based on those assumptions, the TRS and PSERS pension plan's fiduciary net position was projected to be available to make all projected future benefit payments of current plan members. Therefore, the long-term expected rate of return on pension plan investments was applied to all periods of projected benefit payments to determine the total pension liability.

Sensitivity of the School District's proportionate share of the net pension liability to changes in the discount rate: The following presents the School District's proportionate share of the net pension liability calculated using the discount rate of 7.25%, as well as what the School District's proportionate share of the net pension liability would be if it were calculated using a discount rate that is 1-percentage-point lower (6.25%) or 1-percentage-point higher (8.25%) than the current rate:

Teachers Retirement System:	_	1% Decrease (6.25%)	Current Discount Rate (7.25%)	1% Increase (8.25%)
School District's proportionate share of the				
net pension liability	\$	57,376,789.00 \$	35,345,930.00 \$	17,228,736.00

Pension plan fiduciary net position: Detailed information about the pension plan's fiduciary net position is available in the separately issued TRS and PSERS financial report which is publicly available at www.trsga.com/publications and www.trsga.com/publications an

STEPHENS COUNTY BOARD OF EDUCATION NOTES TO THE BASIC FINANCIAL STATEMENTS JUNE 30, 2020

DEFINED CONTRIBUTION PLAN

In September 1998, the School District began an employer paid 403(b) annuity plan for the group of employees covered under the Public School Employees' Retirement System (PSERS). Recognizing that PSERS was a limited defined contribution and defined benefit plan which did not provide for an adequate retirement for this group of employees, it was the Board's desire to supplement the retirement of this group.

The Board selected Lincoln Financial Group as the provider of this plan. For each employee covered under PSERS, the Board began contributing to the plan an amount equal to the amount contributed by the employee (a match), not to exceed \$25.00 per employee, per month.

The employee becomes vested in the plan with five years of experience. Employees who had already achieved five years of experience at the time the plan was implemented were vested upon enrollment.

Funds accumulated in the employer paid accounts are only available to the employee upon termination of employment and five years of service to Stephens County Board of Education. If an employee terminates employment prior to achieving five years of service, they receive 20% of the employer contributions for each year of completed service (20% for year 1, 40% for year 2, 60% for year 3 and 80% for year 4). The remaining funds paid on behalf of the non-vested employee are credited back to the Board.

Employer contributions for the current fiscal year and the preceding two fiscal years are as follows:

	Percentage	Required	
Fiscal Year	Contributed	Contribution	
2020	100%	\$ 14,750.00	
2019	100%	\$ 15,650.00	
2018	100%	\$ 17.725.00	

STEPHENS COUNTY BOARD OF EDUCATION NOTES TO THE BASIC FINANCIAL STATEMENTS JUNE 30, 2020

NOTE 14: RESTATEMENT OF PRIOR YEAR NET POSITION AND FUND BALANCE

For fiscal year 2020, the School District made prior period adjustments due to the adoption of GASB Statement No. 84, as described in "New Accounting Pronouncements," which requires the restatement of the June 30, 2019 net position in governmental activities and fund balance in the general fund and fiduciary funds. These changes are in accordance with generally accepted accounting principles.

Net Position, July 1, 2019 as previously reported	\$	34,009,305.96
Prior Period Adjustment - Implementation of GASB No. 84: School Activity Account Reclassification	_	123,383.10
Net Position, July 1, 2019, as restated	\$_	34,132,689.06
Fund Balance (General Fund), July 1, 2019, as previously reported	\$	12,962,070.75
Prior Period Adjustment - Implementation of GASB No. 84: School Activity Account Reclassification	_	123,383.10
Fund Balance (General Fund), July 1, 2019, as restated	\$_	13,085,453.85
Net Position (Fiduciary Funds), July 1, 2019 as previously reported	\$	123,383.10
Prior Period Adjustment - Implementation of GASB No. 84: Restatement for Custodial Funds Beginning Net Position	-	(123,383.10)
Net Position (Fiduciary Funds), July 1, 2019, as restated	\$	


NOTE 15: TAX ABATEMENTS

Stephens County Development Authority enters into property tax abatement agreements with local businesses for the purpose of attracting or retaining businesses within their jurisdictions. The abatements may be granted to any business located within or promising to relocate to Stephens County.

For the fiscal year ended June 30, 2020, Stephens County abated property taxes due to the School District that were levied on the 2019 digest totaling \$339,344.89. Included in that amount abated, the following are individual tax abatement agreements that each exceeded 10 percent of the total amount abated:

- A 100 percent property tax abatement was granted to NIFCO KTW in the amount of \$235,056.58.
- Two separate tax abatement agreements were granted to ASI GemPlastics:
 - A series 2015 agreement which called for a 60 percent property tax abatement of its real and personal property was granted in the amount of \$61,306.85.
 - A series 2017 agreement which called for a 100 percent property tax abatement in its real property was granted in the amount of \$42,981.46.

These abatements resulted in a loss of revenue to the School District that would not have been sustained had the abatements not been granted.



STEPHENS COUNTY BOARD OF EDUCATION REQUIRED SUPPLEMENTARY INFORMATION SCHEDULE OF PROPORTIONATE SHARE OF THE NET PENSION LIABILITY TEACHERS RETIREMENT SYSTEM OF GEORGIA FOR THE YEAR ENDED JUNE 30

Year Ended	School District's proportion of the net pension liability	pro	School District's portionate share of net pension liability	prop the n ass	State of Georgia's proportionate share of the net pension liability associated with the School District Total			School District's covered payroll	School District's proportionate share of the net pension liability as a percentage of its covered payroll	Plan fiduciary net position as a percentage of the total pension liability
2020	0.164379%	\$	35,345,930.00	\$	261,258.00	\$	35,607,188.00	\$ 20,214,889.57	174.85%	78.56%
2019	0.166768%	\$	30,955,713.00	\$	237,967.00	\$	31,193,680.00	\$ 20,016,659.00	154.65%	80.27%
2018	0.164187%	\$	30,514,660.00	\$	324,128.00	\$	30,838,788.00	\$ 19,035,808.18	160.30%	79.33%
2017	0.158758%	\$	32,753,546.00	\$	6,808.00	\$	32,760,354.00	\$ 17,482,782.06	187.35%	76.06%
2016	0.183530%	\$	27,940,620.00	\$	59,374.00	\$	27,999,994.00	\$ 19,473,741.81	143.48%	81.44%
2015	0.214807%	\$	27,138,031.00	\$	54,325.00	\$	27,192,356.00	\$ 21,965,659.42	123.55%	84.03%

STEPHENS COUNTY BOARD OF EDUCATION REQUIRED SUPPLEMENTARY INFORMATION SCHEDULE OF CONTRIBUTIONS TEACHERS RETIREMENT SYSTEM OF GEORGIA FOR THE YEAR ENDED JUNE 30

				,	-		Contribution as a percentage of covered payroll
\$ 4,374,093.00	\$	4,374,093.00	\$	-	\$	20,950,991.87	20.88%
\$ 4,193,919.00	\$	4,193,919.00	\$	-	\$	20,214,889.57	20.75%
\$ 3,339,853.00	\$	3,339,853.00	\$	-	\$	20,016,659.00	16.69%
\$ 2,692,891.00	\$	2,692,891.00	\$	-	\$	19,035,808.18	14.15%
\$ 2,494,793.00	\$	2,494,793.00	\$	-	\$	17,482,782.06	14.27%
\$ 2,555,820.53	\$	2,555,820.53	\$	-	\$	19,473,741.81	13.12%
\$ 2,697,309.84	\$	2,697,309.84	\$	-	\$	21,965,659.42	12.28%
\$ 2,554,049.81	\$	2,554,049.81	\$	-	\$	22,384,310.34	11.41%
\$ 2,447,326.58	\$	2,447,326.58	\$	-	\$	23,806,678.79	10.28%
\$ 2,462,743.41	\$	2,462,743.41	\$	-	\$	23,956,647.96	10.28%
\$ \$ \$ \$ \$ \$ \$ \$	\$ 4,193,919.00 \$ 3,339,853.00 \$ 2,692,891.00 \$ 2,494,793.00 \$ 2,555,820.53 \$ 2,697,309.84 \$ 2,554,049.81 \$ 2,447,326.58	Contractually required contribution(1) \$ 4,374,093.00 \$ 4,193,919.00 \$ 3,339,853.00 \$ 2,692,891.00 \$ 2,494,793.00 \$ 2,555,820.53 \$ 2,697,309.84 \$ 2,554,049.81 \$ 2,447,326.58 \$	contribution(1) contribution \$ 4,374,093.00 \$ 4,374,093.00 \$ 4,193,919.00 \$ 4,193,919.00 \$ 3,339,853.00 \$ 3,339,853.00 \$ 2,692,891.00 \$ 2,692,891.00 \$ 2,494,793.00 \$ 2,494,793.00 \$ 2,555,820.53 \$ 2,555,820.53 \$ 2,697,309.84 \$ 2,697,309.84 \$ 2,554,049.81 \$ 2,554,049.81 \$ 2,447,326.58 \$ 2,447,326.58	Contractually required contribution(1) the contractually required contribution Contribution \$ 4,374,093.00 \$ 4,374,093.00 \$ 4,193,919.00 \$ 4,193,919.00 \$ 4,193,919.00 \$ 3,339,853.00 \$ 2,692,891.00 \$ 2,692,891.00 \$ 2,692,891.00 \$ 2,494,793.00 \$ 2,494,793.00 \$ 2,555,820.53 \$ 2,697,309.84 \$ 2,697,309.84 \$ 2,554,049.81 \$ 2,447,326.58 \$ 2,447,326.58 \$ 2,447,326.58	Contractually required contribution(1) the contractually required contribution Contribution deficiency (excess) \$ 4,374,093.00 \$ 4,374,093.00 \$ - \$ 4,193,919.00 \$ 4,193,919.00 \$ - \$ 3,339,853.00 \$ 3,339,853.00 \$ - \$ 2,692,891.00 \$ 2,692,891.00 \$ - \$ 2,494,793.00 \$ 2,494,793.00 \$ - \$ 2,555,820.53 \$ 2,555,820.53 \$ - \$ 2,697,309.84 \$ 2,697,309.84 \$ - \$ 2,554,049.81 \$ 2,554,049.81 \$ - \$ 2,447,326.58 \$ 2,447,326.58 \$ -	Contractually required contribution(1) the contractually required contribution Contribution deficiency (excess) \$ 4,374,093.00 \$ 4,374,093.00 \$ - \$ 4,193,919.00 \$ 4,193,919.00 \$ - \$ 3,339,853.00 \$ 3,339,853.00 \$ - \$ 2,692,891.00 \$ 2,692,891.00 \$ - \$ 2,494,793.00 \$ 2,494,793.00 \$ - \$ 2,555,820.53 \$ 2,555,820.53 \$ - \$ 2,697,309.84 \$ 2,697,309.84 \$ - \$ 2,554,049.81 \$ 2,554,049.81 \$ - \$ 2,447,326.58 \$ 2,447,326.58 \$ -	Contractually required contribution(1) the contractually required contribution Contribution deficiency (excess) School District's covered payroll \$ 4,374,093.00 \$ 4,374,093.00 \$ - \$ 20,950,991.87 \$ 4,193,919.00 \$ 4,193,919.00 \$ - \$ 20,214,889.57 \$ 3,339,853.00 \$ 3,339,853.00 \$ - \$ 20,016,659.00 \$ 2,692,891.00 \$ 2,692,891.00 \$ - \$ 19,035,808.18 \$ 2,494,793.00 \$ 2,494,793.00 \$ - \$ 17,482,782.06 \$ 2,555,820.53 \$ 2,555,820.53 \$ - \$ 19,473,741.81 \$ 2,697,309.84 \$ 2,697,309.84 \$ - \$ 21,965,659.42 \$ 2,554,049.81 \$ 2,554,049.81 \$ - \$ 22,384,310.34 \$ 2,447,326.58 \$ 2,447,326.58 \$ - \$ 23,806,678.79

⁽¹⁾ For year ended 2015 and earlier, the contractually required contribution amount includes amounts paid by the State of Georgia on behalf of Stephens County Board of Education.

STEPHENS COUNTY BOARD OF EDUCATION REQUIRED SUPPLEMENTARY INFORMATION SCHEDULE OF PROPORTIONATE SHARE OF THE NET PENSION LIABILITY PUBLIC SCHOOL EMPLOYEES RETIREMENT SYSTEM OF GEORGIA FOR THE YEAR ENDED JUNE 30

Year Ended	School District's proportion of the net pension liability	School District's proportionate share of the net pension liability		prope the ne	tate of Georgia's contionate share of net pension liability sociated with the School District		proportion the net per School District's as a perce		School District's proportionate share of the net pension liability as a percentage of its covered payroll	Plan fiduciary net position as a percentage of the total pension liability	
2020	0.00%	\$	-	\$	544,007.00	\$	544,007.00	\$	1,266,674.55	N/A	85.02%
2019	0.00%	\$	-	\$	506,366.00	\$	506,366.00	\$	1,316,740.93	N/A	85.26%
2018	0.00%	\$	-	\$	469,694.00	\$	469,694.00	\$	1,359,359.57	N/A	85.69%
2017	0.00%	\$	-	\$	627,200.00	\$	627,200.00	\$	1,270,550.42	N/A	81.00%
2016	0.00%	\$	-	\$	471,603.00	\$	471,603.00	\$	1,614,028.82	N/A	87.00%
2015	0.00%	\$	_	\$	482 248 00	\$	482 248 00	\$	1 895 864 28	N/A	88 29%

STEPHENS COUNTY BOARD OF EDUCATION REQUIRED SUPPLEMENTARY INFORMATION SCHEDULE OF PROPORTIONATE SHARE OF THE NET OPEB LIABILITY SCHOOL OPEB FUND FOR THE YEAR ENDED JUNE 30

Year Ended	School District's proportion of the net OPEB liability	School District's proportionate share of the net OPEB liability	State of Georgia's proportionate share of the net OPEB liability associated with the School District		Total		covered-e		School District's overed-employee payroll	School District's proportionate share of the net OPEB liability as a percentage of its covered- employee payroll	Plan fiduciary net position as a percentage of the total OPEB liability
2020	0.248494%	\$ 30,495,545.00	\$ -	\$	30,495,545.00	\$	19,622,870.89	155.41%	4.63%		
2019	0.247643%	\$ 31,474,665.00	\$ -	\$	31,474,665.00	\$	19,180,942.50	164.09%	2.93%		
2018	0.244031%	\$ 34,286,257.00	\$ -	\$	34,286,257.00	\$	18,362,028.18	186.72%	1.61%		

STEPHENS COUNTY BOARD OF EDUCATION REQUIRED SUPPLEMENTARY INFORMATION SCHEDULE OF CONTRIBUTIONS SCHOOL OPEB FUND FOR THE YEAR ENDED JUNE 30

Year Ended	Contractually required th		 Contributions in relation to the contractually required contribution		Contribution deficiency (excess)		ol District's covered- employee payroll	Contribution as a percentage of covered- employee payroll	
2020	\$	804,912.00	\$ 804,912.00	\$	-	\$	20,076,560.53	4.01%	
2019	\$	1,338,316.00	\$ 1,338,316.00	\$	-	\$	19,622,870.89	6.82%	
2018	\$	1,283,508.00	\$ 1,283,508.00	\$	-	\$	19,180,942.50	6.69%	
2017	\$	1,272,395.00	\$ 1,272,395.00	\$	-	\$	18,362,028.18	6.93%	

STEPHENS COUNTY BOARD OF EDUCATION NOTES TO THE REQUIRED SUPPLEMENTARY INFORMATION FOR THE YEAR ENDED JUNE 30, 2020

Teachers Retirement System

Changes of assumptions: In 2010 and later, the expectation of retired life mortality was changed to the RP 2000 Mortality Tables rather than the 1994 Group Annuity Mortality Table, which was used prior to 2010. In 2010, rates of withdrawal, retirement, disability and mortality were adjusted to more closely reflect actual experience. In 2010, assumed rates of salary increase were adjusted to more closely reflect actual and anticipated experience.

On November 18, 2015, the Board adopted recommended changes to the economic and demographic assumptions utilized by the System. Primary among the changes were the updates to rates of mortality, retirement, disability, withdrawal and salary increases. The expectation of retired life mortality was changed to RP 2000 White Collar Mortality Table with future mortality improvement projected to 2025 with the Society of Actuaries' projection scale BB (set forward one year for males).

On May 15, 2019, the Board adopted recommended changes from the smoothed valuation interest rate methodology that has been in effect since June 30, 2009, to a constant interest rate method. In conjunction with the methodology, the long-term assumed rate of return in assets (discount rate) has been changed from 7.50% to 7.25%, and the assumed annual rate of inflation has been reduced from 2.75% to 2.50%.

Public School Employees Retirement System

Changes of assumptions: In 2010 and later, the expectation of retired life mortality was changed to the RP 2000 Mortality Tables rather than the 1994 Group Annuity Mortality Table, which was used prior to 2010. In 2010, rates of withdrawal, retirement, disability and mortality were adjusted to more closely reflect actual experience.

On December 17, 2015, the Board adopted recommended changes to the economic and demographic assumptions utilized by the System. Primary among the changes were the updates to rates of mortality, retirement and withdrawal. The expectation of retired life mortality was changed to the RP 2000 Blue Collar Mortality Table projected to 2025 with projection scale BB (set forward 3 years for males and 2 years for females).

On March 15, 2018, the Board adopted a new funding policy. Because of this new funding policy, the assumed investment rate of return was reduced from 7.50% to 7.40% for June 30, 2017 actuarial valuation. In addition, based on the Board's new funding policy, the assumed investment rate of return was further reduced by 0.10% from 7.40% to 7.30% as of the June 30, 2018 measurement date.

School OPEB Fund

Changes of benefit terms: There have been no changes in benefit terms.

Changes in assumptions: The June 30, 2017 actuarial valuation was revised, for various factors, including the methodology used to determine how employees and retirees were assigned to each of the OPEB Funds and anticipated participation percentages. Current and former employees of State organizations (including technical colleges, community service boards and public health departments) are now assigned to State OPEB fund based on their last employer payroll location; irrespective of retirement affiliation.

The discount rate was updated from 3.07% as of June 30, 2016 to 3.58% as of June 30, 2017 to 3.87% as of June 30, 2018, and back to 3.58% as of June 30, 2019.

STEPHENS COUNTY BOARD OF EDUCATION GENERAL FUND

SCHEDULE OF REVENUES, EXPENDITURES AND CHANGES IN FUND BALANCES BUDGET AND ACTUAL YEAR ENDED JUNE 30, 2020

	NONAPPROPRI			D BUDGETS		ACTUAL		VARIANCE
		ORIGINAL (1)		FINAL (1)		AMOUNTS		OVER/UNDER
REVENUES								
Property Taxes	\$	10,293,324.00	\$	10,293,324.00	\$	11,073,392.94	\$	780,068.94
Sales Taxes		85,000.00		85,000.00		113,309.00		28,309.00
State Funds		27,135,158.50		27,599,255.73		26,975,415.93		(623,839.80)
Federal Funds		4,581,780.00		5,155,221.00		4,356,224.92		(798,996.08)
Charges for Services		238,923.00		238,923.00		405,500.85		166,577.85
Investment Earnings		17,000.00		17,000.00		156,470.57		139,470.57
Miscellaneous		126,394.30	_	223,335.03	_	1,375,582.79	_	1,152,247.76
Total Revenues	_	42,477,579.80	_	43,612,058.76	_	44,455,897.00	_	843,838.24
EXPENDITURES								
Current								
Instruction		27,186,163.93		27,915,007.03		27,136,253.51		778,753.52
Support Services								
Pupil Services		1,746,747.30		2,101,922.03		2,045,960.72		55,961.31
Improvement of Instructional Services		838,073.00		942,289.74		817,781.90		124,507.84
Educational Media Services		423,960.57		438,710.70		473,552.87		(34,842.17)
General Administration		883,090.00		826,687.00		763,920.52		62,766.48
School Administration		2,469,667.00		2,346,386.26		2,455,441.68		(109,055.42)
Business Administration		562,121.00		574,121.00		616,238.98		(42,117.98)
Maintenance and Operation of Plant		2,612,704.00		3,009,045.00		3,023,054.68		(14,009.68)
Student Transportation Services		2,029,797.00		2,154,389.00		1,906,582.45		247,806.55
Central Support Services		8,640.00		8,640.00		193,620.43		(184,980.43)
Other Support Services		424,593.00		477,793.00		471,848.95		5,944.05
Enterprise Operations		24,600.00		24,600.00		412,826.26		(388,226.26)
Food Services Operation	_	2,484,782.90	_	2,484,782.90	_	2,162,270.76	_	322,512.14
Total Expenditures	_	41,694,939.70	_	43,304,373.66	_	42,479,353.71	_	825,019.95
Excess of Revenues over (under) Expenditures	_	782,640.10	_	307,685.10	_	1,976,543.29		1,668,858.19
OTHER FINANCING SOURCES (USES)								
Other Sources		4,576,180.12		396,557.00		-		(396,557.00)
Other Uses	_	(4,576,180.12)	_	(396,557.00)	_	(11,793.83)	_	384,763.17
Total Other Financing Sources (Uses)	_	-	_	-	_	(11,793.83)	_	(11,793.83)
Net Change in Fund Balances		782,640.10		307,685.10		1,964,749.46		1,657,064.36
Fund Balances - Beginning - Restated		13,072,918.50		13,196,301.60		13,085,453.85		(110,847.75)
Adjustments	_	29,522.85	_	29,103.68	_	<u>-</u>		(29,103.68)
Fund Balances - Ending	\$	13,885,081.45	\$	13,533,090.38	\$	15,050,203.31	\$	1,517,112.93

Notes to the Schedule of Revenues, Expenditures and Changes in Fund Balances Budget and Actual

The accompanying schedule of revenues, expenditures and changes in fund balances budget and actual is presented on the modified accrual basis of accounting which is the basis of accounting used in the presentation of the fund financial statements.

⁽¹⁾ Original and Final Budget amounts do not include the budgeted expenditures for the various principal accounts.
The actual revenues and expenditures of the various principal accounts were \$1,044,766.31 and \$987,868.96, respectively.

STEPHENS COUNTY BOARD OF EDUCATION SCHEDULE OF EXPENDITURES OF FEDERAL REVENUE YEAR ENDED JUNE 30, 2020

		PASS- THROUGH ENTITY	
FUNDING AGENCY PROGRAM/GRANT	CFDA NUMBER	ID NUMBER	EXPENDITURES IN PERIOD
PROGRAM/GRAINI	NUMBER	NUMBER	IN PERIOD
Agriculture, U. S. Department of			
Child Nutrition Cluster			
Pass-Through From Georgia Department of Education			
Food Services			
School Breakfast Program	10.553	205GA324N1099	\$ 476,231.07
National School Lunch Program	10.555	205GA324N1099	1,569,462.40
Total U. S. Department of Agriculture			2,045,693.47
Education, U. S. Department of			
Special Education Cluster			
Pass-Through From Georgia Department of Education			
Special Education			
Grants to States	84.027	H027A180073	160,495.00
Grants to States	84.027	H027A190073	739,348.83
Preschool Grants	84.173	H173A190081	26,269.00
Total Special Education Cluster			926,112.83
Other Programs			
Pass-Through From Georgia Department of Education			
Career and Technical Education - Basic Grants to States	84.048	V048A190010	57,452.52
Rural Education	84.358	S365B180010	720.00
Rural Education	84.358	S358B190010	101,347.71
Student Support and Academic Enrichment Program	84.424A	S424A180011	8,352.00
Student Support and Academic Enrichment Program	84.424A	S424A190011	63,303.19
Supporting Effective Instruction State Grants	84.367	S367A180001	32,906.08
Supporting Effective Instruction State Grants	84.367	S367A190001	142,889.92
Title I Grants to Local Educational Agencies	84.010	S010A180010	126,884.00
Title I Grants to Local Educational Agencies	84.010	S010A190010	1,098,286.96
Total Other Programs			1,632,142.38
Total U. S. Department of Education			2,558,255.21
Health and Human Services, U.S. Department of			
Pass Through from Georgia Division of Family and Children Services (DFACS)			
First Steps Georgia	93.669	42700-040-000096609	1,824.00
Defense, U. S. Department of			
Direct			
Department of the Army			62 002 20
R.O.T.C. Program			63,083.39
Total Expenditures of Federal Awards			\$ 4,668,856.07

Notes to the Schedule of Expenditures of Federal Awards

Note 1. Basis of Presentation

The accompanying schedule of expenditures of federal awards (the "Schedule") includes the federal award activity of the Stephens County Board of Education (the "Board") under programs of the federal government for the year ended June 30, 2020. The information in this Schedule is presented in accordance with the requirements of Title 2 U.S. Code of Federal Regulations Part 200, Uniform Administrative Requirements, Cost Principles, and Audit Requirements for Federal Awards (Uniform Guidance). Because the Schedule presents only a selected portion of the operations of the Board, it is not intended to and does not present the financial position or changes in net position of the Board.

Note 2. Summary of Significant Accounting Policies


Expenditures reported on the Schedule are reported on the modified accrual basis of accounting. Such expenditures are recognized following the cost principles contained in the Uniform Guidance, wherein certain types of expenditures are not allowable or are limited as to reimbursement. Negative amounts shown on the Schedule represent adjustments or credits made in the normal course of business to amounts reported as expenditures in prior years.

Note 3. Indirect Cost Rate

The Board has elected not to use the 10-percent de minimis indirect cost rate as allowed under the Uniform Guidance.

STEPHENS COUNTY BOARD OF EDUCATION SCHEDULE OF STATE REVENUE YEAR ENDED JUNE 30, 2020

AL	CAPITAL PROJECTS	
ı		
	FUND	TOTAL
43.98 \$	-	\$ 618,243
=		
71.00	-	1,133,371
33.00	-	374,033
37.00	-	2,827,237
83.00	-	512,383
.18.00	=	1,038,118
62.00	-	670,862
06.00	-	2,787,006
.23.00	-	2,056,123
18.00	-	909,918
51.00	-	5,157,451
61.00	=	1,388,561
26.00	-	160,326
24.00	-	192,724
27.00	_	108,827
90.00	-	466,590
65.00	_	135,765
67.00		88,267
23.00		1,723
23.00	-	1,123
00.00		054 000
92.00	-	851,392
29.00	=	996,029
53.00	-	996,853
07.00)	-	(351,207
58.00	=	408,758
21.00	-	624,821
45.00	-	80,045
40.00	-	14,140
45.00	=	2,214,845
91.00	-	157,191
41.85	_	13,741
44.00		65,544
47.00	_	3,547
	-	
57.23	-	24,557
29.00	-	69,129
19.00	=	1,819
29.72	-	31,829
-	1,500,318.90	1,500,318
78.00	-	94,878
74.15	-	49,974
	78.00 74.15 15.93 \$	



STEPHENS COUNTY BOARD OF EDUCATION SCHEDULE OF APPROVED LOCAL OPTION SALES TAX PROJECTS YEAR ENDED JUNE 30, 2020

	ORIGINAL ESTIMATED	CURRENT ESTIMATED	AMOUNT EXPENDED IN CURRENT	AMOUNT EXPENDED IN PRIOR	TOTAL COMPLETION	EXCESS PROCEEDS NOT	ESTIMATED COMPLETION
PROJECT	COST (1)	COSTS (2)	YEAR (3) (4)	YEARS (3) (4)	COST	EXPENDED	DATE
SPLOST 2013							
Retiring outstanding general obligation debt of the School District previously incurred and issued with respect to capital outlay projects in the amount not to exceed \$15,457,805.00 comprised of the principal and interest on the School District's Series 2008 and 2009 Bonds and the payments coming due on the 2010 Qualified School Construction Bonds coming due in the years 2013 through 2018;	15,457,805.00 \$	17,827,169.00 \$	84,331.00 \$	17,691,965.00 \$	- \$	s -	October 1, 2020
Rehabilitating, repairing, renovating, extending and improving existing schools and related facilities useful or desirable in connection therewith, including without limitation, additional classrooms, roof replacements and repairs, mechanical system repairs and replacements, wiring and infrastructure modifications, renovations and improvements to physical education and athletic facilities;	2,507,195.00	2,315,988.00	15,886.08	1,913,283.94	-	_	December 31, 2020
Acquiring, installing and improving system-wide instructional and administrative technology, including but not limited to, information systems hardware, associated software and accessories and infrastructure at all District facilities related to these technology	300,000,00	700 727 11	120 122 00	590 644 44	700 727 44		Completed
acquisitions and improvements;	300,000.00	709,737.11	120,123.00	589,614.11	709,737.11	-	Completed
Acquiring system-wide equipment and furnishings, including but not limited to, safety and security equipment, food service, vocational, fine arts, physical education and athletic equipment;	200,000.00	329,436.57	120,009.00	209,427.57	329,436.57	-	Completed
Acquisition of school buses, vehicles and transportation equipment.	35,000.00	288,115.00	169,954.00	-	-	-	October 31, 2019
	18,500,000.00	21,470,445.68	510,303.08	20,404,290.62	1,039,173.68		
SPLOST 2018							
CTAE (Agriculture and Technical Education) program facility renovations and upgrades; HVAC renovations and upgrades; flooring, roofing, lighting, and paving renovations and upgrades; purchasing technology equipment and infrastructure; athletic and band equipment, fields, and stadium renovations and upgrades; and purchasing buses, maintenance equipment, and safety and security equipment (include ballistic glass);	9,000,000.00	7,544,494.26	7,182,274.93	362,219.33	7,544,494.26	_	Completed
Paying previously incurred general obligation and/or revenue bond debt comprised of all or a portion of the principal of and interest on the Stephens County School Building Authority Revenue Bonds (Facilities Improvement Project), Series 2016 coming due in the years 2019 through 2023; and/or paying expenses							
incident to accomplishing the foregoing.	4,500,000.00	4,500,000.00		<u> </u>	-		December 31, 2023
	13,500,000.00	12,044,494.26	7,182,274.93	362,219.33	7,544,494.26		
\$	32,000,000.00 \$	33,514,939.94 \$	7,692,578.01 \$	20,766,509.95 \$	8,583,667.94 \$	-	

- (1) The School District's original cost estimate as specified in the resolution calling for the imposition of the Local Option Sales Tax.
- (2) The School District's current estimate of total cost for the projects. Includes all cost from project inception to completion.
- (3) The voters of Stephens County approved the imposition of a 1% sales tax to fund the above projects and retire associated debt. Amounts expended for these projects may include sales tax proceeds, state, local property taxes and/or other funds over the life of the projects.
- (4) In addition to the expenditures shown above, the School District has incurred related paying agent fees associated with bond debt service for the above projects as follows:

Prior Years	\$ 31,985.64
Current Year	 4,897.50
Total	\$ 36,883.14

See notes to the basic financial statements.

SECTION II

COMPLIANCE AND INTERNAL CONTROL REPORTS



DEPARTMENT OF AUDITS AND ACCOUNTS

270 Washington Street, S.W., Suite 4-101 Atlanta, Georgia 30334-8400

Greg S. Griffin STATE AUDITOR (404) 656-2174

INDEPENDENT AUDITOR'S REPORT ON INTERNAL CONTROL OVER FINANCIAL REPORTING AND ON COMPLIANCE AND OTHER MATTERS BASED ON AN AUDIT OF FINANCIAL STATEMENTS PERFORMED IN ACCORDANCE WITH GOVERNMENT AUDITING STANDARDS

The Honorable Brian P. Kemp, Governor of Georgia
Members of the General Assembly of the State of Georgia
Members of the State Board of Education
and
Superintendent and Members of the
Stephens County Board of Education

We have audited, in accordance with the auditing standards generally accepted in the United States of America and the standards applicable to financial audits contained in *Government Auditing Standards* issued by the Comptroller General of the United States, the financial statements of the governmental activities and each major fund of the Stephens County Board of Education (School District), as of and for the year ended June 30, 2020, and the related notes to the financial statements, which collectively comprise the School District's basic financial statements, and have issued our report thereon dated August 30, 2021.

Internal Control Over Financial Reporting

In planning and performing our audit of the financial statements, we considered the School District's internal control over financial reporting (internal control) as a basis for designing audit procedures that are appropriate in the circumstances for the purpose of expressing our opinions on the financial statements, but not for the purpose of expressing an opinion on the effectiveness of the School District's internal control. Accordingly, we do not express an opinion on the effectiveness of the School District's internal control.

A deficiency in internal control exists when the design or operation of a control does not allow management or employees, in the normal course of performing their assigned functions, to prevent, or detect and correct, misstatements on a timely basis. A material weakness is a deficiency, or combination of deficiencies, in internal control, such that there is a reasonable possibility that a material misstatement of the entity's financial statements will not be prevented, or detected and corrected on a timely basis. A significant deficiency is a deficiency, or a combination of deficiencies, in internal control that is less severe than a material weakness, yet important enough to merit attention by those charged with governance.

Our consideration of internal control was for the limited purpose described in the first paragraph of this section and was not designed to identify all deficiencies in internal control that might be material weaknesses or significant deficiencies. Given these limitations, during our audit we did not identify any deficiencies in internal control that we consider to be material weaknesses. However, material weaknesses may exist that have not been identified.

Compliance and Other Matters

As part of obtaining reasonable assurance about whether the School District's financial statements are free from material misstatement, we performed tests of its compliance with certain provisions of laws, regulations, contracts and grant agreements, noncompliance with which could have a direct and material effect on the financial statements. However, providing an opinion on compliance with those provisions was not an objective of our audit, and accordingly, we do not express such an opinion. The results of our tests disclosed no instances of noncompliance or other matters that are required to be reported under *Government Auditing Standards*.

Purpose of this Report

The purpose of this report is solely to describe the scope of our testing of internal control and compliance and the results of that testing, and not to provide an opinion on the effectiveness of the School District's internal control or on compliance. This report is an integral part of an audit performed in accordance with *Government Auditing Standards* in considering the School District's internal control and compliance. Accordingly, this communication is not suitable for any other purpose.

Respectfully submitted,

They S. Thipp

Greg S. Griffin State Auditor

August 30, 2021

270 Washington Street, S.W., Suite 4-101 Atlanta, Georgia 30334-8400

Greg S. Griffin STATE AUDITOR (404) 656-2174

INDEPENDENT AUDITOR'S REPORT ON COMPLIANCE FOR EACH MAJOR FEDERAL PROGRAM AND ON INTERNAL CONTROL OVER COMPLIANCE REQUIRED BY THE UNIFORM GUIDANCE

The Honorable Brian P. Kemp, Governor of Georgia
Members of the General Assembly of the State of Georgia
Members of the State Board of Education
and
Superintendent and Members of the
Stephens County Board of Education

Report on Compliance for Each Major Federal Program

We have audited the Stephens County Board of Education's (School District) compliance with the types of compliance requirements described in the *OMB Compliance Supplement* that could have a direct and material effect on each of its major federal programs for the year ended June 30, 2020. The School District's major federal programs are identified in the *Summary of Auditor's Results* section of the accompanying *Schedule of Findings and Questioned Costs*.

Management's Responsibility

Management is responsible for compliance with federal statutes, regulations, and the terms and conditions of its federal awards applicable to its federal programs.

Auditor's Responsibility

Our responsibility is to express an opinion on compliance for each of the School District's major federal programs based on our audit of the types of compliance requirements referred to above. We conducted our audit of compliance in accordance with auditing standards generally accepted in the United States of America; the standards applicable to financial audits contained in *Government Auditing Standards*, issued by the Comptroller General of the United States; and the audit requirements of Title 2 U.S. *Code of Federal Regulations* Part 200, *Uniform Administrative Requirements, Cost Principles, and Audit Requirements for Federal Awards* (Uniform Guidance). Those standards and the Uniform Guidance require that we plan and perform the audit to obtain reasonable assurance about whether noncompliance with the types of compliance requirements referred to above that could have a direct and material effect on a major federal program occurred. An audit includes examining, on a test basis, evidence about the School District's compliance with those requirements and performing such other procedures as we considered necessary in the circumstances.

We believe that our audit provides a reasonable basis for our opinion on compliance for each major federal program. However, our audit does not provide a legal determination of the School District's compliance.

Opinion on Each Major Federal Program

In our opinion, the School District complied, in all material respects, with the types of compliance requirements referred to above that could have a direct and material effect on each of its major federal programs for the year ended June 30, 2020.

Report on Internal Control over Compliance

Management of the School District is responsible for establishing and maintaining effective internal control over compliance with the types of compliance requirements referred to above. In planning and performing our audit of compliance, we considered the School District's internal control over compliance with the types of requirements that could have a direct and material effect on each major federal program to determine the auditing procedures that are appropriate in the circumstances for the purpose of expressing an opinion on compliance for each major federal program and to test and report on internal control over compliance in accordance with the Uniform Guidance, but not for the purpose of expressing an opinion on the effectiveness of internal control over compliance. Accordingly, we do not express an opinion on the effectiveness of the School District's internal control over compliance.

A deficiency in internal control over compliance exists when the design or operation of a control over compliance does not allow management or employees, in the normal course of performing their assigned functions, to prevent, or detect and correct, noncompliance with a type of compliance requirement of a federal program on a timely basis. A material weakness in internal control over compliance is a deficiency, or combination of deficiencies, in internal control over compliance, such that there is a reasonable possibility that material noncompliance with a type of compliance requirement of a federal program will not be prevented, or detected and corrected, on a timely basis. A significant deficiency in internal control over compliance is a deficiency, or a combination of deficiencies, in internal control over compliance with a type of compliance requirement of a federal program that is less severe than a material weakness in internal control over compliance, yet important enough to merit attention by those charged with governance.

Our consideration of internal control over compliance was for the limited purpose described in the first paragraph of this section and was not designed to identify all deficiencies in internal control over compliance that might be material weaknesses or significant deficiencies. We did not identify any deficiencies in internal control over compliance that we consider to be material weaknesses. However, material weaknesses may exist that have not been identified.

The purpose of this report on internal control over compliance is solely to describe the scope of our testing of internal control over compliance and the results of that testing based on the requirements of the Uniform Guidance. Accordingly, this report is not suitable for any other purpose.

Respectfully submitted,

They & Diff

Greg S. Griffin State Auditor

SECTION III

AUDITEE'S RESPONSE TO PRIOR YEAR FINDINGS AND QUESTIONED COSTS

STEPHENS COUNTY BOARD OF EDUCATION AUDITEE'S RESPONSE SUMMARY SCHEDULE OF PRIOR YEAR FINDINGS AND QUESTIONED COSTS YEAR ENDED JUNE 30, 2020

PRIOR YEAR FINANCIAL STATEMENT FINDINGS AND QUESTIONED COSTS

No matters were reported.

PRIOR YEAR FEDERAL AWARD FINDINGS AND QUESTIONED COSTS

No matters were reported.

SECTION IV FINDINGS AND QUESTIONED COSTS

STEPHENS COUNTY BOARD OF EDUCATION SCHEDULE OF FINDINGS AND QUESTIONED COSTS YEAR ENDED JUNE 30, 2020

I SUMMARY OF AUDITOR'S RESULTS

Financial Statements

Type of auditor's report issued:

Governmental Activities; All Major Funds

Unmodified

Internal control over financial reporting:

Material weakness identified?

Significant deficiency identified?

None Reported

Noncompliance material to financial statements noted:

Federal Awards

Internal Control over major programs:

Material weakness identified?
No

Significant deficiency identified?
None Reported

Type of auditor's report issued on compliance for major programs:

All major programs Unmodified

Any audit findings disclosed that are required to be reported in

accordance with 2 CFR 200.516(a)?

Identification of major programs:

<u>CFDA Numbers</u> <u>Name of Federal Program or Cluster</u>

84.010 Title I Grants to Local Educational Agencies

84.027, 84.173 Special Education Cluster

Dollar threshold used to distinguish between Type A and Type B programs: \$750,000.00

Auditee qualified as low-risk auditee?

II FINANCIAL STATEMENT FINDINGS AND QUESTIONED COSTS

No matters were reported.

III FEDERAL AWARD FINDINGS AND QUESTIONED COSTS

No matters were reported.