

ANNUAL FINANCIAL REPORT · FISCAL YEAR 2022

# Screven County Board of Education Sylvania, Georgia

Including Independent Auditor's Report



## Screven County Board of Education

**Table of Contents** 

## Section I

## **Financial**

Independent Auditor's Report

## **Exhibits**

Ba	sic Financial Statements	
	Government-Wide Financial Statements	
A	Statement of Net Position	1
В	Statement of Activities	2
	Fund Financial Statements	
C	Balance Sheet	
D	Governmental Funds	3
D	Reconciliation of the Governmental Funds Balance Sheet to the Statement of Net Position	4
Е	Statement of Revenues, Expenditures and Changes in Fund Balances	4
	Governmental Funds	5
F	Reconciliation of the Governmental Funds Statement of	
	Revenues, Expenditures and Changes in Fund Balances	
C	to the Statement of Activities	6
G	Statement of Fiduciary Net Position Fiduciary Funds	7
Н	Statement of Changes in Fiduciary Net Position	/
	Fiduciary Funds	8
I	Notes to the Basic Financial Statements	10
Sched	lules	
Requi	red Supplementary Information	
1	Schedule of Proportionate Share of the Net Pension Liability	
	Teachers Retirement System of Georgia	35
2	Schedule of Contributions – Teachers Retirement System of Georgia	36
3	School Employees Patiroment System of Coordin	0.77
4	School Employees Retirement System of Georgia Schedule of Proportionate Share of the Net OPEB Liability	37
4	School OPEB Fund	38
5	Schedule of Contributions – School OPEB Fund	39
6	Notes to the Required Supplementary Information	40
7	Schedule of Revenues, Expenditures and Changes in Fund	
	Balances - Budget and Actual General Fund	41

## **Supplementary Information**

8	Schedule of Expenditures of Federal Awards	42
9	Schedule of State Revenue	43
10	Schedule of Approved Local Option Sales Tax Projects	44

### Section II

## **Compliance and Internal Control Reports**

Independent Auditor's Report on Internal Control Over Financial Reporting and on Compliance and Other Matters Based on an Audit of Financial Statements Performed in Accordance with *Government Auditing Standards* 

Independent Auditor's Report on Compliance for Each Major Federal Program and on Internal Control Over Compliance Required by the Uniform Guidance

#### Section III

## Auditee's Response to Prior Year Findings and Questioned Costs

**Summary Schedule of Prior Audit Findings** 

#### Section IV

## **Findings and Questioned Costs**

Schedule of Findings and Questioned Costs

Section I

**Financial** 



#### INDEPENDENT AUDITOR'S REPORT

The Honorable Brian P. Kemp, Governor of Georgia
Members of the General Assembly of the State of Georgia
Members of the State Board of Education
and
Dr. Jim Thompson, Superintendent and Members of the
Screven County Board of Education

## Report on the Audit of the Financial Statements

#### **Opinions**

We have audited the accompanying financial statements of the governmental activities, each major fund, and fiduciary activities of the Screven County Board of Education (School District) as of and for the year ended June 30, 2022, and the related notes to the financial statements, which collectively comprise the School District's basic financial statements as listed in the table of contents.

In our opinion, the financial statements referred to above present fairly, in all material respects, the respective financial position of the governmental activities, each major fund, and fiduciary activities of the School District as of June 30, 2022, and the respective changes in financial position for the year then ended in accordance with accounting principles generally accepted in the United States of America.

### **Basis for Opinions**

We conducted our audit in accordance with auditing standards generally accepted in the United States of America (GAAS) and the standards applicable to financial audits contained in *Government Auditing Standards* issued by the Comptroller General of the United States. Our responsibilities under those standards are further described in the Auditor's Responsibilities for the Audit of the Financial Statements section of our report.

We are required to be independent of the School District and to meet our other ethical responsibilities, in accordance with the relevant ethical requirements relating to our audit. We believe that the audit evidence we have obtained is sufficient and appropriate to provide a basis for our audit opinions.

#### Responsibilities of Management for the Financial Statements

Management is responsible for the preparation and fair presentation of the financial statements in accordance with accounting principles generally accepted in the United States of America, and for the design, implementation, and maintenance of internal control relevant to the preparation and fair presentation of financial statements that are free from material misstatement, whether due to fraud or error.

In preparing the financial statements, management is required to evaluate whether there are conditions or events, considered in the aggregate, that raise substantial doubt about the School District's ability to continue as a going concern for twelve months beyond the financial statement date, including any currently known information that may raise substantial doubt shortly thereafter.

## Auditor's Responsibilities for the Audit of the Financial Statements

Our objectives are to obtain reasonable assurance about whether the financial statements as a whole are free from material misstatement, whether due to fraud or error, and to issue an auditor's report that includes our opinions. Reasonable assurance is a high level of assurance but is not absolute assurance and therefore is not a guarantee that an audit conducted in accordance with GAAS and *Government Auditing Standards* will always detect a material misstatement when it exists. The risk of not detecting a material misstatement resulting from fraud is higher than for one resulting from error, as fraud may involve collusion, forgery, intentional omissions, misrepresentations, or the override of internal control. Misstatements are considered material if there is a substantial likelihood that, individually or in the aggregate, they would influence the judgment made by a reasonable user based on the financial statements.

In performing an audit in accordance with GAAS and Government Auditing Standards, we:

- Exercise professional judgment and maintain professional skepticism throughout the audit.
- Identify and assess the risks of material misstatement of the financial statements, whether due to fraud or error, and design and perform audit procedures responsive to those risks. Such procedures include examining, on a test basis, evidence regarding the amounts and disclosures in the financial statements.
- Obtain an understanding of internal control relevant to the audit in order to design audit
  procedures that are appropriate in the circumstances, but not for the purpose of expressing an
  opinion on the effectiveness of the School District's internal control. Accordingly, no such
  opinion is expressed.
- Evaluate the appropriateness of accounting policies used and the reasonableness of significant accounting estimates made by management, as well as evaluate the overall presentation of the financial statements.
- Conclude whether, in our judgment, there are conditions or events, considered in the aggregate, that raise substantial doubt about the School District's ability to continue as a going concern for a reasonable period of time.

We are required to communicate with those charged with governance regarding, among other matters, the planned scope and timing of the audit, significant audit findings, and certain internal control related matters that we identified during the audit.

#### Required Supplementary Information

Management has omitted the Management's Discussion and Analysis that accounting principles generally accepted in the United States of America require to be presented to supplement the basic financial statements. Such missing information, although not a part of the basic financial statements, is required by the Governmental Accounting Standards Board who considers it to be an essential part of

financial reporting for placing the basic financial statements in an appropriate operational, economic, or historical context. Our opinions on the basic financial statements are not affected by this missing information.

Accounting principles generally accepted in the United States of America require that the required supplementary information listed in the table of contents be presented to supplement the basic financial statements. Such information is the responsibility of management and, although not a part of the basic financial statements, is required by the Governmental Accounting Standards Board who considers it to be an essential part of financial reporting for placing the basic financial statements in an appropriate operational, economic, or historical context. We have applied certain limited procedures to the required supplementary information in accordance with GAAS, which consisted of inquiries of management about the methods of preparing the information and comparing the information for consistency with management's responses to our inquiries, the basic financial statements, and other knowledge we obtained during our audit of the basic financial statements. We do not express an opinion or provide any assurance on the information because the limited procedures do not provide us with sufficient appropriate evidence to express an opinion or provide any assurance.

## Supplementary Information

Our audit was conducted for the purpose of forming opinions on the financial statements that collectively comprise the School District's basic financial statements. The accompanying supplementary information, as listed in the table of contents, is presented for the purposes of additional analysis and is not a required part of the basic financial statements. The *Schedule of Expenditures of Federal Awards* is presented for purposes of additional analysis as required by Title 2 U.S. *Code of Federal Regulations* (CFR) Part 200, *Uniform Administrative Requirements, Cost Principles, and Audit Requirements for Federal Awards*, and is also not a required part of the basic financial statements.

The supplementary information is the responsibility of management and was derived from and relates directly to the underlying accounting and other records used to prepare the basic financial statements. Such information has been subjected to the auditing procedures applied in the audit of the basic financial statements and certain additional procedures, including comparing and reconciling such information directly to the underlying accounting and other records used to prepare the basic financial statements or to the basic financial statements themselves, and other additional procedures in accordance with GAAS. In our opinion, the information is fairly stated, in all material respects, in relation to the basic financial statements as a whole.

## Other Reporting Required by Government Auditing Standards

In accordance with *Government Auditing Standards*, we have also issued our report dated March 24, 2023 on our consideration of the School District's internal control over financial reporting and on our tests of its compliance with certain provisions of laws, regulations, contracts, and grant agreements and other matters. The purpose of that report is solely to describe the scope of our testing of internal control over financial reporting and compliance and the results of that testing, and not to provide an opinion on the effectiveness of the School District's internal control over financial reporting or on compliance. That report is an integral part of an audit performed in accordance with *Government Auditing Standards* in considering the School District's internal control over financial reporting and compliance.

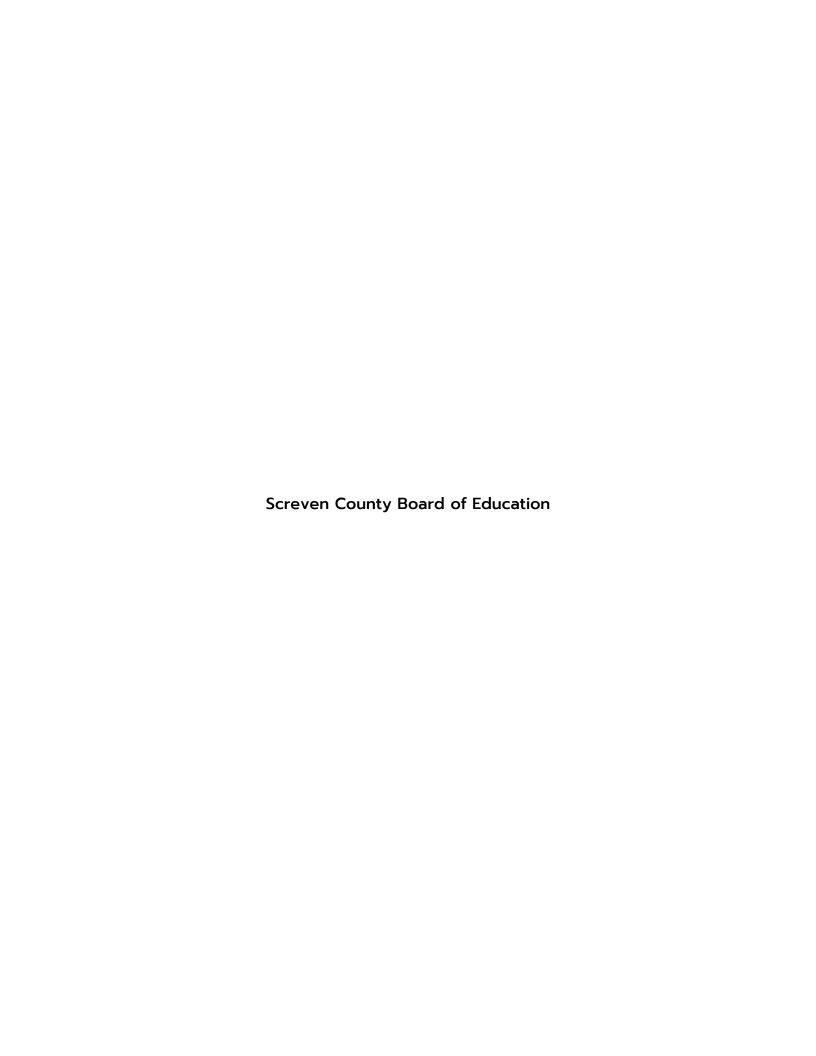
A copy of this report has been filed as a permanent record and made available to the press of the State, as provided for by Official Code of Georgia Annotated section 50-6-24.

Respectfully submitted,

They S. Huff

Greg S. Griffin State Auditor

March 24, 2023



#### SCREVEN COUNTY BOARD OF EDUCATION STATEMENT OF NET POSITION JUNE 30, 2022

	GOVERNMENTAL ACTIVITIES
<u>ASSETS</u>	
Cash and Cash Equivalents	\$ 16,364,178.30
Investments	523,499.49
Accounts Receivable, Net	
Taxes	776,655.71
State Government	1,807,444.48
Federal Government	997,142.61
Other	135.74
Inventories	63,700.01
Capital Assets, Non-Depreciable	1,075,974.23
Capital Assets, Depreciable (Net of Accumulated Depreciation)	30,083,881.17
Total Assets	51,692,611.74
DEFERRED OUTFLOWS OF RESOURCES	
Related to Defined Benefit Pension Plan	6,714,680.00
Related to OPEB Plan	3,311,579.00
Total Deferred Outflows of Resources	10,026,259.00
<u>LIABILITIES</u>	
Accounts Payable	9,190.10
Salaries and Benefits Payable	2,608,454.15
Net Pension Liability	9,154,946.00
Net OPEB Liability	14,912,100.00
Total Liabilities	26,684,690.25
DEFERRED INFLOWS OF RESOURCES	
Related to Defined Benefit Pension Plan	13,827,031.00
Related to OPEB Plan	8,412,185.00
Total Deferred Inflows of Resources	22,239,216.00
<u>NET POSITION</u>	
Net Investment in Capital Assets	31,159,855.40
Restricted for	
Continuation of Federal Programs	837,658.67
Debt Service	212.07
Capital Projects	2,669,075.16
Bus Replacement	20,788.00
Unrestricted (Deficit)	 (21,892,624.81)
Total Net Position	\$ 12,794,964.49

#### SCREVEN COUNTY BOARD OF EDUCATION STATEMENT OF ACTIVITIES FOR THE YEAR ENDED JUNE 30, 2022

			PROGRAM RE	NET (EXPENSES)	
	_	EXPENSES	CHARGES FOR SERVICES	OPERATING GRANTS AND CONTRIBUTIONS	REVENUES AND CHANGES IN NET POSITION
GOVERNMENTAL ACTIVITIES					
Instruction	\$	16,239,151.80 \$	- \$	14,809,642.82 \$	(1,429,508.98)
Support Services					
Pupil Services		1,081,163.48	-	396,164.57	(684,998.91)
Improvement of Instructional Services		936,013.87	-	486,693.53	(449,320.34)
<b>Educational Media Services</b>		332,151.81	-	314,192.79	(17,959.02)
General Administration		392,076.53	-	569,040.58	176,964.05
School Administration		1,407,176.43	-	770,417.56	(636,758.87)
Business Administration		256,709.97	-	9,597.85	(247,112.12)
Maintenance and Operation of Plant		2,068,807.19	-	1,149,197.36	(919,609.83)
Student Transportation Services		1,093,002.34	13,780.00	1,097,368.16	18,145.82
Central Support Services		273,313.77	-	101,697.41	(171,616.36)
Other Support Services		424,324.09	-	83,270.27	(341,053.82)
Operations of Non-Instructional Services					
Enterprise Operations		242,616.09	58,363.43	-	(184,252.66)
Community Services		18,373.33	25,696.00	-	7,322.67
Food Services		1,376,131.19	8,032.50	1,784,228.51	416,129.82
Interest on Long-Term Debt		4,907.16		<del>-</del>	(4,907.16)
Total Governmental Activities	\$	26,145,919.05 \$	105,871.93 \$	21,571,511.41	(4,468,535.71)
	Ge	neral Revenues			
		Taxes			
		Property Taxes			
		For Maintenance a	and Operations		6,921,380.84
		Other Taxes			49,438.62
		Sales Taxes			,
			ocal Option Sales Tax		
		For Capital Proj			1,740,546.39
		Other Sales Tax	ccts		90,013.84
			s not Restricted to Specific Pr	rograms	1,771,397.00
		Investment Earnings	o not resultated to opening i	og. as	36,410.70
		Miscellaneous			1,082,105.11
		Total General R	evenues	•	11,691,292.50
		Total General N	icvenues	,	11,031,232.30
		Change in Net F	Position		7,222,756.79
		Net Position - Beginning	of Year		5,572,207.70
		Net Position - End of Yea	ar	\$	12,794,964.49

## SCREVEN COUNTY BOARD OF EDUCATION BALANCE SHEET GOVERNMENTAL FUNDS JUNE 30, 2022

		GENERAL FUND		CAPITAL PROJECTS FUND	_	DEBT SERVICE FUND		TOTAL
ASSETS.								
Cash and Cash Equivalents	\$	13,850,800.06	\$	2,513,166.17	Ś	212.07	\$	16,364,178.30
Investments	Y	523,499.49	7	2,313,100.17	7	-	7	523,499.49
Accounts Receivable, Net		323,433.43						323,433.43
Taxes		620,746.72		155,908.99		_		776,655.71
State Government		1,807,444.48		-		_		1,807,444.48
Federal Government		997,142.61		_		_		997,142.61
Other		135.74		_		_		135.74
Inventories		63,700.01		_		_		63,700.01
		55,755.55	-		_		_	
Total Assets	\$ _	17,863,469.11	\$	2,669,075.16	\$	212.07	\$	20,532,756.34
LIABILITIES								
Accounts Payable	\$	9,190.10	\$	-	\$	-	\$	9,190.10
Salaries and Benefits Payable		2,608,454.15		-		-		2,608,454.15
Total Liabilities	_	2,617,644.25	_	-	_	-	_	2,617,644.25
DEFERRED INFLOWS OF RESOURCES								
Unavailable Revenue - Property Taxes	_	277,846.77	_	-	_	-	_	277,846.77
FUND BALANCES								
Nonspendable		63,700.01		-		-		63,700.01
Restricted		794,746.66		2,669,075.16		212.07		3,464,033.89
Assigned		272,667.48		-		-		272,667.48
Unassigned		13,836,863.94	_	-		-		13,836,863.94
Total Fund Balances	_	14,967,978.09	_	2,669,075.16	_	212.07	_	17,637,265.32
Total Liabilities, Deferred Inflows								
of Resources, and Fund Balances	\$	17,863,469.11	\$	2,669,075.16	\$	212.07	\$	20,532,756.34

## SCREVEN COUNTY BOARD OF EDUCATION RECONCILIATION OF THE GOVERNMENTAL FUNDS BALANCE SHEET TO THE STATEMENT OF NET POSITION JUNE 30, 2022

Total fund balances - governmental funds (Exhibit "C")	\$	17,637,265.32
Amounts reported for governmental activities in the Statement of Net Position are		
different because:		
Capital assets used in governmental activities are not financial resources		
and therefore are not reported in the funds.		
Land	\$ 1,075,974.23	
Buildings and improvements	43,778,037.28	
Equipment	6,900,204.27	
Land improvements	5,275,807.98	
Accumulated depreciation	 (25,870,168.36)	31,159,855.40
Some liabilities are not due and payable in the current period and,		
therefore, are not reported in the funds.		
Net pension liability	\$ (9,154,946.00)	
Net OPEB liability	 (14,912,100.00)	(24,067,046.00)
Deferred outflows and inflows of resources related to pensions/OPEB are		
applicable to future periods and, therefore, are not reported in the funds.		
Related to pensions	\$ (7,112,351.00)	
Related to OPEB	 (5,100,606.00)	(12,212,957.00)
Taxes that are not available to pay for current period expenditures are		
deferred in the funds.		277,846.77
Net position of governmental activities (Exhibit "A")	\$	12,794,964.49

## SCREVEN COUNTY BOARD OF EDUCATION STATEMENT OF REVENUES, EXPENDITURES AND CHANGES IN FUND BALANCES GOVERNMENTAL FUNDS YEAR ENDED JUNE 30, 2022

	GENERAL FUND	CAPITAL PROJECTS FUND	DEBT SERVICE FUND	TOTAL
REVENUES				
Property Taxes	\$ 6,987,035.83 \$	- \$	- \$	6,987,035.83
Sales Taxes	90,013.84	1,740,546.39	-	1,830,560.23
State Funds	15,875,603.45	-	-	15,875,603.45
Federal Funds	7,520,199.96	-	-	7,520,199.96
Charges for Services	105,871.93	-	-	105,871.93
Investment Earnings	31,058.22	5,119.60	232.88	36,410.70
Miscellaneous	1,082,105.11	-	-	1,082,105.11
Total Revenues	31,691,888.34	1,745,665.99	232.88	33,437,787.21
EXPENDITURES  Current Instruction	47.544.202.20			17 544 202 20
Support Services	17,544,293.29	-	-	17,544,293.29
	1 217 102 60			1 217 102 69
Pupil Services Improvement of Instructional Services	1,217,192.68 1,024,447.49	-	=	1,217,192.68
Educational Media Services	360,067.10	-	-	1,024,447.49 360,067.10
General Administration	422,269.32	_	_	422,269.32
School Administration	1,618,891.24	_	_	1,618,891.24
Business Administration	303,500.05	_	_	303,500.05
Maintenance and Operation of Plant	2,095,062.23	49,266.93		2,144,329.16
		31,000.00	-	
Student Transportation Services	1,975,915.41 379,514.60	31,000.00	-	2,006,915.41 379,514.60
Central Support Services		-	-	
Other Support Services	161,993.47	-	=	161,993.47
Enterprise Operations	242,616.09	-	-	242,616.09
Community Services	18,373.33	-	-	18,373.33
Food Services Operation	1,352,232.40	-	-	1,352,232.40
Capital Outlay	31,500.00	1,057,451.74	-	1,088,951.74
Debt Services				
Principal	-	-	750,000.00	750,000.00
Interest	<del></del>	<del></del>	9,787.50	9,787.50
Total Expenditures	28,747,868.70	1,137,718.67	759,787.50	30,645,374.87
Revenues over (under) Expenditures	2,944,019.64	607,947.32	(759,554.62)	2,792,412.34
OTHER FINANCING SOURCES (USES)				
Transfers In	-	166,429.70	-	166,429.70
Transfers Out		-	(166,429.70)	(166,429.70)
Total Other Financing Sources (Uses)	<u> </u>	166,429.70	(166,429.70)	-
Net Change in Fund Balances	2,944,019.64	774,377.02	(925,984.32)	2,792,412.34
Fund Balances - Beginning	12,023,958.45	1,894,698.14	926,196.39	14,844,852.98
Fund Balances - Ending	\$ 14,967,978.09 \$	2,669,075.16 \$	212.07 \$	17,637,265.32

## SCREVEN COUNTY BOARD OF EDUCATION RECONCILIATION OF THE GOVERNMENTAL FUNDS STATEMENT OF REVENUES, EXPENDITURES AND CHANGES IN FUND BALANCES TO THE STATEMENT OF ACTIVITIES

JUNE 30, 2022


Net change in fund balances total governmental funds (Exhibit "E")		\$	2,792,412.34
Amounts reported for governmental activities in the Statement of Activities are different because:			
Governmental funds report capital outlays as expenditures. However,			
in the Statement of Activities, the cost of capital assets is allocated over			
their estimated useful lives as depreciation expense.			
Capital outlay	\$ 1,902,127.16		
Depreciation expense	 (1,419,421.63)		482,705.53
Taxes reported in the Statement of Activities that do not provide current			
financial resources are not reported as revenues in the funds.			(16,216.37)
initialities resources are not reported as revenues in the runas.			(10,210.37)
The issuance of long-term debt provides current financial resources to			
governmental funds, while the repayment of the principal of long-term debt			
consumes the current financial resources of governmental funds. Neither			
transaction, however, has any effect on net position. Also, governmental funds			
report the effect of premiums, discounts and the difference between the			
carrying value of refunded debt and the acquisition cost of refunded debt when			
debt is first issued. These amounts are deferred and amortized in the Statement			
of Activities.			
Bond principal retirements			750,000.00
District pension/OPEB contributions are reported as expenditures in the			
governmental funds when made. However, they are reported as deferred			
outflows of resources in the Statement of Net Position because the reported			
net pension/OPEB liability is measured a year before the District's report date.			
Pension/OPEB expense, which is the change in the net pension/OPEB liability			
adjusted for changes in deferred outflows and inflows of resources related			
to pensions/OPEB, is reported in the Statement of Activities.			
Pension expense	\$ 2,524,795.95		
OPEB expense	684,179.00		3,208,974.95
Some items reported in the Statement of Activities do not require the use of			
current financial resources and therefore are not reported as expenditures in			
governmental funds.			
Accrued interest on issuance of bonds			4,880.34
Change in net position of governmental activities (Exhibit "B")		\$	7,222,756.79
enange in net position of potential destricts (Exhibit 5)		<u> </u>	.,222,730.73

## SCREVEN COUNTY BOARD OF EDUCATION STATEMENT OF FIDUCIARY NET POSITION FIDUCIARY FUNDS JUNE 30, 2022

	_	CUSTODIAL FUNDS		
<u>ASSETS</u>				
Cash and Cash Equivalents	\$	2,935.76		
Investments		7,222.95		
Total Assets	\$	10,158.71		
NET POSITION				
Restricted				
Individuals, Organizations, and Other Governments	\$	10,158.71		

## SCREVEN COUNTY BOARD OF EDUCATION STATEMENT OF CHANGES IN FIDCUCIARY NET POSITION FIDUCIARY FUNDS YEAR ENDED JUNE 30, 2022

	 CUSTODIAL FUNDS	
ADDITIONS		
Miscellaneous	\$ 1,382.00	
<u>DEDUCTIONS</u>		
Other Deductions	 973.30	
Change in Net Position	408.70	
Net Position - Beginning	9,750.01	
Net Position - Ending	\$ 10,158.71	



#### NOTE 1: DESCRIPTION OF SCHOOL DISTRICT AND REPORTING ENTITY

### **Reporting Entity**

The Screven County Board of Education (School District) was established under the laws of the State of Georgia and operates under the guidance of a board elected by the voters and a Superintendent appointed by the Board. The School District is organized as a separate legal entity and has the power to levy taxes and issue bonds. Its budget is not subject to approval by any other entity. Accordingly, the School District is a primary government and consists of all the organizations that compose its legal entity.

#### NOTE 2: SUMMARY OF SIGNIFICANT ACCOUNTING POLICIES

The accompanying financial statements of the School District have been prepared in conformity with generally accepted accounting principles (GAAP) as prescribed by the Governmental Accounting Standards Board (GASB). GASB is the accepted standard-setting body for governmental accounting and financial reporting principles. The most significant of the School District's accounting policies are described below.

#### **Basis of Presentation**

The School District's basic financial statements are collectively comprised of the government-wide financial statements, fund financial statements and notes to the basic financial statements. The government-wide statements focus on the School District as a whole, while the fund financial statements focus on major funds. Each presentation provides valuable information that can be analyzed and compared between years and between governments to enhance the information's usefulness.

#### Government-Wide Statements:

The Statement of Net Position and the Statement of Activities display information about the financial activities of the overall School District, except for fiduciary activities. Eliminations have been made to minimize the double counting of internal activities. Governmental activities generally are financed through taxes, intergovernmental revenues, and other nonexchange transactions.

The Statement of Net Position presents the School District's non-fiduciary assets, deferred outflows of resources, deferred inflows of resources and liabilities, with the difference reported as net position. Net position is reported in three categories as follows:

- 1. **Net investment in capital assets** consists of the School District's total investment in capital assets, net of accumulated depreciation, and reduced by outstanding debt obligations related to those capital assets. To the extent debt has been incurred but not yet expended for capital assets, such amounts are not included as a component of net investment in capital assets.
- 2. **Restricted net position** consists of resources for which the School District is legally or contractually obligated to spend in accordance with restrictions imposed by external third parties or imposed by law through constitutional provisions or enabling legislation.
- Unrestricted net position consists of resources not meeting the definition of the two
  preceding categories. Unrestricted net position often has constraints on resources imposed by
  management which can be removed or modified.

The Statement of Activities presents a comparison between direct expenses and program revenues for each function of the School District's governmental activities.

Direct expenses are those that are specifically associated with a program or function and, therefore, are clearly identifiable to a particular function. Indirect expenses (expenses of the School District related to the administration and support of the School District's programs, such as office and maintenance personnel and accounting) are not allocated to programs.

Program revenues include (a) charges paid by the recipients of goods or services offered by the programs and (b) grants and contributions that are restricted to meeting the operational or capital requirements of a particular program. Revenues that are not classified as program revenues, including all taxes, are presented as general revenues.

#### Fund Financial Statements

The fund financial statements provide information about the School District's funds, including fiduciary funds. Eliminations have been made to minimize the double counting of internal activities. Separate financial statements are presented for governmental and fiduciary funds. The emphasis of fund financial statements is on major governmental funds, each displayed in a separate column.

The School District reports the following major governmental funds:

- The general fund is the School District's primary operating fund. It accounts for and reports all financial resources not accounted for and reported in another fund.
- The capital projects fund accounts for and reports financial resources including Education Special Purpose Local Option Sales Tax (ESPLOST) that are restricted, committed or assigned for capital outlay expenditures, including the acquisition or construction of capital facilities and other capital assets.
- The debt service fund accounts for and reports financial resources that are restricted, committed, or assigned including taxes (sales) legally restricted for the payment of general longterm principal and interest.

The School District reports the following fiduciary fund type:

 Custodial funds are used to report resources held by the School District in a purely custodial capacity.

### **Basis of Accounting**

The basis of accounting determines when transactions are reported on the financial statements. The government-wide and fiduciary fund financial statements are reported using the economic resources measurement focus and the accrual basis of accounting. Revenues are recorded when earned and expenses are recorded at the time liabilities are incurred, regardless of when the related cash flows take place. Nonexchange transactions, in which the School District gives (or receives) value without directly receiving (or giving) equal value in exchange, include property taxes, sales taxes, grants and donations. On an accrual basis, revenue from property taxes is recognized in the fiscal year for which the taxes are levied. Revenue from sales taxes is recognized in the fiscal year in which the underlying transaction (sale) takes place. Revenue from grants and donations is recognized in the fiscal year in which all eligibility requirements have been satisfied.

The School District uses funds to report on its financial position and the results of its operations. Fund accounting is designed to demonstrate legal compliance and to aid financial management by segregating transactions related to certain governmental functions or activities. A fund is a separate accounting entity with a self-balancing set of accounts.

Governmental funds are reported using the current financial resources measurement focus and the modified accrual basis of accounting. Under this method, revenues are recognized when measurable and available. The School District considers certain revenues reported in the governmental funds to be available if they are collected within 60 days after year-end. The School District considers all intergovernmental revenues to be available if they are collected within 120 days after year-end. Property taxes, sales taxes and interest are considered to be susceptible to accrual. Expenditures are recorded when the related fund liability is incurred, except for principal and interest on general long-term debt, which are recognized as expenditures to the extent they have matured. Capital asset acquisitions are reported as expenditures in governmental funds.

The School District funds certain programs by a combination of specific cost-reimbursement grants, categorical grants, and general revenues. Thus, when program costs are incurred, there are both restricted and unrestricted resources available to finance the program. It is the school district's policy to first apply grant resources to such programs, followed by cost-reimbursement grants, then general revenues.

#### **New Accounting Pronouncements**

In fiscal year 2022, the School District adopted Governmental Accounting Standards Board (GASB) Statement No. 87, *Leases*. The primary objective of this statement is to better meet the information needs of financial statement users by improving accounting and financial reporting for leases by governments. This Statement increases the usefulness of government's financial statements by requiring recognition of certain lease assets and liabilities for leases that previously were classified as operating leases and recognized as inflows of resources or outflows of resources based on the payment provisions of the contract. It establishes a single model for lease accounting based on the foundational principle that leases are financings of the right to use an underlying asset. The adoption of this statement did not have an impact on the School District's financial statements.

#### Cash and Cash Equivalents

Cash and cash equivalents consist of cash on hand, demand deposits, investments in the State of Georgia local government investment pool (Georgia Fund 1) and short-term investments with original maturities of three months or less from the date of acquisition in authorized financial institutions. Official Code of Georgia Annotated (O.C.G.A.) §45-8-14 authorizes the School District to deposit its funds in one or more solvent banks, insured Federal savings and loan associations or insured chartered building and loan associations.

#### **Investments**

The School District can invest its funds as permitted by O.C.G.A. §36-83-4. In selecting among options for investment or among institutional bids for deposits, the highest rate of return shall be the objective, given equivalent conditions of safety and liquidity.

Investments made by the School District in nonparticipating interest-earning contracts (such as certificates of deposit) and repurchase agreements are reported at cost. Participating interest-earning contracts and money market investments with a maturity at purchase of one year or less are reported at amortized cost. All other investments are reported at fair value.

For accounting purposes, certificates of deposit are classified as investments if they have an original maturity greater than three months when acquired.

#### **Receivables**

Receivables consist of amounts due from property and sales taxes, grant reimbursements due on Federal, State or other grants for expenditures made but not reimbursed and other receivables disclosed from information available. Receivables are recorded when either the asset or revenue recognition criteria has been met. Receivables recorded on the basic financial statements do not include any amounts which would necessitate the need for an allowance for uncollectible receivables.

#### **Inventories**

#### Food Inventories

On the basic financial statements, inventories of donated food commodities used in the preparation of meals are reported at their Federally assigned value and purchased foods inventories are reported at cost (calculated on the first-in, first-out basis). The School District uses the consumption method to account for inventories whereby donated food commodities are recorded as an asset and as revenue when received, and expenses/expenditures are recorded as the inventory items are used. Purchased foods are recorded as an asset when purchased and expenses/expenditures are recorded as the inventory items are used.

#### **Capital Assets**

On the government-wide financial statements, capital assets are recorded at cost where historical records are available and at estimated historical cost based on appraisals or deflated current replacement cost where no historical records exist. Donated capital assets are recorded at the acquisition value on the date donated. The cost of normal maintenance and repairs that do not add to the value of assets or materially extend the useful lives of the assets is not capitalized. The School District does not capitalize book collections or works of art.

Capital acquisition and construction are recorded as expenditures in the governmental fund financial statements at the time of purchase (including ancillary charges), and the related assets are reported as capital assets in the governmental activities column in the government-wide financial statements.

Depreciation is computed using the straight-line for all assets, except land, and is used to allocate the actual or estimated historical cost of capital assets over estimated useful lives.

Capitalization thresholds and estimated useful lives of capital assets reported in the government-wide statements are as follows:

	Capitalization Policy		Estimated Useful Life
Land	Δ	ny Amount	N/A
Land Improvements	\$	5,000.00	Up to 80 years
<b>Buildings and Improvements</b>	\$	5,000.00	25 to 80 years
Equipment	\$	5,000.00	4 to 14 years
Intangible Assets	\$	100,000.00	Determined on an individual basis
			based on the service capacity of
			the asset

#### **Deferred Outflows/Inflows of Resources**

In addition to assets, the statement of financial position will report a separate section for deferred outflows of resources. This separate financial statement element represents a consumption of resources that applies to a future period(s) and therefore will not be recognized as an outflow of resources (expense/expenditure) until then.

In addition to liabilities, the statement of financial position will report a separate section for deferred inflows of resources. This separate financial statement element represents an acquisition of resources that applies to a future period(s) and therefore will not be recognized as an inflow of resources (revenue) until that time.

## Long-Term Liabilities and Bond Discounts/Premiums

In the School District's government-wide financial statements, outstanding debt is reported as liabilities. Bond issuance costs are recognized as an outflow of resources in the fiscal year in which the bonds are issued.

In the governmental fund financial statements, the School District recognizes the proceeds of debt and premiums as other financing sources of the current period. Bond issuance costs are reported as debt service expenditures.

#### **Pensions**

For purposes of measuring the net pension liability, deferred outflows of resources and deferred inflows of resources related to pensions, and pension expense, information about the pension plan's fiduciary net position and additions to/deductions from the plan's fiduciary net position have been determined on the same basis as they are reported by the plan. For this purpose, benefit payments (including refunds of employee contributions) are recognized when due and payable in accordance with the benefit terms. Investments are reported at fair value.

## Post-Employment Benefits Other Than Pensions (OPEB)

For purposes of measuring the net OPEB liability, deferred outflows of resources and deferred inflows of resources related to OPEB, and OPEB expense, information about the fiduciary net position of the Georgia School Employees Post-Employment Benefit Fund (School OPEB Fund) and additions to/deductions from School OPEB Fund fiduciary net position have been determined on the same basis as they are reported by School OPEB Fund. For this purpose, benefit payments are recognized when due and payable in accordance with the benefit terms. Investments are reported at fair value.

#### **Fund Balances**

Fund balance for governmental funds is reported in classifications that comprise a hierarchy based primarily on the extent to which the government is bound to honor constraints on the specific purposes for which amounts in those funds can be spent.

The School District's fund balances are classified as follows:

**Nonspendable** consists of resources that cannot be spent either because they are in a nonspendable form or because they are legally or contractually required to be maintained intact.

**Restricted** consists of resources that can be used only for specific purposes pursuant constraints either (1) externally imposed by creditors, grantors, contributors, or laws and regulations of other governments or (2) imposed by law through constitutional provisions or enabling legislation.

**Committed** consists of resources that can be used only for specific purposes pursuant to constraints imposed by formal action of the Board. The Board is the School District's highest level of decision-making authority, and the formal action that is required to be taken to establish, modify, or rescind a fund balance commitment is a resolution approved by the Board. Committed fund balance also should incorporate contractual obligations to the extent that existing resources in the fund have been specifically committed for use in satisfying those contractual requirements.

**Assigned** consists of resources constrained by the School District's intent to be used for specific purposes but are neither restricted nor committed. The intent should be expressed by (1) the Board or (2) the budget or finance committee, or the Superintendent, or designee, to assign amounts to be used for specific purposes.

**Unassigned** consists of resources within the general fund not meeting the definition of any aforementioned category. The general fund should be the only fund that reports a positive unassigned fund balance amount. In other governmental funds, it may be necessary to report a negative unassigned fund balance.

## **Use of Estimates**

The preparation of the financial statements in conformity with accounting principles generally accepted in the United States requires management to make estimates and assumptions that affect the amounts reported in the financial statements and accompanying notes. Actual results may differ from those estimates.

## **Property Taxes**

The Screven County Board of Commissioners adopted the property tax levy for the 2021 tax digest year (calendar year) on September 14, 2021 (levy date) based on property values as of January 1, 2021. Taxes were due on December 20, 2021 (lien date). Taxes collected within the current fiscal year or within 60 days after year-end on the 2021 tax digest are reported as revenue in the governmental funds for fiscal year 2022. The Screven County Tax Commissioner bills and collects the property taxes for the School District, withholds 2.5% of taxes collected as a fee for tax collection and remits the balance of taxes collected to the School District. Property tax revenues, at the fund reporting level, during the fiscal year ended June 30, 2022, for maintenance and operations amounted to \$6,155,527.66.

The tax millage rate levied for the 2021 tax digest year (calendar year) for the School District was as follows (a mill equals \$1 per thousand dollars of assessed value):

**School Operations** 

15.00 mills

Additionally, Title Ad Valorem Tax revenues, at the fund reporting level, amounted to \$782,069.55 during fiscal year ended June 30, 2022.

#### Sales Taxes

Education Special Purpose Local Option Sales Tax (ESPLOST), at the fund reporting level, during the year amounted to \$1,740,546.39 and is to be used for capital outlay for educational purposes. This sales tax was authorized by local referendum and the sales tax must be re-authorized at least every five years.

#### **NOTE 3: BUDGETARY DATA**

The budget is a complete financial plan for the School District's fiscal year and is based upon careful estimates of expenditures together with probable funding sources. The budget is legally adopted each year for the general, debt service and capital projects funds. There is no statutory prohibition regarding over expenditure of the budget at any level. The budget for all governmental funds, except the various school activity (principal) accounts, is prepared and adopted by fund, function and object. The legal level of budgetary control was established by the Board at the aggregate fund level. The budget for the general fund was prepared in accordance with accounting principles generally accepted in the United States of America.

The budgetary process begins with the School District's administration presenting an initial budget for the Board's review. The administration makes revisions as necessary based on the Board's guidelines, and a tentative budget is approved. After approval of this tentative budget by the Board, such budget is advertised at least once in a newspaper of general circulation in the locality, as well as the School District's website. At the next regularly scheduled meeting of the Board after advertisement, the Board receives comments on the tentative budget, makes revisions as necessary and adopts a final budget. The approved budget is then submitted, in accordance with provisions of O.C.G.A. §20-2-167(c), to the Georgia Department of Education. The Board may increase or decrease the budget at any time during the year. All unexpended budget authority lapses at fiscal year-end.

See the General Fund Schedule of Revenues, Expenditures and Changes in Fund Balances – Budget to Actual in the Supplementary Information Section for a detail of any over/under expenditures during the fiscal year under review.

### NOTE 4: DEPOSITS AND CASH EQUIVALENTS

#### Collateralization of Deposits

O.C.G.A. § 45-8-12 provides that there shall not be on deposit at any time in any depository for a time longer than ten days a sum of money which has not been secured by surety bond, by guarantee of insurance, or by collateral. The aggregate of the face value of such surety bond and the market value of securities pledged shall be equal to not less than 110% of the public funds being secured after the deduction of the amount of deposit insurance. If a depository elects the pooled method (O.C.G.A. § 45-8-13.1) the aggregate of the market value of the securities pledged to secure a pool of public funds shall be not less than 110% of the daily pool balance.

Acceptable security for deposits consists of any one of or any combination of the following:

- (1) Surety bond signed by a surety company duly qualified and authorized to transact business within the State of Georgia,
- (2) Insurance on accounts provided by the Federal Deposit Insurance Corporation,
- (3) Bonds, bills, notes, certificates of indebtedness or other direct obligations of the United States or of the State of Georgia,
- (4) Bonds, bills, notes, certificates of indebtedness or other obligations of the counties or municipalities of the State of Georgia,
- (5) Bonds of any public authority created by the laws of the State of Georgia, providing that the statute that created the authority authorized the use of the bonds for this purpose,
- (6) Industrial revenue bonds and bonds of development authorities created by the laws of the State of Georgia, and
- (7) Bonds, bills, notes, certificates of indebtedness, or other obligations of a subsidiary corporation of the United States government, which are fully guaranteed by the United States government both as to principal and interest or debt obligations issued by or securities guaranteed by the Federal Land Bank, the Federal Home Loan Bank, the Federal Intermediate Credit Bank, the Central Bank for Cooperatives, the Farm Credit Banks, the Federal Home Loan Mortgage Association, and the Federal National Mortgage Association.

## Categorization of Deposits

Custodial credit risk is the risk that in the event of a bank failure, the School District's deposits may not be returned to it. The School District does not have a deposit policy for custodial credit risk. At June 30, 2022, the School District had deposits with a carrying amount of \$2,290,326.73, and a bank balance of \$3,615,373.09. The bank balances insured by Federal depository insurance were \$500,000.00 and the bank balances collateralized with securities held by the pledging financial institution's trust department or agent in the School District's name were \$3,115,373.09.

Reconciliation of cash and cash equivalents balances to carrying value of deposits:

Cash and cash equivalents		
Statement of Net Position	\$	16,364,178.30
Statement of Fiduciary Net Position	_	2,935.76
Total cash and cash equivalents		16,367,114.06
Add:		
Deposits with original maturity of three months or more reported as		530,722.44
investments		
Less:		
Investment pools reported as cash and cash equivalents		
Georgia Fund 1	_	14,607,509.77
Total carrying value of deposits - June 30, 2022	\$_	2,290,326.73

#### Categorization of Cash Equivalents

The School District reported cash equivalents of \$14,607,509.77 in Georgia Fund 1, a local government investment pool, which is included in the cash balances above. Georgia Fund 1 is not registered with the SEC as an investment company and does not operate in a manner consistent with the SEC's Rule 2a-7 of the Investment Company Act of 1940. The investment is valued at the pool's share price, \$1.00 per share, which approximates fair value. The pool is an AAAf rated investment pool by Standard and Poor's. The weighted average maturity of Georgia Fund 1 may not exceed 60 days. The weighted average maturity for Georgia Fund 1 on June 30, 2022 was 43 days.

Georgia Fund 1, administered by the State of Georgia, Office of the State Treasurer, is not required to be categorized since the School District did not own any specific identifiable securities in the pool. The investment policy of the State of Georgia, Office of the State Treasurer for the Georgia Fund 1, does not provide for investment in derivatives or similar investments. Additional information on the Georgia Fund 1 is disclosed in the State of Georgia Annual Comprehensive Financial Report, which is publicly available at https://sao.georgia.gov/statewide-reporting/acfr.

## **NOTE 5: CAPITAL ASSETS**

The following is a summary of changes in the capital assets for governmental activities during the fiscal year:

	_	Balances July 1, 2021		Increases	_	Decreases		Balances June 30, 2022
Governmental Activities								
Capital Assets,								
Not Being Depreciated:								
Land	\$_	1,075,974.23	\$_	-	\$_	-	. \$_	1,075,974.23
Capital Assets,								
Being Depreciated								
<b>Buildings and Improvements</b>		43,778,037.28		-		-		43,778,037.28
Equipment		6,556,796.09		750,689.18		407,281.00		6,900,204.27
Land Improvements		4,124,370.00		1,151,437.98		-		5,275,807.98
Less Accumulated								
Depreciation:								
<b>Buildings and Improvements</b>		16,801,142.97		923,697.95		-		17,724,840.92
Equipment		4,640,267.68		345,569.87		407,281.00		4,578,556.55
Land Improvements	_	3,416,617.08	_	150,153.81	_	-	_	3,566,770.89
Total Capital Assets,								
Being Depreciated, Net		29,601,175.64	_	482,705.53	_	-		30,083,881.17
Governmental Activities								
Capital Assets - Net	\$_	30,677,149.87	\$	482,705.53	\$_	-	\$	31,159,855.40
Current year depreciation expen	co by	, function is a	s fo	llower				
current year depreciation expen	se by	runction is as	5 10	nows.				
Instruction						\$	825	5,576.28
Support Services								
Pupil Services			\$	4,951.	24			
Improvements of Instr	uctio	nal Services		95.	79			
Educational Media Ser	vices			17,054.	59			
General Administration				21,158.	15			
School Administration				17,805.	35			
Maintenance and Operation of Plant				63,324.	09			
Student Transportatio	n Serv	vices		208,524.	62			
Other Support Service	S			186,301.	39		519	9,215.22
Food Services			_				74	1,630.13
						ė 1	110	1 421 62
						\$ <u> </u>	,415	9,421.63

### **NOTE 6: INTERFUND TRANSFERS**

Interfund transfers for the year ended June 30, 2022, consisted of the following:

	_	Transfers From
		Debt Service
Transfers to	_	Fund
Capital Projects Fund	\$_	166,429.70

Transfers are used to move funds remaining in the debt service fund after the retirement of debt back to the capital projects fund as supplemental funding source for capital construction projects.

#### **NOTE 7: LONG-TERM LIABILITIES**

The changes in long-term liabilities during the fiscal year for governmental activities were as follows:

	Governmental Activities									
	Balance	Balance Due Within								
	July 1, 2021 Additions Deductions	June 30, 2022 One Year								
General Obligation (G.O.) Bonds	\$ 750,000.00 \$ - \$ 750,000.00	\$\$								

## **General Obligation Debt Outstanding**

The School District's bonded debt consists of general obligation bonds that are generally noncallable with interest payable semiannually. Bond proceeds primarily pay for acquiring or constructing capital facilities. The School District repays general obligation bonds from voter-approved property taxes. General obligation bonds are direct obligations and pledge the full faith and credit of the School District.

The School District had no unused line of credit or outstanding notes from direct borrowings and direct placements related to governmental activities as of June 30, 2022. In the event the entity is unable to make the principal and interest payments using proceeds from the Education Special Purpose Local Option Sales Tax (ESPLOST), the debt will be satisfied from a direct annual ad valorem tax levied upon all taxable property within the School District. Additional security is provided by the State of Georgia Intercept Program which allows for state appropriations entitled to the School District to be transferred to the Debt Service Account Custodian for the payment of debt.

#### **NOTE 8: RISK MANAGEMENT**

#### Insurance

The School District is exposed to various risks of loss related to torts; theft of, damage to and destruction of assets; errors or omissions; job related illness or injuries to employees; and natural disasters.

## Georgia School Boards Association Risk Management Fund

The School District participates in the Georgia School Boards Association Risk Management Fund (the Fund), a public entity risk pool organized on August 1, 1994, to develop and administer a plan to reduce risk of loss on account of general liability, motor vehicle liability, errors and omissions liability, cyber risk and property damage, including safety engineering and other loss prevention and control techniques, and to administer the Fund including the processing and defense of claims brought against members of the Fund. The School District pays an annual contribution to the Fund for coverage. Reinsurance is provided to the Fund through agreements by the Fund with insurance companies according to their specialty for property (including coverage for flood and earthquake), machinery breakdown, general liability, errors and omissions, crime, cyber risk and automobile risks. Reinsurance limits and retentions vary by line of coverage.

## Workers' Compensation

## Georgia School Boards Association Workers' Compensation Fund

The School District participates in the Georgia School Boards Association Workers' Compensation Fund (the Fund), a public entity risk pool organized on July 1, 1992, to develop, implement, and administer a program to reduce the risk of loss from employee accidents. The School District pays an annual contribution to the Fund for coverage. The Fund provides statutory limits of coverage for Workers' Compensation coverage and a \$2,000,000 limit per occurrence for Employers' Liability coverage. Excess insurance coverage is provided through an agreement between the Fund and the Safety National Casualty Corporation to limit the Fund's exposure to large losses.

## **Unemployment Compensation**

The School District is self-insured with regard to unemployment compensation claims. A premium is charged when needed by the general fund to each user program on the basis of the percentage of that fund's payroll to total payroll in order to cover estimated claims budgeted by management based on known claims and prior experience. The School District accounts for claims with expenses/expenditures and liability being reported when it is probable that a loss has occurred, and the amount of that loss can be reasonably estimated.

Changes in the unemployment compensation claims liability during the last two fiscal years are as follows:

		Beginning		Claims and		
		of Year		Changes in	Claims	End of Year
	_	Liability	_	Estimates	Paid	Liability
	•			_		
2021	\$	-	\$	2,600.26	\$ 2,600.26	\$ 
2022	\$	-	\$	406.15	\$ 406.15	\$ -

## NOTE 9: FUND BALANCE CLASSIFICATION DETAILS

The School District's financial statements include the following amounts presented in the aggregate at June 30, 2022:

Nonspendable				
Inventories			\$	63,700.01
Restricted				
Bus Replacement	\$	20,788.00		
Continuation of Federal Programs		773,958.66		
Capital Projects		2,669,075.16		
Debt Service	_	212.07	_	3,464,033.89
Assigned				
School Activity Accounts				272,667.48
Unassigned			_	13,836,863.94
Fund Balance, June 30, 2022			\$	17,637,265.32

When multiple categories of fund balance are available for an expenditure, the School District will start with the most restricted category and spend those funds first before moving down to the next category with available funds.

It is the goal of the School District to achieve and maintain a committed, assigned, and unassigned fund balance in the general fund at fiscal year-end of not less than 13% of expenditures, not to exceed 15% of the total budget of the subsequent fiscal year, in compliance with O.C.G.A. § 20-2-167(a)5. If the unassigned fund balance at fiscal year-end falls below the goal, the School District shall develop a restoration plan to achieve and maintain the minimum fund balance.

#### NOTE 10: SIGNIFICANT CONTINGENT LIABILITIES

#### **Federal Grants**

Amounts received or receivable principally from the Federal government are subject to audit and review by grantor agencies. This could result in requests for reimbursement to the grantor agency for any costs which are disallowed under grant terms. Any disallowances resulting from the grantor audit may become a liability of the School District. However, the School District believes that such disallowances, if any, will be immaterial to its overall financial position.

#### NOTE 11: OTHER POST-EMPLOYMENT BENEFITS (OPEB)

### Georgia School Personnel Post-Employment Health Benefit Fund

**Plan Description:** Certified teachers and non-certified public school employees of the School District as defined in §20-2-875 of the Official Code of Georgia Annotated (O.C.G.A.) are provided OPEB through the School OPEB Fund — a cost-sharing multiple-employer defined benefit post-employment healthcare plan, reported as an employee trust fund and administered by a Board of Community Health (Board). Title 20 of the O.C.G.A. assigns the authority to establish and amend the benefit terms of the group health plan to the Board.

Benefits Provided: The School OPEB Fund provides healthcare benefits for retirees and their dependents due under the group health plan for public school teachers, including librarians, other certified employees of public schools, regional educational service agencies and non-certified public school employees. Retiree medical eligibility is attained when an employee retires and is immediately eligible to draw a retirement annuity from Employees' Retirement System (ERS), Georgia Judicial Retirement System (JRS), Legislative Retirement System (LRS), Teachers Retirement System (TRS) or Public School Employees Retirement System (PSERS). If elected, dependent coverage starts on the same day as retiree coverage. Medicare-eligible retirees are offered Standard and Premium Medicare Advantage plan options. Non-Medicare eligible retiree plan options include Health Reimbursement Arrangement (HRA), Health Maintenance Organization (HMO) and a High Deductible Health Plan (HDHP). The School OPEB Fund also pays for administrative expenses of the fund. By law, no other use of the assets of the School OPEB Fund is permitted.

**Contributions:** As established by the Board, the School OPEB Fund is substantially funded on a payas-you-go basis; that is, annual cost of providing benefits will be financed in the same year as claims occur. Contributions to the School OPEB Fund from the School District were \$503,998.00 for the year ended June 30, 2022. Active employees are not required to contribute to the School OPEB Fund.

## OPEB Liabilities, OPEB Expense, and Deferred Outflows of Resources and Deferred Inflows of Resources Related to OPEB

At June 30, 2022, the School District reported a liability of \$14,912,100.00 for its proportionate share of the net OPEB liability. The net OPEB liability was measured as of June 30, 2021. The total OPEB liability used to calculate the net OPEB liability was based on an actuarial valuation as of June 30, 2020. An expected total OPEB liability as of June 30, 2021 was determined using standard roll-forward techniques. The School District's proportion of the net OPEB liability was actuarially determined based on employer contributions during the fiscal year ended June 30, 2021. At June 30, 2021, the School District's proportion was 0.137682%, which was a decrease of 0.000708% from its proportion measured as of June 30, 2020.

For the year ended June 30, 2022, the School District recognized OPEB expense of (\$180,357.00). At June 30, 2022, the School District reported deferred outflows of resources and deferred inflows of resources related to OPEB from the following sources:

	_	ОРЕВ					
		Deferred		Deferred			
		Outflows of		Inflows of			
	_	Resources		Resources			
Differences between expected and actual	\$		\$	6 909 917 00			
experience	Ş	-	Ş	6,808,817.00			
Changes of assumptions		2,730,636.00		1,216,818.00			
Net difference between projected and actual earnings on OPEB plan investments		_		23,646.00			
carrings on or LD plan investments				23,040.00			
Changes in proportion and differences between School District contributions and proportionate share of contributions		76,945.00		362,904.00			
School District contributions subsequent to the measurement date	<del>-</del>	503,998.00		<u>-</u>			
Total	\$_	3,311,579.00	\$	8,412,185.00			

School District contributions subsequent to the measurement date are reported as deferred outflows of resources and will be recognized as a reduction of the net OPEB liability in the year ended June 30, 2023. Other amounts reported as deferred outflows of resources and deferred inflows of resources related to OPEB will be recognized in OPEB expense as follows:

Year Ended June 30:	OPEB
2023	\$ (1,467,392.00)
2024	\$ (1,330,140.00)
2025	\$ (978,991.00)
2026	\$ (705,520.00)
2027	\$ (868,472.00)
Thereafter	\$ (254,089.00)

**Actuarial assumptions:** The total OPEB liability as of June 30, 2021 was determined by an actuarial valuation as of June 30, 2020 using the following actuarial assumptions and other inputs, applied to all periods included in the measurement and rolled forward to the measurement date of June 30, 2021:

#### **OPEB**:

Inflation	2.50%
Salary increases	3.00% - 8.75%, including inflation
Long-term expected rate of return	7.00%, compounded annually, net of investment expense, and including inflation
Healthcare cost trend rate	
Pre-Medicare Eligible	6.75%
Medicare Eligible	5.13%
Ultimate trend rate	
Pre-Medicare Eligible	4.50%
Medicare Eligible	4.50%
Year of Ultimate trend rate	
Pre-Medicare Eligible	2029
Medicare Eligible	2023

Mortality rates were based on the Pub-2010 Mortality Tables for Males or Females, as appropriate, as follows:

- For TRS members: Post-retirement mortality rates for service retirements and beneficiaries were based on the Pub-2010 Teachers Headcount Weighted Below Median Healthy Retiree mortality table (ages set forward one year and adjusted 106%) with the MP-2019 Projection scale applied generationally. The rates of improvement were reduced by 20% for all years prior to the ultimate rate. Post-retirement mortality rates for disability retirements were based on the Pub-2010 Teachers Mortality Table for Disabled Retirees (ages set forward one year and adjusted 106%) with the MP- 2019 Projection scale applied generationally. The rates of improvement were reduced by 20% for all years prior to the ultimate rate. The Pub-2010 Teachers Headcount Weighted Below Median Employee mortality table with ages set forward one year and adjusted 106% was used for death prior to retirement. Future improvement in mortality rates was assumed using the MP-2019 projection scale generationally. These rates of improvement were reduced by 20% for all years prior to the ultimate rate.
- For PSERS members: Pre-retirement mortality rates were based on the Pub-2010 General Employee Mortality Table, with no adjustment, with the MP-2019 Projections scale applied generationally. Post-retirement mortality rates for service retirements were based on the Pub-2010 General Healthy Annuitant Mortality Table (ages set forward one year and adjusted 105% for males and 108% for females) with the MP-2019 Projection scale applied generationally. Post-retirement mortality rates for disability retirements were based on the Pub-2010 General Disabled Mortality Table (ages set back three years for males and adjusted 103% for males and 106% for females) with the MP-2019 Projections scaled applied

generationally. Post-retirement mortality rates for beneficiaries were based on the Pub-2010 General Contingent Survivor Mortality Table (ages set forward two years and adjust 106% for males and 158% for females) with the MP-2019 Project scale applied generationally.

The actuarial assumptions used in the June 30, 2020 valuation were based on the results of an actuarial experience study for the pension systems, which covered the five-year period ending June 30, 2018, with the exception of the assumed annual rate of inflation with changed from 2.75% to 2.50%, effective with the June 30, 2018 valuation.

The remaining actuarial assumptions (e.g., initial per capita costs, health care cost trends, rate of plan participation, rates of plan election, etc.) used in the June 30, 2020 valuation were based on a review of recent plan experience done concurrently with the June 30, 2020 valuation.

Projection of benefits for financial reporting purposes are based on the substantive plan (the plan as understood by the employer and plan members) and include the types of benefits provided at the time of each valuation and the historical pattern of sharing of benefit costs between the employer and plan members to that point. The actuarial methods and assumptions used include techniques that are designed to reduce the effects of short-term volatility in actuarial accrued liabilities and the actuarial value of assets, consistent with the long-term perspective of the calculation.

The long-term expected rate of return on OPEB plan investments was determined using a log-normal distribution analysis in which best-estimate ranges of expected future real rates of return (expected nominal returns, net of investment expense and the assumed rate of inflation) are developed for each major asset class. These ranges are combined to produce the long-term expected rate of return by weighting the expected future real rates of return by the target asset allocation percentage and by adding expected inflation. The target allocation and best estimates of arithmetic real rates of return for each major asset class are summarized in the following table:

Asset class	Target allocation	Long-Term Expected Real Rate of Return*			
Fixed income	30.00%	0.14%			
Equities	70.00%	9.20%			
Total	100.00%				

<sup>\*</sup>Net of Inflation

**Discount Rate:** In order to measure the total OPEB liability for the School OPEB Fund, a single equivalent interest rate of 2.20% was used as the discount rate, as compared with last year's rate of 2.22%. This is comprised mainly of the yield or index rate for 20-year tax-exempt general obligation bonds with an average rating of AA or higher (2.16% per the Municipal Bond Index Rate). The projection of cash flows used to determine the discount rate assumed that contributions from members and from the employers will be made at the current level as averaged over the last five years, adjusted for annual projected changes in headcount. Projected future benefit payments for all current plan members were projected through 2145.

Sensitivity of the School District's Proportionate Share of the Net OPEB Liability to Changes in the Discount Rate: The following presents the School District's proportionate share of the net OPEB liability calculated using the discount rate of 2.20%, as well as what the School District's proportionate share of the net OPEB liability would be if it were calculated using a discount rate that is 1-percentage-point lower (1.20%) or 1-percentage-point higher (3.20%) than the current discount rate:

	1% Decrease		Current Discount Rate	1% Increase	
	 (1.20%)	. <u> </u>	(2.20%)	 (3.20%)	
School District's Proportionate Share of					
the Net OPEB Liability	\$ 17,047,874.00	\$	14,912,100.00	\$ 13,124,254.00	

Sensitivity of the School District's Proportionate Share of the Net OPEB Liability to Changes in the Healthcare Cost Trend Rates: The following presents the School District's proportionate share of the net OPEB liability, as well as what the School District's proportionate share of the net OPEB liability would be if it were calculated using healthcare cost trend rates that are 1-percentage-point lower or 1-percentage-point higher than the current healthcare cost trend rates:

		Current Healthcare Cost						
	_	1% Decrease	. <u> </u>	Trend Rate	1% Increase			
School District's Proportionate Share of								
the Net OPEB Liability	\$	12,653,495.00	\$	14,912,100.00 \$	17,735,533.0	0		

**OPEB Plan Fiduciary Net Position:** Detailed information about the OPEB plan's fiduciary net position is available in the Annual Comprehensive Financial Report, which is publicly available at <a href="https://sao.georgia.gov/statewide-reporting/acfr">https://sao.georgia.gov/statewide-reporting/acfr</a>.

#### **NOTE 12: RETIREMENT PLANS**

The School District participates in various retirement plans administered by the State of Georgia, as further explained below.

## **Teachers Retirement System of Georgia (TRS)**

**Plan Description:** All teachers of the School District as defined in O.C.G.A §47-3-60 and certain other support personnel as defined by O.C.G.A §47-3-63 are provided a pension through the Teachers Retirement System of Georgia (TRS). TRS, a cost-sharing multiple-employer defined benefit pension plan, is administered by the TRS Board of Trustees (TRS Board). Title 47 of the O.C.G.A. assigns the authority to establish and amend the benefit provisions to the State Legislature. The Teachers Retirement System of Georgia issues a publicly available separate financial report that can be obtained at <a href="https://www.trsga.com/publications">www.trsga.com/publications</a>.

**Benefits Provided:** TRS provides service retirement, disability retirement, and death benefits. Normal retirement benefits are determined as 2% of the average of the employee's two highest paid consecutive years of service, multiplied by the number of years of creditable service up to 40 years. An employee is eligible for normal service retirement after 30 years of creditable service, regardless of age, or after 10 years of service and attainment of age 60. Ten years of service is required for disability and death benefits eligibility. Disability benefits are based on the employee's creditable service and

compensation up to the time of disability. Death benefits equal the amount that would be payable to the employee's beneficiary had the employee retired on the date of death. Death benefits are based on the employee's creditable service and compensation up to the date of death.

**Contributions:** Per Title 47 of the O.C.G.A., contribution requirements of active employees and participating employers, as actuarially determined, are established and may be amended by the TRS Board. Contributions are expected to finance the costs of benefits earned by employees during the year, with an additional amount to finance any unfunded accrued liability. Employees were required to contribute 6.00% of their annual pay during fiscal year 2022. The School District's contractually required contribution rate for the year ended June 30, 2022 was 19.81% of annual School District payroll. For the current fiscal year, employer contributions to the pension plan were \$2,687,290.00 from the School District.

# **Public School Employees Retirement System (PSERS)**

**Plan Description:** PSERS is a cost-sharing multiple-employer defined benefit pension plan established by the Georgia General Assembly in 1969 for the purpose of providing retirement allowances for public school employees who are not eligible for membership in the Teachers Retirement System of Georgia. The ERS Board of Trustees, plus two additional trustees, administers PSERS. Title 47 of the O.C.G.A. assigns the authority to establish and amend the benefit provisions to the State Legislature. PSERS issues a publicly available financial report that can be obtained at <a href="https://www.ers.ga.gov/financials">www.ers.ga.gov/financials</a>.

**Benefits Provided:** A member may retire and elect to receive normal monthly retirement benefits after completion of ten years of creditable service and attainment of age 65. A member may choose to receive reduced benefits after age 60 and upon completion of ten years of service.

Upon retirement, the member will receive a monthly benefit of \$15.50, multiplied by the number of years of creditable service. Death and disability benefits are also available through PSERS. Additionally, PSERS may make periodic cost-of-living adjustments to the monthly benefits. Upon termination of employment, member contributions with accumulated interest are refundable upon request by the member. However, if an otherwise vested member terminates and withdraws his/her member contribution, the member forfeits all rights to retirement benefits.

**Contributions:** The general assembly makes an annual appropriation to cover the employer contribution to PSERS on behalf of local school employees (bus drivers, cafeteria workers, and maintenance staff). The annual employer contribution required by statute is actuarially determined and paid directly to PSERS by the State Treasurer in accordance with O.C.G.A. §47-4-29(a) and 60(b). Contributions are expected to finance the costs of benefits earned by employees during the year, with an additional amount to finance any unfunded accrued liability.

Individuals who became members prior to July 1, 2012 contribute \$4 per month for nine months each fiscal year. Individuals who became members on or after July 1, 2012 contribute \$10 per month for nine months each fiscal year. The State of Georgia, although not the employer of PSERS members, is required by statute to make employer contributions actuarially determined and approved and certified by the PSERS Board of Trustees. The current fiscal year contribution was \$53,311.00.

# Pension Liabilities, Pension Expense, and Deferred Outflows of Resources and Deferred Inflows of Resources Related to Pensions

At June 30, 2022, the School District reported a liability of \$9,154,946.00 for its proportionate share of the net pension liability for TRS.

The net pension liability for TRS was measured as of June 30, 2021. The total pension liability used to calculate the net pension liability was based on an actuarial valuation as of June 30, 2020. An expected total pension liability as of June 30, 2021 was determined using standard roll-forward techniques. The School District's proportion of the net pension liability was based on contributions to TRS during the fiscal year ended June 30, 2021.

At June 30, 2021, the School District's TRS proportion was 0.103512%, which was a decrease of 0.001972% from its proportion measured as of June 30, 2020.

At June 30, 2022, the School District did not have a PSERS liability for a proportionate share of the net pension liability because of a Special Funding Situation with the State of Georgia, which is responsible for the net pension liability of the plan. The amount of the State's proportionate share of the net pension liability associated with the School District is \$39,531.00.

The PSERS net pension liability was measured as of June 30, 2021. The total pension liability used to calculate the net pension liability was based on an actuarial valuation as of June 30, 2020. An expected total pension liability as of June 30, 2021 was determined using standard roll-forward techniques. The State's proportion of the net pension liability associated with the School District was based on actuarially determined contributions paid by the State during the fiscal year ended June 30, 2021.

For the year ended June 30, 2022, the School District recognized pension expense of \$162,509.00 for TRS and \$416.00 for PSERS and revenue of \$416.00 for PSERS. The revenue is support provided by the State of Georgia.

At June 30, 2022, the School District reported deferred outflows of resources and deferred inflows of resources related to pensions from the following sources:

	_	TRS				
		Deferred		Deferred		
		Outflows of		Inflows of		
		Resources	_	Resources		
Differences between expected and actual experience	\$	2,184,661.00	\$	-		
Changes of assumptions		1,771,910.00		-		
Net difference between projected and actual earnings on pension plan investments		-		13,391,100.00		
Changes in proportion and differences between School District contributions and proportionate share of contributions		70,819.00		435,931.00		
School District contributions subsequent to the measurement date	-	2,687,290.00		<u>-</u>		
Total	\$	6,714,680.00	\$	13,827,031.00		

The School District contributions subsequent to the measurement date for TRS are reported as deferred outflows of resources and will be recognized as a reduction of the net pension liability in the year ended June 30, 2023. Other amounts reported as deferred outflows of resources and deferred inflows of resources related to pensions will be recognized in pension expense as follows:

Year Ended June 30:	TRS				
2023	\$	(1,890,895.00)			
2024	\$	(1,841,079.00)			
2025	\$	(2,706,975.00)			
2026	\$	(3,360,692.00)			

**Actuarial Assumptions:** The total pension liability as of June 30, 2021 was determined by an actuarial valuation as of June 30, 2020, using the following actuarial assumptions, applied to all periods included in the measurement:

# Teachers Retirement System:

Inflation 2.50%

Salary increases 3.00% – 8.75%, average, including inflation

Investment rate of return 7.25%, net of pension plan investment expense,

including inflation

Post-retirement benefit increases 1.50% semi-annually

Post-retirement mortality rates for service retirements and beneficiaries were based on the Pub-2010 Teachers Headcount Weighted Below Median Healthy Retiree mortality table (ages set forward one year and adjusted 106%) with the MP-2019 Projection scale applied generationally. The rates of improvement were reduced by 20% for all years prior to the ultimate rate. Post-retirement mortality rates for disability retirements were based on the Pub-2010 Teachers Mortality Table for Disabled Retirees (ages set forward one year and adjusted 106%) with the MP-2019 Projection scale applied generationally. The rates of improvement were reduced by 20% for all years prior to the ultimate rate. The Pub-2010 Teachers Headcount Weighted Below Median Employee mortality table with ages set forward one year and adjusted 106% as used for death prior to retirement. Future improvement in mortality rates was assumed using the MP-2019 projection scale generationally. These rates of improvement were reduced by 20% for all years prior to the ultimate rate.

The actuarial assumptions used in the June 30, 2020 valuation were based on the results of an actuarial experience study for the period July 1, 2013 – June 30, 2018.

# Public School Employees Retirement System:

Inflation 2.50% Salary increases N/A

Investment rate of return 7.00%, net of pension plan investment expense,

including inflation

Post-retirement benefit increases 1.50% semi-annually

Mortality rates are as follows:

- The Pub-2010 General Employee Table, with no adjustments, projected generationally with the MP-2019 scale is used for both males and females while in active service.
- The Pub-2010 Family of Tables projected generationally with the MP-2019 Scale and with further adjustments are used for post-retirement mortality assumptions as follows:

Participant Type	Membership Table	Set Forward (+) / Setback (-)	Adjustment to Rates		
Service Retirees	General Healthy Below - Median Annuitant	Male: +2; Female: +2	Male: 101%; Female: 103%		
Disability Retirees	General Disabled	Male: -3; Female: 0	Male: 103%; Female: 106%		
Beneficiaries	General Below - Median Contingent Survivors	Male: +2; Female: +2	Male: 104%; Female: 99%		

The actuarial assumptions used in the June 30, 2020 valuation were based on the results of an actuarial experience study for the period July 1, 2014 – June 30, 2019.

The long-term expected rate of return on TRS and PSERS pension plan investments was determined using a log-normal distribution analysis in which best-estimate ranges of expected future real rates of return (expected returns, net of pension plan investment expense and inflation) are developed for each major asset class. These ranges are combined to produce the long-term expected rate of return by weighting the expected future real rates of return by the target asset allocation percentage and by adding expected inflation. The target allocation and estimates of arithmetic real rates of return for each major asset class are summarized in the following table:

	TRS	Long-term	PSERS	Long-term
	Target	expected real	Target	expected real
Asset class	allocation	rate of return*	allocation	rate of return*
Fixed income	30.00%	(0.80)%	30.00%	(1.50)%
Domestic large stocks	46.30%	9.30%	46.40%	9.20%
Domestic small stocks	1.20%	13.30%	1.10%	13.40%
International developed market stocks	11.50%	9.30%	11.70%	9.20%
International emerging market stocks	6.00%	11.30%	5.80%	10.40%
Alternative	5.00%	10.60%	5.00%	10.60%
Total =	100.00%		100.00%	

<sup>\*</sup> Rates shown are net of inflation

**Discount Rate:** The discount rate used to measure the total TRS pension liability was 7.25%. The discount rate used to measure the total PSERS pension liability was 7.00%. The projection of cash flows used to determine the discount rate assumed that plan member contributions will be made at the current contribution rate and that employer and nonemployer contributions will be made at rates equal to the difference between actuarially determined contribution rates and the member rate. Based on those assumptions, the TRS and PSERS pension plans' fiduciary net position were projected to be available to make all projected future benefit payments of current plan members. Therefore, the long-term expected rate of return on pension plan investments was applied to all periods of projected benefit payments to determine the total pension liability.


Sensitivity of the School District's Proportionate Share of the Net Pension Liability to Changes in the Discount Rate: The following presents the School District's proportionate share of the net pension liability calculated using the discount rate of 7.25% as well as what the School District's proportionate share of the net pension liability would be if it were calculated using a discount rate that is 1-percentage-point lower (6.25%) or 1-percentage-point higher (8.25%) than the current rate:

Teachers Retirement System:		1% Decrease		Current Discount Rate	1% Increase	
	_	(6.25%)		(7.25%)	(8.25%)	
School District's proportionate share of the						
net pension liability	\$	24,660,999.00	\$	9,154,946.00	\$ (3,551,194.00)	

**Pension Plan Fiduciary Net Position:** Detailed information about the pension plan's fiduciary net position is available in the separately issued TRS and PSERS financial report which is publicly available at <a href="https://www.trsga.com/publications">www.trsga.com/publications</a> and <a href="https://www.ers.ga.gov/financials">http://www.ers.ga.gov/financials</a>.

# **NOTE 13: TAX ABATEMENTS**

The School District property tax revenues were reduced by \$59,346.78 under agreements entered into by Norman W. Fries, Inc. d/b/a Claxton Poultry Farms.



# SCREVEN COUNTY BOARD OF EDUCATION REQUIRED SUPPLEMENTARY INFORMATION SCHEDULE OF PROPORTIONATE SHARE OF THE NET PENSION LIABILITY TEACHERS RETIREMENT SYSTEM OF GEORGIA

For the Year Ended June 30	School District's proportion of the Net Pension Liability (NPL)	school District's oportionate share of the NPL	prop of th	ate of Georgia's cortionate share e NPL associated with the School District		Total		Total		chool District's overed payroll	School District's proportionate share of the NPL as a percentage of its covered payroll	Plan fiduciary net position as a percentage of the total pension liability
2022	0.103512%	\$ 9,154,946.00	\$	-	\$	9,154,946.00	\$	13,467,777.62	67.98%	92.03%		
2021	0.105484%	\$ 25,552,353.00	\$	-	\$	25,552,353.00	\$	13,609,858.95	187.75%	77.01%		
2020	0.106386%	\$ 22,875,867.00	\$	-	\$	22,875,867.00	\$	12,983,396.02	176.19%	78.56%		
2019	0.105380%	\$ 19,560,785.00	\$	-	\$	19,560,785.00	\$	12,570,852.72	155.60%	80.27%		
2018	0.105899%	\$ 19,681,655.00	\$	-	\$	19,681,655.00	\$	12,164,897.63	161.79%	79.33%		
2017	0.108000%	\$ 22,281,604.00	\$	-	\$	22,281,604.00	\$	11,842,866.41	188.14%	76.06%		
2016	0.111732%	\$ 17,010,088.00	\$	-	\$	17,010,088.00	\$	11,799,715.59	144.16%	81.44%		
2015	0.116329%	\$ 14,696,635.00	\$	-	\$	14,696,635.00	\$	11,867,913.60	123.84%	84.03%		

# SCREVEN COUNTY BOARD OF EDUCATION REQUIRED SUPPLEMENTARY INFORMATION SCHEDULE OF CONTRIBUTIONS TEACHERS RETIREMENT SYSTEM OF GEORGIA

For the Year Ended June 30	Contractually required contribution					ntribution deficiency (excess)	Schoo	ol District's covered payroll	Contribution as a percentage of covered payroll	
2022	\$	2,687,290.00	\$	2,687,290.00	\$	-	\$	13,565,802.10	19.81%	
2021	\$	2,566,955.05	\$	2,566,955.05	\$	-	\$	13,467,777.62	19.06%	
2020	\$	2,877,126.25	\$	2,877,126.25	\$	-	\$	13,609,858.95	21.14%	
2019	\$	2,713,532.09	\$	2,713,532.09	\$	-	\$	12,983,396.02	20.90%	
2018	\$	2,113,160.34	\$	2,113,160.34	\$	-	\$	12,570,852.72	16.81%	
2017	\$	1,735,931.38	\$	1,735,931.38	\$	-	\$	12,164,897.63	14.27%	
2016	\$	1,690,038.80	\$	1,690,038.80	\$	-	\$	11,842,866.41	14.27%	
2015	\$	1,551,663.00	\$	1,551,663.00	\$	=	\$	11,799,715.59	13.15%	
2014	\$	1,457,379.79	\$	1,457,379.79	\$	-	\$	11,867,913.60	12.28%	
2013	\$	1,357,276.35	\$	1,357,276.35	\$	-	\$	11,895,498.25	11.41%	

# SCREVEN COUNTY BOARD OF EDUCATION REQUIRED SUPPLEMENTARY INFORMATION SCHEDULE OF PROPORTIONATE SHARE OF THE NET PENSION LIABILITY PUBLIC SCHOOL EMPLOYEES RETIREMENT SYSTEM OF GEORGIA

For the Year Ended June 30	School District's proportion of the Net Pension Liability (NPL)	chool District's portionate share of the NPL	prop the	State of Georgia's proportionate share of the NPL associated with the School District		Total		hool District's vered payroll	School District's proportionate share of the NPL as a percentage of its covered payroll	Plan fiduciary net position as a percentage of the total pension liability
2022	0.00%	\$ -	\$	39,531.00	\$	39,531.00	\$	612,491.71	N/A	98.00%
2021	0.00%	\$ -	\$	269,265.00	\$	269,265.00	\$	651,609.99	N/A	84.45%
2020	0.00%	\$ -	\$	286,319.00	\$	286,319.00	\$	670,114.44	N/A	85.02%
2019	0.00%	\$ -	\$	298,394.00	\$	298,394.00	\$	717,925.76	N/A	85.26%
2018	0.00%	\$ -	\$	261,394.00	\$	261,394.00	\$	700,348.50	N/A	85.69%
2017	0.00%	\$ -	\$	367,668.00	\$	367,668.00	\$	711,740.27	N/A	81.00%
2016	0.00%	\$ -	\$	242,736.00	\$	242,736.00	\$	720,858.86	N/A	87.00%
2015	0.00%	\$ -	\$	218,659.00	\$	218,659.00	\$	728,878.41	N/A	88.29%

# SCREVEN COUNTY BOARD OF EDUCATION REQUIRED SUPPLEMENTARY INFORMATION SCHEDULE OF PROPORTIONATE SHARE OF THE NET OPEB LIABILITY SCHOOL OPEB FUND

For the Year Ended June 30	School District's proportion of the Net OPEB Liability (NOL)	School District's proportionate share of the NOL		State of Georgia's proportionate share of the NOL associated with the School District		Total		chool District's vered-employee payroll	School District's proportionate share of the NOL as a percentage of its covered-employee payroll	Plan fiduciary net position as a percentage of the total OPEB liability
2022	0.137682%	\$ 14,912,100.00	\$	-	\$	14,912,100.00	\$	12,107,612.00	123.16%	6.14%
2021	0.138390%	\$ 20,326,268.00	\$	-	\$	20,326,268.00	\$	11,352,391.00	179.05%	3.99%
2020	0.140185%	\$ 17,203,707.00	\$	-	\$	17,203,707.00	\$	10,880,839.00	158.11%	4.63%
2019	0.139765%	\$ 17,763,703.00	\$	-	\$	17,763,703.00	\$	10,574,802.00	167.98%	2.93%
2018	0.139034%	\$ 19,534,221.00	\$	-	\$	19,534,221.00	\$	10,411,092.00	187.63%	1.61%

### SCREVEN COUNTY BOARD OF EDUCATION REQUIRED SUPPLEMENTARY INFORMATION SCHEDULE OF CONTRIBUTIONS SCHOOL OPEB FUND

For the Year Ended Contractually required June 30 contribution		butions in relation to the ontractually required contribution	Cont	ribution deficiency (excess)	-	chool District's vered-employee payroll	Contribution as a percentage of covered- employee payroll	
2022	\$	503,998.00	\$ 503,998.00	\$	-	\$	12,303,757.00	4.10%
2021	\$	512,154.00	\$ 512,154.00	\$	-	\$	12,107,612.00	4.23%
2020	\$	468,004.00	\$ 468,004.00	\$	-	\$	11,352,391.00	4.12%
2019	\$	754,993.00	\$ 754,993.00	\$	-	\$	10,880,839.00	6.94%
2018	\$	724,390.00	\$ 724,390.00	\$	-	\$	10,574,802.00	6.85%
2017	\$	724,937.00	\$ 724,937.00	\$	-	\$	10,411,092.00	6.96%

# SCREVEN COUNTY BOARD OF EDUCATION NOTES TO THE REQUIRED SUPPLEMENTARY INFORMATION FOR THE YEAR ENDED JUNE 30, 2022

### **Teachers Retirement System**

Change of benefit terms: There have been no changes in benefit terms.

Changes of assumptions: On November 18, 2015, the Board adopted recommended changes to the economic and demographic assumptions utilized by the System. Primary among the changes were the updates to rates of mortality, retirement, disability, withdrawal and salary increases. The expectation of retired life mortality was changed to RP-2000 White Collar Mortality Table with future mortality improvement projected to 2025 with the Society of Actuaries' projection scale BB (set forward one year for males).

On May 15, 2019, the Board adopted recommended changes from the smoothed valuation interest rate methodology that has been in effect since June 30, 2009, to a constant interest rate method. In conjunction with the methodology, the long-term assumed rate of return in assets (discount rate) has been changed from 7.50% to 7.25%, and the assumed annual rate of inflation has been reduced from 2.75% to 2.50%.

In 2019 and later, the expectation of retired life mortality was changed to the Pub-2010 Teacher Headcount Weighted Below Median Healthy Retiree mortality table from the RP-2000 Mortality Tables. In 2019, rates of withdrawal, retirement, disability and mortality were adjusted to more closely reflect actual experience.

### Public School Employees Retirement System

Changes of benefit terms: There have been no changes in benefit terms.

Changes of assumptions: On December 17, 2015, the Board adopted recommended changes to the economic and demographic assumptions utilized by the System. Primary among the changes were the updates to rates of mortality, retirement and withdrawal. The expectation of retired life mortality was changed to the RP-2000 Blue Collar Mortality Table projected to 2025 with projection scale BB (set forward 3 years for males and 2 years for females).

A new funding policy was initially adopted by the Board on March 15, 2018, and most recently amended on December 17, 2020. Because of this new funding policy, the assumed investment rate of return was reduced from 7.50% to 7.40% for the June 30, 2017 actuarial valuation and further reduced from 7.40% to 7.30% for the June 30, 2018 actuarial valuation

On December 17, 2020, the Board adopted recommended changes to the economic and demographic assumption utilized by the System based on the experience study prepared for the five-year period ending June 30, 2019. Primary among the changes were the updates to rates or mortality, retirement, disability, and withdrawal. This also included a change to the long-term assumed investment rate of return to 7.00%. These assumption changes are reflected in the calculation of the June 30, 2021 Total Pension Liability.

### School OPEB Fund

Changes of benefit terms: There have been no changes in benefit terms.

### Changes in assumptions:

June 30, 2020 valuation: Decremental assumptions were changed to reflect the Employees Retirement Systems experience study. Approximately 0.10% of emloyees are members of the Employees Retirement System.

June 30, 2019 valuation: Decremental assumptions were changed to reflect the Teachers Retirement Systems experience study.

June 30, 2018 valuation: The inflation assumption was lowered from 2.75% to 2.50%.

June 30, 2017 valuation: The participation assumption, tobacco use assumption and morbidity factors were revised.

June 30, 2015 valuation: Decremental and underlying inflation assumptions were changed to reflect to Retirement Systems' experience studies.

June 30, 2012 valuation: A data audit was performed and data collection procedures and asssumptions were changed.

The discount rate was updated from 3.07% as of June 30, 2016 to 3.58% as of June 30, 2017, to 3.87% as of June 30, 2018, back to 3.58% of June 30, 2019, and to 2.22% as of June 30, 2020.

# SCREVEN COUNTY BOARD OF EDUCATION GENERAL FUND

# SCHEDULE OF REVENUES, EXPENDITURES, AND CHANGES IN FUND BALANCES BUDGET AND ACTUAL YEAR ENDED JUNE 30, 2022

		NONAPPROPRI	IATED BUDGETS	ACTUAL	VARIANCE
		ORIGINAL (1)	FINAL (1)	AMOUNTS	OVER/UNDER
REVENUES					
Property Taxes	\$	6,474,727.00	\$ 6,474,727.00 \$	6,987,035.83 \$	512,308.83
Sales Taxes		30,000.00	30,000.00	90,013.84	60,013.84
State Funds		14,664,954.00	14,638,560.00	15,875,603.45	1,237,043.45
Federal Funds		8,308,313.00	8,541,433.00	7,520,199.96	(1,021,233.04)
Charges for Services		42,500.00	42,500.00	105,871.93	63,371.93
Investment Earnings		5,700.00	5,700.00	31,058.22	25,358.22
Miscellaneous		454,000.00	454,000.00	1,082,105.11	628,105.11
Total Revenues		29,980,194.00	30,186,920.00	31,691,888.34	1,504,968.34
EXPENDITURES					
Current					
Instruction		18,447,433.00	20,294,969.20	17,544,293.29	2,750,675.91
Support Services					
Pupil Services		1,477,940.00	1,479,089.00	1,217,192.68	261,896.32
Improvement of Instructional Services		1,530,963.00	1,171,418.00	1,024,447.49	146,970.51
Educational Media Services		410,750.00	417,795.00	360,067.10	57,727.90
General Administration		435,450.00	443,645.00	422,269.32	21,375.68
School Administration		1,730,215.00	1,729,211.00	1,618,891.24	110,319.76
Business Administration		308,050.00	310,909.00	303,500.05	7,408.95
Maintenance and Operation of Plant		4,671,930.00	2,620,778.00	2,095,062.23	525,715.77
Student Transportation Services		2,075,350.00	2,196,684.00	1,975,915.41	220,768.59
Central Support Services		379,600.00	392,754.00	379,514.60	13,239.40
Other Support Services		105,550.00	140,817.00	161,993.47	(21,176.47)
Enterprise Operations		-	-	242,616.09	(242,616.09)
Community Services		28,000.00	28,000.00	18,373.33	9,626.67
Food Services Operation		1,238,500.00	1,219,241.00	1,352,232.40	(132,991.40)
Capital Outlay		-	-	31,500.00	(31,500.00)
Total Expenditures		32,839,731.00	32,445,310.20	28,747,868.70	3,697,441.50
Net Change in Fund Balances		(2,859,537.00)	(2,258,390.20)	2,944,019.64	5,202,409.84
Fund Balances - Beginning		11,997,056.53	11,997,056.53	12,023,958.45	26,901.92
Adjustments	_	27,675.46		<u> </u>	
Fund Balances - Ending	\$	9,165,194.99	\$ 9,738,666.33 \$	14,967,978.09 \$	5,229,311.76

# $\underline{\text{Notes to the Schedule of Revenues, Expenditures and Changes in Fund Balances Budget and Actual}$

The accompanying schedule of revenues, expenditures and changes in fund balances budget and actual is presented on the modified accrual basis of accounting which is the basis of accounting used in the presentation of the fund financial statements.

<sup>(1)</sup> Original and Final Budget amounts do not include the budgeted revenues or expenditures of the various principal accounts.

The actual revenues and expenditures of the various principal accounts are \$620,607.82 and \$564,366.15, respectively.

# SCREVEN COUNTY BOARD OF EDUCATION SCHEDULE OF EXPENDITURES OF FEDERAL AWARDS YEAR ENDED JUNE 30, 2022

FUNDING AGENCY	ASSISTANCE LISTING	PASS- THROUGH ENTITY ID	EXPENDITURES
PROGRAM/GRANT	NUMBER	NUMBER	IN PERIOD
Agriculture, U. S. Department of Child Nutrition Cluster			
Pass-Through From Georgia Department of Education			
Food Services			
School Breakfast Program	10.553	215GA324N1199 \$	497,142.79
National School Lunch Program	10.555	215GA324N1199	711,349.35
COVID-19 - National School Lunch Program	10.555	225GA324N1099	63,162.46
Total U.S. Department of Agriculture	10.000	2230/102 1112033	1,271,654.60
Education, U. S. Department of			
Education Stabilization Fund			
Pass-Through From Georgia Department of Education COVID-19 - Elementary and Secondary School Emergency Relief Fund	84.425D	S425D200012	1,419.00
COVID-19 - Elementary and Secondary School Emergency Relief Fund	84.425D	S425D200012 S425D210012	3,293,171.69
COVID-19 - Liententary and Secondary School Emergency Relief Fund	84.4230	34230210012	3,293,171.09
Emergency Relief Fund	84.425U	S425U210012	99,270.16
Total Education Stabilization Fund	04.4250	34230210012	3,393,860.85
Total Education Stabilization Faile			3,333,636.63
Special Education Cluster			
Pass-Through From Georgia Department of Education			
Special Education			
Grants to States	84.027A	H027A210073	582,004.00
COVID - 19 - American Rescue Plan - Grants to States	84.027X	H027X210073	50,396.77
Preschool Grants	84.173A	H173A210081	14,437.00
COVID - 19 - American Rescue Plan - Preschool	84.173X	H173X210081	4,519.25
Total Special Education Cluster			651,357.02
Other Programs			
Pass-Through From Georgia Department of Education			
Career and Technical Education - Basic Grants to States	84.048A	V048A200010	3,575.15
Career and Technical Education - Basic Grants to States	84.048A	V048A210010	36,241.00
Rural and Low - Income School Program	84.358B	S358B200010	33,261.00
Rural and Low - Income School Program	84.358B	S358B210010	43,540.21
Student Support and Academic Enrichment Program	84.424A	S424A210011	92,600.00
Supporting Effective Instruction State Grants	84.367A	S367A200001	11,759.00
Supporting Effective Instruction State Grants	84.367A	S367A210001	119,142.01
Title I Grants to Local Educational Agencies	84.010A	S010A200010	145,100.00
Title I Grants to Local Educational Agencies	84.010A	S010A210010-21A	1,280,854.62
Total Other Programs			1,766,072.99
Total U. S. Department of Education			5,811,290.86
Health and Human Services, U. S. Department of			
Pass-Through From Bright From the Start			
Georgia Department of Early Care and Learning			
COVID-19 - Child Care and Development Block Grant	93.575	2210GACCDD	16,232.00
Total Expenditures of Federal Awards		\$	7,099,177.46

### Notes to the Schedule of Expenditures of Federal Awards

### Note 1. Basis of Presentation

The accompanying schedule of expenditures of federal awards (the "Schedule") includes the federal award activity of the Screven County Board of Education (the "Board") under programs of the federal government for the year ended June 30, 2022. The information in this Schedule is presented in accordance with the requirements of Title 2 U.S. Code of Federal Regulations Part 200, *Uniform Administrative Requirements, Cost Principles, and Audit Requirements for Federal Awards* (Uniform Guidance). Because the Schedule presents only a selected portion of the operations of the Board, it is not intended to and does not present the financial position or changes in net position of the Board.

### Note 2. Summary of Significant Accounting Policies

Expenditures reported on the Schedule are reported on the modified accrual basis of accounting. Such expenditures are recognized following the cost principles contained in the Uniform Guidance, wherein certain types of expenditures are not allowable or are limited as to reimbursement.

### Note 3. Indirect Cost Rate

The Board has elected not to use the 10-percent de minimis indirect cost rate as allowed under the Uniform Guidance.

### SCREVEN COUNTY BOARD OF EDUCATION SCHEDULE OF STATE REVENUE YEAR ENDED JUNE 30, 2022

	GOVERNMENTAL FUND TYPE
	GENERAL
SENCY/FUNDING	FUND
GRANTS	
Bright From the Start:	
Georgia Department of Early Care and Learning	
Pre-Kindergarten Program	\$ 393,530.70
Education, Georgia Department of	,
Quality Basic Education	
Direct Instructional Cost	
Kindergarten Program	678,010.00
Kindergarten Program - Early Intervention Program	171,286.0
Primary Grades (1-3) Program	1,652,843.0
Primary Grades - Early Intervention (1-3) Program	182,794.0
Upper Elementary Grades (4-5) Program	920,435.0
Upper Elementary Grades - Early Intervention (4-5) Program	92,019.0
Middle School (6-8) Program	1,603,187.0
High School General Education (9-12) Program	1,048,955.0
Vocational Laboratory (9-12) Program	600,406.0
Students with Disabilities	2,648,491.0
Gifted Student - Category VI	223,789.0
Remedial Education Program	218,704.0
Alternative Education Program	106,632.0
Media Center Program	260,255.0
20 Days Additional Instruction	80,286.0
Staff and Professional Development	44,004.0
Principal Staff and Professional Development	866.0
Indirect Cost	800.0
Central Administration	477,142.0
School Administration	536,713.0
Facility Maintenance and Operations	515,654.0
Mid-term Adjustment Hold-Harmless	217,687.0
Amended Formula Adjustment	79,666.0
Categorical Grants	
Pupil Transportation	542 706 6
Regular	513,706.0
Nursing Services	45,000.0
Education Equalization Funding Grant	1,771,397.0
Other State Programs	
Food Services	48,204.0
Hygiene Products	1,416.0
Math and Science Supplements	12,244.8
One-Time Salary Supplement	511,387.0
Preschool Disability Services	36,720.0
Vocational Education	75,027.8
Vocational Supervisor	5,835.0
Office of the State Treasurer	
Public School Employees Retirement	53,311.0
Human Resources, Georgia Department of	
Family Connections	48,000.C
	\$ 15,875,603.
	¥

# SCREVEN COUNTY BOARD OF EDUCATION SCHEDULE OF APPROVED LOCAL OPTION SALES TAX PROJECTS YEAR ENDED JUNE 30, 2022

DOUGHT COLORED : :	_	ORIGINAL ESTIMATED COST (1)	CURRENT ESTIMATED COSTS (2)	ESTIMATED COMPLETION DATE
PROJECT - SPLOST Beginning July 2017				
For the purpose of acquiring, constructing, and equipping the following capital outlay projects:				
A) Renovation of Screven County Middle School;	\$	4,600,000.00	\$ 4,661,116.63	Completed
B) Acquisition of grounds equipment and equipment for				
maintenance (such as backhoe, tractor and mowers);		200,000.00	70,210.00	Completed
C) Continuing the development of the maintenance and operation facility at the site formerly known as Screven County Middle School including, but not limited to, ground treatment such as crush and run, concrete, asphalt paving, fencing, shelters, bus wash system, fuel port, renovation to media center, and old gym for storage and inventory				
controls, and equipment necessary for fleet management;		300,000.00	300,000.00	Completed
<ul> <li>D) Acquisition and upgrade of buses and other system vehicles, including communication systems GPS location systems, and cameras;</li> </ul>		250,000.00	340,014.00	Completed
<ul> <li>Updating and acquisition of computers, telecommunications systems and equipment, technology infrastructures, and technology upgrades;</li> </ul>		500,000.00	114,274.50	Completed
F) Updating, replacement and acquisition of textbooks;		350,000.00	136,883.08	Completed
G) Upgrading, renovations and constructions of athletic facilities within the School District;		250,000.00	1,069,946.92	Completed
<ul> <li>H) Acquisition, renovation and construction of buildings, properties, and facilities of the School District, including any property, both real and personal, and equipment;</li> </ul>		250,000.00	200,253.87	June 2023
I) Upgrading of School District safety and security systems; and		200,000.00	103,046.00	Completed
J) Updating, replacement, and acquisition of classroom furniture.	_	100,000.00	4,255.00	Completed
Total	\$ _	7,000,000.00	\$ 7,000,000.00	

# SCREVEN COUNTY BOARD OF EDUCATION SCHEDULE OF APPROVED LOCAL OPTION SALES TAX PROJECTS YEAR ENDED JUNE 30, 2022

		AMOUNT EXPENDED IN CURRENT YEAR (3)(4)	AMOUNT EXPENDED IN PRIOR YEARS (3)(4)	TOTAL COMPLETION COST	EXCESS PROCEEDS NOT EXPENDED
PROJECT - SPLOST Beginning July 2017	_	TEAR (3)(4)	TEARS (3)(4)	<del></del>	EXICIDED
For the purpose of acquiring, constructing, and equipping the following capital outlay projects:					
A) Renovation of Screven County Middle School;	\$	- \$	4,661,116.63 \$	4,661,116.63 \$	-
B) Acquisition of grounds equipment and equipment for maintenance (such as backhoe, tractor and mowers);		8,800.00	61,410.00	70,210.00	-
C) Continuing the development of the maintenance and operation facility at the site formerly known as Screven County Middle School including, but not limited to, ground treatment such as crush and run, concrete, asphalt paving, fencing, shelters, bus wash system, fuel port, renovation to media center, and old gym for storage and inventory controls, and equipment necessary for fleet management;		-	-	-	-
<ul> <li>D) Acquisition and upgrade of buses and other system vehicles, including communication systems GPS location systems, and cameras;</li> </ul>		31,000.00	309,014.00	340,014.00	-
<ul> <li>E) Updating and acquisition of computers, telecommunications systems and equipment, technology infrastructures, and technology upgrades;</li> </ul>		-	114,274.50	114,274.50	-
F) Updating, replacement and acquisition of textbooks;		-	136,883.08	136,883.08	-
G) Upgrading, renovations and constructions of athletic facilities within the School District;		1,069,946.92	-	1,069,946.92	-
<ul> <li>H) Acquisition, renovation and construction of buildings, properties, and facilities of the School District, including any property, both real and personal, and equipment;</li> </ul>		7,449.75	22,467.03	-	-
Upgrading of School District safety and security systems; and		20,522.00	82,524.00	103,046.00	-
J) Updating, replacement, and acquisition of classroom furniture.	_	-	4,255.00	4,255.00	
Total	\$_	1,137,718.67	5,391,944.24 \$	6,499,746.13	<u> </u>

<sup>(1)</sup> The School District's original cost estimate as specified in the resolution calling for the imposition of the Local Option Sales Tax.

(4) In addition to the expenditures shown above, the School District has incurred interest to provide advance funding as follows:

Prior Years Current Year	\$ 118,885.50 9,787.50
Total	\$ 128,673.00

<sup>(2)</sup> The School District's current estimate of total cost for the projects. Includes all cost from project inception to completion.

<sup>(3)</sup> The voters of Screven County approved the imposition of a 1% sales tax to fund the above projects and retire associated debt.

Amounts expended for these projects may include sales tax proceeds, state, local property taxes and/or other funds over the life of the projects.

# Section II

Compliance and Internal Control Reports



# INDEPENDENT AUDITOR'S REPORT ON INTERNAL CONTROL OVER FINANCIAL REPORTING AND ON COMPLIANCE AND OTHER MATTERS BASED ON AN AUDIT OF FINANCIAL STATEMENTS PERFORMED IN ACCORDANCE WITH GOVERNMENT AUDITING STANDARDS

The Honorable Brian P. Kemp, Governor of Georgia
Members of the General Assembly of the State of Georgia
Members of the State Board of Education
and
Dr. Jim Thompson, Superintendent and Members of the
Screven County Board of Education

We have audited the financial statements of the governmental activities, each major fund, and fiduciary activities of the Screven County Board of Education (School District) as of and for the year ended June 30, 2022, and the related notes to the financial statements, which collectively comprise the School District's basic financial statements, and have issued our report thereon dated March 24, 2023. We conducted our audit in accordance with the auditing standards generally accepted in the United States of America (GAAS) and the standards applicable to financial audits contained in *Government Auditing Standards* issued by the Comptroller General of the United States.

# Report on Internal Control Over Financial Reporting

In planning and performing our audit of the financial statements, we considered the School District's internal control over financial reporting (internal control) as a basis for designing audit procedures that are appropriate in the circumstances for the purpose of expressing our opinions on the basic financial statements, but not for the purpose of expressing an opinion on the effectiveness of the School District's internal control. Accordingly, we do not express an opinion on the effectiveness of the School District's internal control.

A *deficiency in internal control* exists when the design or operation of a control does not allow management or employees, in the normal course of performing their assigned functions, to prevent, or detect and correct, misstatements on a timely basis. A *material weakness* is a deficiency, or a combination of deficiencies, in internal control, such that there is a reasonable possibility that a material misstatement of the School District's financial statements will not be prevented, or detected and corrected, on a timely basis. A *significant deficiency* is a deficiency, or a combination of deficiencies, in internal control that is less severe than a material weakness, yet important enough to merit attention by those charged with governance.

Our consideration of internal control was for the limited purpose described in the first paragraph of this section and was not designed to identify all deficiencies in internal control that might be material weaknesses or significant deficiencies. Given these limitations, during our audit we did not identify any deficiencies in internal control that we consider to be material weaknesses. However, material weaknesses or significant deficiencies may exist that were not identified.

# Report on Compliance and Other Matters

As part of obtaining reasonable assurance about whether the School District's financial statements are free from material misstatement, we performed tests of its compliance with certain provisions of laws, regulations, contracts, and grant agreements, noncompliance with which could have a direct and material effect on the financial statements. However, providing an opinion on compliance with those provisions was not an objective of our audit, and accordingly, we do not express such an opinion. The results of our tests disclosed no instances of noncompliance or other matters that are required to be reported under *Government Auditing Standards*.

# Purpose of this Report

The purpose of this report is solely to describe the scope of our testing of internal control and compliance and the results of that testing, and not to provide an opinion on the effectiveness of the School District's internal control or on compliance. This report is an integral part of an audit performed in accordance with *Government Auditing Standards* in considering the School District's internal control and compliance. Accordingly, this communication is not suitable for any other purpose.

Respectfully submitted,

They S. Lliff

Greg S. Griffin State Auditor

March 24, 2023



# INDEPENDENT AUDITOR'S REPORT ON COMPLIANCE FOR EACH MAJOR FEDERAL PROGRAM AND ON INTERNAL CONTROL OVER COMPLIANCE REQUIRED BY THE UNIFORM GUIDANCE

The Honorable Brian P. Kemp, Governor of Georgia
Members of the General Assembly of the State of Georgia
Members of the State Board of Education
and
Dr. Jim Thompson, Superintendent and Members of the
Screven County Board of Education

# Report on Compliance for Each Major Federal Program

# Opinion on Each Major Federal Program

We have audited the Screven County Board of Education's (School District) compliance with the types of compliance requirements identified as subject to audit in the *OMB Compliance Supplement* that could have a direct and material effect on each of the School District's major federal programs for the year ended June 30, 2022. The School District's major federal programs are identified in the *Summary of Auditor's Results* section of the accompanying *Schedule of Findings and Questioned Costs*.

In our opinion, the School District complied, in all material respects, with the compliance requirements referred to above that could have a direct and material effect on each of its major federal programs for the year ended June 30, 2022.

# Basis for Opinion on Each Major Federal Program

We conducted our audit of compliance in accordance with auditing standards generally accepted in the United States of America (GAAS); the standards applicable to financial audits contained in *Government Auditing Standards* issued by the Comptroller General of the United States; and the audit requirements of Title 2 U.S. Code of Federal Regulations Part 200, Uniform Administrative Requirements, Cost Principles, and Audit Requirements for Federal Awards (Uniform Guidance). Our responsibilities under those standards and the Uniform Guidance are further described in the Auditor's Responsibilities for the Audit of Compliance section of our report.

We are required to be independent of the School District and to meet our other ethical responsibilities, in accordance with relevant ethical requirements relating to our audit. We believe that the audit evidence we have obtained is sufficient and appropriate to provide a basis for our opinion on compliance for each major federal program. Our audit does not provide a legal determination of the School District's compliance with the compliance requirements referred to above.

# Responsibilities of Management for Compliance

Management is responsible for compliance with the requirements referred to above and for the design, implementation, and maintenance of effective internal control over compliance with the requirements of laws, statutes, regulations, rules and provisions of contracts or grant agreements applicable to the School District's federal programs.

# Auditor's Responsibilities for the Audit of Compliance

Our objectives are to obtain reasonable assurance about whether material noncompliance with the compliance requirements referred to above occurred, whether due to fraud or error, and express an opinion on the School District's compliance based on our audit. Reasonable assurance is a high level of assurance but is not absolute assurance and therefore is not a guarantee that an audit conducted in accordance with GAAS, Government Auditing Standards, and the Uniform Guidance will always detect material noncompliance when it exists. The risk of not detecting material noncompliance resulting from fraud is higher than for that resulting from error, as fraud may involve collusion, forgery, intentional omissions, misrepresentations, or the override of internal control. Noncompliance with the compliance requirements referred to above is considered material, if there is a substantial likelihood that, individually or in the aggregate, it would influence the judgment made by a reasonable user of the report on compliance about the School District's compliance with the requirements of each major federal program as a whole.

In performing an audit in accordance with GAAS, *Government Auditing Standards*, and the Uniform Guidance, we:

- Exercise professional judgment and maintain professional skepticism throughout the audit.
- Identify and assess the risks of material noncompliance, whether due to fraud or error, and design
  and perform audit procedures responsive to those risks. Such procedures include examining, on a
  test basis, evidence regarding School District's compliance with the compliance requirements
  referred to above and performing such other procedures as we considered necessary in the
  circumstances.
- Obtain an understanding of School District's internal control over compliance relevant to the audit
  in order to design audit procedures that are appropriate in the circumstances and to test and report
  on internal control over compliance in accordance with the Uniform Guidance, but not for the
  purpose of expressing an opinion on the effectiveness of the School District's internal control over
  compliance. Accordingly, no such opinion is expressed.

We are required to communicate with those charged with governance regarding, among other matters, the planned scope and timing of the audit and any significant deficiencies and material weaknesses in internal control over compliance that we identified during the audit.

# Report on Internal Control over Compliance

A deficiency in internal control over compliance exists when the design or operation of a control over compliance does not allow management or employees, in the normal course of performing their assigned functions, to prevent, or detect and correct, noncompliance with a type of compliance requirement of a federal program on a timely basis. A material weakness in internal control over compliance is a deficiency, or a combination of deficiencies, in internal control over compliance, such that there is a reasonable possibility that material noncompliance with a type of compliance

requirement of a federal program will not be prevented, or detected and corrected, on a timely basis. A *significant deficiency in internal control over compliance* is a deficiency, or a combination of deficiencies, in internal control over compliance with a type of compliance requirement of a federal program that is less severe than a material weakness in internal control over compliance, yet important enough to merit attention by those charged with governance.

Our consideration of internal control over compliance was for the limited purpose described in the Auditor's Responsibilities for the Audit of Compliance section above and was not designed to identify all deficiencies in internal control over compliance that might be material weaknesses or significant deficiencies in internal control over compliance. Given these limitations, during our audit we did not identify any deficiencies in internal control over compliance that we consider to be material weaknesses, as defined above. However, material weaknesses or significant deficiencies in internal control over compliance may exist that were not identified.

Our audit was not designed for the purpose of expressing an opinion on the effectiveness of internal control over compliance. Accordingly, no such opinion is expressed.

The purpose of this report on internal control over compliance is solely to describe the scope of our testing of internal control over compliance and the results of that testing based on the requirements of the Uniform Guidance. Accordingly, this report is not suitable for any other purpose.

Respectfully submitted,

They S. Lligg.

Greg S. Griffin State Auditor

March 24, 2023

# Section III Auditee's Response to Prior Year Findings and Questioned Costs

# SCREVEN COUNTY BOARD OF EDUCATION AUDITEE'S RESPONSE SUMMARY SCHEDULE OF PRIOR AUDIT FINDINGS YEAR ENDED JUNE 30, 2022

# PRIOR YEAR FINANCIAL STATEMENT FINDINGS

FS 2021-001 Internal Controls over Financial Reporting

Finding Status: Previously Reported Corrective Action Implemented

# PRIOR YEAR FEDERAL AWARD FINDINGS AND QUESTIONED COSTS

No matters were reported.

# Section IV

Findings and Questioned Costs

# SCREVEN COUNTY BOARD OF EDUCATION SCHEDULE OF FINDINGS AND QUESTIONED COSTS YEAR ENDED JUNE 30, 2022

## I SUMMARY OF AUDITOR'S RESULTS

### Financial Statements

Type of auditor's report issued:

Governmental Activities, Each Major Fund, and Fiduciary Activities

Unmodified

Internal control over financial reporting:

Material weakness(es) identified?Significant deficiency(ies) identified?

No None Reported

Noncompliance material to financial statements noted:

No

### Federal Awards

Internal Control over major programs:

• Material weakness(es) identified?

No

Significant deficiency(ies) identified?
 None Reported

Type of auditor's report issued on compliance for major programs:

All major programs

Unmodified

Any audit findings disclosed that are required to be reported in accordance with 2 CFR 200.516(a)?

No

Identification of major programs:

Assistance Listing Number Assistance Listing Program or Cluster Title

10.553, 10.555

Child Nutrition Cluster

84.425 Education Stabilization Fund

Dollar threshold used to distinguish between Type A and Type B programs:

\$750,000.00

Auditee qualified as low-risk auditee?

Yes

### II FINANCIAL STATEMENT FINDINGS

No matters were reported.

# III FEDERAL AWARD FINDINGS AND QUESTIONED COSTS

No matters were reported.