

ANNUAL FINANCIAL REPORT · FISCAL YEAR 2022

# Lowndes County Board of Education Valdosta, Georgia

Including Independent Auditor's Report



## Lowndes County Board of Education

**Table of Contents** 

		•	
<b>\</b>	≥ct	$\mathbf{I}$	n
2	<b>-</b>	ıv	

Fina	ncial
·	liciai

Independent Auditor's Report

Requi	red Supplementary information	
Ma	anagement's Discussion and Analysis	i
Exhib	its	
Ba	sic Financial Statements	
	Government-Wide Financial Statements	
A B	Statement of Net Position Statement of Activities	1 2
	Fund Financial Statements	
C	Balance Sheet	
D	Governmental Funds Reconciliation of the Governmental Funds Balance Sheet	3
2	to the Statement of Net Position	4
E	Statement of Revenues, Expenditures and Changes in Fund Balances Governmental Funds	-
F	Reconciliation of the Governmental Funds Statement of	5
	Revenues, Expenditures and Changes in Fund Balances	
	to the Statement of Activities	6
G	Notes to the Basic Financial Statements	8
Schec	lules	
Requi	red Supplementary Information	
1	Schedule of Proportionate Share of the Net Pension Liability	
0	Teachers Retirement System of Georgia	35
2	Schedule of Contributions – Teachers Retirement System of Georgia Schedule of Proportionate Share of the Net Pension Liability Public	36
J	School Employees Retirement System of Georgia	37
4	Schedule of Proportionate Share of the Net OPEB Liability	07
	School OPEB Fund	38
5	Schedule of Contributions – School OPEB Fund	39
6	Notes to the Required Supplementary Information	40
7	Schedule of Revenues, Expenditures and Changes in Fund	
	Balances - Rudget and Actual General Fund	/11

## **Supplementary Information**

8	Schedule of Expenditures of Federal Awards	42
9	Schedule of State Revenue	44
10	Schedule of Approved Local Option Sales Tax Projects	46

#### Section II

## **Compliance and Internal Control Reports**

Independent Auditor's Report on Internal Control Over Financial Reporting and on Compliance and Other Matters Based on an Audit of Financial Statements Performed in Accordance with *Government Auditing Standards* 

Independent Auditor's Report on Compliance for Each Major Federal Program and on Internal Control Over Compliance Required by the Uniform Guidance

#### Section III

## Auditee's Response to Prior Year Findings and Questioned Costs

**Summary Schedule of Prior Audit Findings** 

#### Section IV

## **Findings and Questioned Costs**

Schedule of Findings and Questioned Costs

Section I

**Financial** 



#### INDEPENDENT AUDITOR'S REPORT

The Honorable Brian P. Kemp, Governor of Georgia Members of the General Assembly of the State of Georgia Members of the State Board of Education and Dr. Shawn Haralson, Superintendent and Members of the Lowndes County Board of Education

#### Report on the Audit of the Financial Statements

#### **Opinions**

We have audited the accompanying financial statements of the governmental activities and each major fund of the Lowndes County Board of Education (School District) as of and for the year ended June 30, 2022, and the related notes to the financial statements, which collectively comprise the School District's basic financial statements as listed in the table of contents.

In our opinion, the financial statements referred to above present fairly, in all material respects, the respective financial position of the governmental activities and each major fund of the School District as of June 30, 2022, and the respective changes in financial position for the year then ended in accordance with accounting principles generally accepted in the United States of America.

#### **Basis for Opinions**

We conducted our audit in accordance with auditing standards generally accepted in the United States of America (GAAS) and the standards applicable to financial audits contained in *Government Auditing Standards* issued by the Comptroller General of the United States. Our responsibilities under those standards are further described in the Auditor's Responsibilities for the Audit of the Financial Statements section of our report.

We are required to be independent of the School District and to meet our other ethical responsibilities, in accordance with the relevant ethical requirements relating to our audit. We believe that the audit evidence we have obtained is sufficient and appropriate to provide a basis for our audit opinions.

## Responsibilities of Management for the Financial Statements

Management is responsible for the preparation and fair presentation of the financial statements in accordance with accounting principles generally accepted in the United States of America, and for the design, implementation, and maintenance of internal control relevant to the preparation and fair presentation of financial statements that are free from material misstatement, whether due to fraud or error.

In preparing the financial statements, management is required to evaluate whether there are conditions or events, considered in the aggregate, that raise substantial doubt about the School District's ability to continue as a going concern for twelve months beyond the financial statement date, including any currently known information that may raise substantial doubt shortly thereafter.

#### Auditor's Responsibilities for the Audit of the Financial Statements

Our objectives are to obtain reasonable assurance about whether the financial statements as a whole are free from material misstatement, whether due to fraud or error, and to issue an auditor's report that includes our opinions. Reasonable assurance is a high level of assurance but is not absolute assurance and therefore is not a guarantee that an audit conducted in accordance with GAAS and *Government Auditing Standards* will always detect a material misstatement when it exists. The risk of not detecting a material misstatement resulting from fraud is higher than for one resulting from error, as fraud may involve collusion, forgery, intentional omissions, misrepresentations, or the override of internal control. Misstatements are considered material if there is a substantial likelihood that, individually or in the aggregate, they would influence the judgment made by a reasonable user based on the financial statements.

In performing an audit in accordance with GAAS and Government Auditing Standards, we:

- Exercise professional judgment and maintain professional skepticism throughout the audit.
- Identify and assess the risks of material misstatement of the financial statements, whether due to fraud or error, and design and perform audit procedures responsive to those risks. Such procedures include examining, on a test basis, evidence regarding the amounts and disclosures in the financial statements.
- Obtain an understanding of internal control relevant to the audit in order to design audit
  procedures that are appropriate in the circumstances, but not for the purpose of expressing an
  opinion on the effectiveness of the School District's internal control. Accordingly, no such
  opinion is expressed.
- Evaluate the appropriateness of accounting policies used and the reasonableness of significant accounting estimates made by management, as well as evaluate the overall presentation of the financial statements.
- Conclude whether, in our judgment, there are conditions or events, considered in the aggregate, that raise substantial doubt about the School District's ability to continue as a going concern for a reasonable period of time.

We are required to communicate with those charged with governance regarding, among other matters, the planned scope and timing of the audit, significant audit findings, and certain internal control related matters that we identified during the audit.

#### Required Supplementary Information

Accounting principles generally accepted in the United States of America require that the Management's Discussion and Analysis and required supplementary information listed in the table of contents be presented to supplement the basic financial statements. Such information is the responsibility of management and, although not a part of the basic financial statements, is required by the Governmental Accounting Standards Board who considers it to be an essential part of financial

reporting for placing the basic financial statements in an appropriate operational, economic, or historical context. We have applied certain limited procedures to the required supplementary information in accordance with GAAS, which consisted of inquiries of management about the methods of preparing the information and comparing the information for consistency with management's responses to our inquiries, the basic financial statements, and other knowledge we obtained during our audit of the basic financial statements. We do not express an opinion or provide any assurance on the information because the limited procedures do not provide us with sufficient appropriate evidence to express an opinion or provide any assurance.

## Supplementary Information

Our audit was conducted for the purpose of forming opinions on the financial statements that collectively comprise the School District's basic financial statements. The accompanying supplementary information, as listed in the table of contents, is presented for the purposes of additional analysis and is not a required part of the basic financial statements. The *Schedule of Expenditures of Federal Awards* is presented for purposes of additional analysis as required by Title 2 U.S. *Code of Federal Regulations* (CFR) Part 200, *Uniform Administrative Requirements, Cost Principles, and Audit Requirements for Federal Awards*, and is also not a required part of the basic financial statements.

The supplementary information is the responsibility of management and was derived from and relates directly to the underlying accounting and other records used to prepare the basic financial statements. Such information has been subjected to the auditing procedures applied in the audit of the basic financial statements and certain additional procedures, including comparing and reconciling such information directly to the underlying accounting and other records used to prepare the basic financial statements or to the basic financial statements themselves, and other additional procedures in accordance with GAAS. In our opinion, the information is fairly stated, in all material respects, in relation to the basic financial statements as a whole.

## Other Reporting Required by Government Auditing Standards

In accordance with *Government Auditing Standards*, we have also issued our report dated March 30, 2023 on our consideration of the School District's internal control over financial reporting and on our tests of its compliance with certain provisions of laws, regulations, contracts, and grant agreements and other matters. The purpose of that report is solely to describe the scope of our testing of internal control over financial reporting and compliance and the results of that testing, and not to provide an opinion on the effectiveness of the School District's internal control over financial reporting or on compliance. That report is an integral part of an audit performed in accordance with *Government Auditing Standards* in considering the School District's internal control over financial reporting and compliance.

A copy of this report has been filed as a permanent record and made available to the press of the State, as provided for by Official Code of Georgia Annotated section 50-6-24.

Respectfully submitted,

They S. Huff

Greg S. Griffin State Auditor

March 30, 2023

The discussion and analysis of the Lowndes County Board of Education's (School District) financial performance provides an overall review of the School District's financial activities for the fiscal year ended June 30, 2022. The intent of this discussion and analysis is to look at the School District's financial performance as a whole. Readers should also review the financial statements and the notes to the basic financial statements to enhance their understanding of the School District's financial performance.

#### **Financial Highlights**

Key financial highlights for fiscal year 2022 are as follows:

- In fiscal year 2022, the School District adopted Governmental Accounting Standards Board (GASB) Statement No. 87, Leases. This statement establishes a single model for lease accounting based on the foundational principle that leases are financings of the right to use an underlying asset. It increases the usefulness of government's financial statements by requiring recognition of certain lease assets and liabilities for leases that previously were classified as operating leases and recognized as inflows of resources or outflows of resources based on the payment provisions of the contract. The adoption of this statement did not have an impact on the School District's financial statements.
- In total, net position increased by \$42.4 million, which represents a 39 percent increase from fiscal year 2021. This increase is the result of increased program revenues due to the restoration of austerity reductions and a significant decline in the liability and related net outflows/inflows of resources related to pension, OPEB, and other long-term liabilities.
- The deficit balance reflected in the unrestricted net position is due to the implementation of GASB No. 68, GASB No. 71 and GASB No. 75. Excluding the impact of reporting the School District's proportionate share of the collective net pension and OPEB liabilities, as well as the related deferred inflows and outflows of resources, the unrestricted net position would be \$58.4 million.
- General revenues accounted for \$63.6 million in revenue or 40.7 percent of all revenues.
   Program specific revenues in the form of charges for services, operating and capital grants and contributions accounted for \$92.7 million or 59.3 percent of total revenues. Total revenues were \$156.3 million.
- The School District had \$113.9 million of expenses related to governmental activities; \$92.7 million of these expenses were offset by program specific charges for services, grants, or contributions. General revenues of \$63.6 million were adequate to provide for these programs.
- Among major funds, the general fund had \$139.7 million in revenues, \$122.4 million in expenditures and \$8.6 million in other financing uses. The general fund's balance increased from \$53.2 million to \$62.0 million.

#### Using the Basic Financial Statements

This annual report consists of several parts including management's discussion and analysis (this section), the basic financial statements and supplementary information. These parts are organized so the reader can understand the Lowndes County Board of Education as a financial whole, or as an entire operating entity. The basic financial statements include two levels of statements that present different views of the School District. These include the government-wide and fund financial statements.

The government-wide financial statements include the Statement of Net Position and Statement of Activities. These statements provide information about the activities of the whole School District, presenting both short-term and long-term information about the School District's overall financial status.

The fund financial statements focus on individual parts of the School District, reporting the School District's operation in more detail. The governmental funds statements disclose how basic services are financed in the short-term as well as what remains for future spending. The fund financial statements reflect the School District's most significant funds. In the case of the Lowndes County Board of Education, the general fund, capital projects fund and debt service fund are the most significant funds.

#### Reporting the School District as a Whole

Statement of Net Position and Statement of Activities

While these documents contain the large number of funds used by the School District to provide programs and activities, the view of the School District as a whole looks at all financial transactions and asks the question, "How did we do financially during fiscal year 2022?" The Statement of Net Position and the Statement of Activities answer this question. These statements include all assets and liabilities using the accrual basis of accounting similar to the accounting used by most private-sector companies. This basis of accounting takes into account all of the current year's revenues and expenses regardless of when cash is received or paid.

These two statements report the School District's *net position* and changes in net position. The change in net position is important because it tells the reader whether, for the School District as a whole, the *financial position* of the School District has improved or diminished. The causes of this change may be the result of many factors, including those not under the School District's control, such as the property tax base, facility conditions, required educational programs and other factors.

The Statement of Net Position and the Statement of Activities reflects the School District's governmental activities.

#### Reporting the School District's Most Significant Funds

#### Fund Financial Statements

Fund financial statements provide detailed information about the School District's major funds. The School District uses many funds to account for a multitude of financial transactions. However, the fund financial statements focus on the School District's most significant funds. The School District's major governmental funds are the general fund, the capital projects fund, and the debt service fund.

Governmental Funds - Most of the School District's activities are reported in governmental funds, which focus on how money flows into and out of those funds and the balances left at year-end available for spending in future periods. These funds are reported using the modified accrual method of accounting, which measures cash and all other financial assets that can readily be converted to cash. The governmental fund statements provide a detailed short-term view of the School District's general government operations and the basic services it provides. Governmental fund information helps determine whether there are more or fewer financial resources that can be spent in the near future to finance educational programs. The relationship (or differences) between governmental activities (reported in the Statement of Net Position and the Statement of Activities) and governmental funds is reconciled in the financial statements.

#### Financial Analysis of the School District as a Whole

The perspective of the Statement of Net Position is of the School District as a whole. Table 1 provides a summary of the School District's net position for fiscal year 2022 as compared to net position for fiscal year 2021.

Table 1
Net Position

	Governmental Activities				
	Fiscal		Fiscal		
	Year 2022		Year 2021		
Assets					
Current and Other Assets	\$ 100,499,453	\$	101,760,839		
Capital Assets, Net	238,677,269		214,755,375		
Total Assets	339,176,722		316,516,214		
Deferred Outflows of Resources	42,862,208		45,243,650		
Total Assets and Deferred Outflows of Resources	382,038,930		361,759,864		
Liabilities					
Current and Other Liabilities	23,128,428		21,272,076		
Long-Term Liabilities	115,710,711		211,328,053		
Total Liabilities	138,839,139		232,600,129		
Deferred Inflows of Resources	92,186,210		20,532,542		
Total Liabilities and Deferred Inflows of Resources	231,025,349		253,132,671		
Net Position					
Net Investment in Capital Assets	218,852,135		187,960,745		
Restricted	23,212,389		32,722,728		
Unrestricted (Deficit)	(91,050,943)		(112,056,280)		
Total Net Position	\$ 151,013,581	\$	108,627,193		

Table 2 shows the changes in net position for fiscal year 2022 as compared to fiscal year 2021.

Table 2 Change in Net Position

		Governmental Activities				
		Fiscal Year		Fiscal Year		
	_	2022		2021		
Revenues						
Program Revenues:						
Charges for Services	\$	<i>' '</i>	\$	,		
Operating Grants and Contributions		90,579,807		78,711,905		
Capital Grants and Contributions	_	1,111,448		13,919,195		
Total Program Revenues	_	92,718,377		93,424,808		
General Revenues:						
Taxes						
Property Taxes						
For Maintenance and Operations		32,268,643		31,880,546		
Other Taxes		105,096		102,140		
Sales Taxes						
Special Purpose Local Option Sales Tax						
For Debt Services		8,603,050		7,128,071		
For Capital Projects		7,852,985		7,662,335		
Other Sales Tax		1,229,987		1,273,884		
Grants and Contributions not Restricted to Specific Programs		9,305,505		7,375,700		
Investment Earnings		154,310		106,192		
Miscellaneous		4,044,103		2,266,594		
Total General Revenues	_	63,563,679		57,795,462		
Total Revenues		156,282,056		151,220,270		
Program Expenses:						
Instruction		69,309,629		79,623,425		
Support Services						
Pupil Services		5,896,662		5,436,612		
Improvement of Instructional Services		4,234,556		3,854,548		
Educational Media Services		1,436,540		1,699,812		
General Administration		1,477,178		1,331,627		
School Administration		4,837,639		5,740,770		
Business Administration		1,600,144		1,715,381		
Maintenance and Operation of Plant		9,461,814		8,171,142		
Student Transportation Services		6,663,606		6,157,228		
Central Support Services		2,147,547		2,143,453		
Other Support Services		237,769		1,680,219		
Operations of Non-Instructional Services						
Enterprise Operations		735,921		452,382		
Community Services		8,735		2,968		
Food Services		5,557,813		4,667,655		
Interest on Long-Term Debt		290,114		307,284		
Total Expenses	_	113,895,667		122,984,506		
	_	· · · · · ·	ه.	· · · · ·		
Increase in Net Position	\$ <u>_</u>	42,386,389	\$	28,235,764		

#### **Governmental Activities**

Instruction comprises 60.9 percent of governmental program expenses.

The Statement of Activities shows the cost of program services and the charges for services and grants offsetting those services. Table 3 shows, for governmental activities, the total cost of services and the net cost of services. That is, it identifies the cost of these services supported by tax revenue and by unrestricted State entitlements.

Table 3
Cost of Services

		Total Cost of Services				Net Cost	ervices	
	_	Fiscal		Fiscal		Fiscal		Fiscal
	_	Year 2022	_	Year 2021	_	Year 2022	-	Year 2021
Instruction	\$	69,309,629	\$	79,623,425	\$	3,936,870	\$	11,177,478
Support Services								
Pupil Services		5,896,662		5,436,612		4,936,072		4,028,585
Improvement of Instructional Services		4,234,556		3,854,548		1,818,130		1,697,340
Educational Media Services		1,436,540		1,699,812		(100,358)		14,304
General Administration		1,477,178		1,331,627		(638,392)		(1,000,961)
School Administration		4,837,639		5,740,770		1,975,565		2,881,625
Business Administration		1,600,144		1,715,381		1,554,489		1,642,289
Maintenance and Operation of Plant		9,461,814		8,171,142		5,737,423		4,340,742
Student Transportation Services		6,663,606		6,157,228		4,462,866		2,131,431
Central Support Services		2,147,547		2,143,453		1,383,871		1,517,705
Other Support Services		237,769		1,680,219		(2,280,343)		1,641,594
Operations of Non-Instructional Services								
Enterprise Operations		735,921		452,382		699,203		437,323
Community Services		8,735		2,968		8,735		2,968
Food Services		5,557,813		4,667,655		(2,606,955)		(1,260,009)
Interest on Long-Term Debt	_	290,114	-	307,284	_	290,114	-	307,284
Total Expenses	\$	113,895,667	\$	122,984,506	\$	21,177,290	\$	29,559,698

Although program revenues make up 59.3 percent of the revenues, the School District is still dependent upon tax revenues for governmental activities. For 2022, 5.7 percent of instruction activities are supported through taxes and other general revenues; for all governmental activities, general revenue support is 18.6 percent.

#### The School District's Funds

The School District's governmental funds are accounted for using the modified accrual basis of accounting. Total governmental funds had revenues of \$156.2 million and expenditures of \$159.9 million. The governmental funds had a decrease in fund balance of \$3.6 million.

#### General Fund Budgeting Highlights

The School District's budget is prepared according to Georgia law. The most significant budgeted fund is the general fund. The budget is amended as needed during any given fiscal year.

The School District budget is adopted at the aggregate level but prepared and presented by fund, function, and object for management control. The budgeting systems are designed to control the total budget but provide flexibility to meet the ongoing programmatic needs of the School District at both the system and school level.

For the general fund, actual revenues of \$139.7 million exceeded the final budget of \$133.2 million by \$6.5 million. The difference is due to a combination of factors, but primarily due to increased property taxes, restoration of austerity reductions resulting in increased state revenues, and school activity accounts that are not budgeted.

Actual expenditures of \$122.4 million were less than the final budget of \$138.0 million by \$15.6 million.

#### **Capital Assets and Debt Administration**

#### Capital Assets

At the end of fiscal year 2022, the School District had \$238.7 million invested in capital assets, net of accumulated depreciation, all in governmental activities. Table 4 shows balances for fiscal year 2022 compared to balances for fiscal year 2021.

Table 4
Capital Assets at June 30
(Net of Depreciation)

	<u></u>	Governmental Activities					
		Fiscal		Fiscal			
		Year 2022	_	Year 2021			
Land	\$	35,957,463	\$	35,957,463			
Construction In Progress		68,448,997		43,695,757			
Buildings and Improvements		115,523,740		119,111,166			
Equipment		6,623,154		5,233,079			
Land Improvements		12,123,915	_	10,757,910			
Total	\$	238,677,269	\$	214,755,375			

#### **Debt Administration**

At June 30, 2022, the School District had \$15.8 million in total debt outstanding with \$8.4 million due within one year. Table 5 shows balances for fiscal year 2022 compared to balances for fiscal year 2021.

Table 5
Debt at June 30

		Governmental Activities						
		Fiscal	Fiscal					
	_	Year 2022	Year 2021					
General Obligation (G.O.) Bonds	\$	7,490,000	\$	14,620,000				
Unamortized Bond Premiums		272,601		733,248				
Refunding Revenue Bonds		6,975,000		7,415,000				
Unamortized Revenue Bond Premiums	_	1,065,559		1,166,083				
Total	\$	15,803,160	\$	23,934,331				

#### **Current Issues**

The following issues are expected to have a significant effect on the financial positions or results of operations:

#### State and Local Economy

Due to the COVID-19 pandemic and the severe negative impact to the United States economy in March 2020, the State of Georgia was forced to reinstate austerity reductions in fiscal year 2021 and fiscal year 2022. However, because state revenues exceeded expectations the austerity reductions were partially eliminated in the mid-year state budget in fiscal year 2021 and the remaining austerity reductions were eliminated in the mid-year state budget in fiscal year 2022. The School District has received significant federal funds through the Education Stabilization Fund programs. The School District's general fund reserve has increased each year for the last six years.

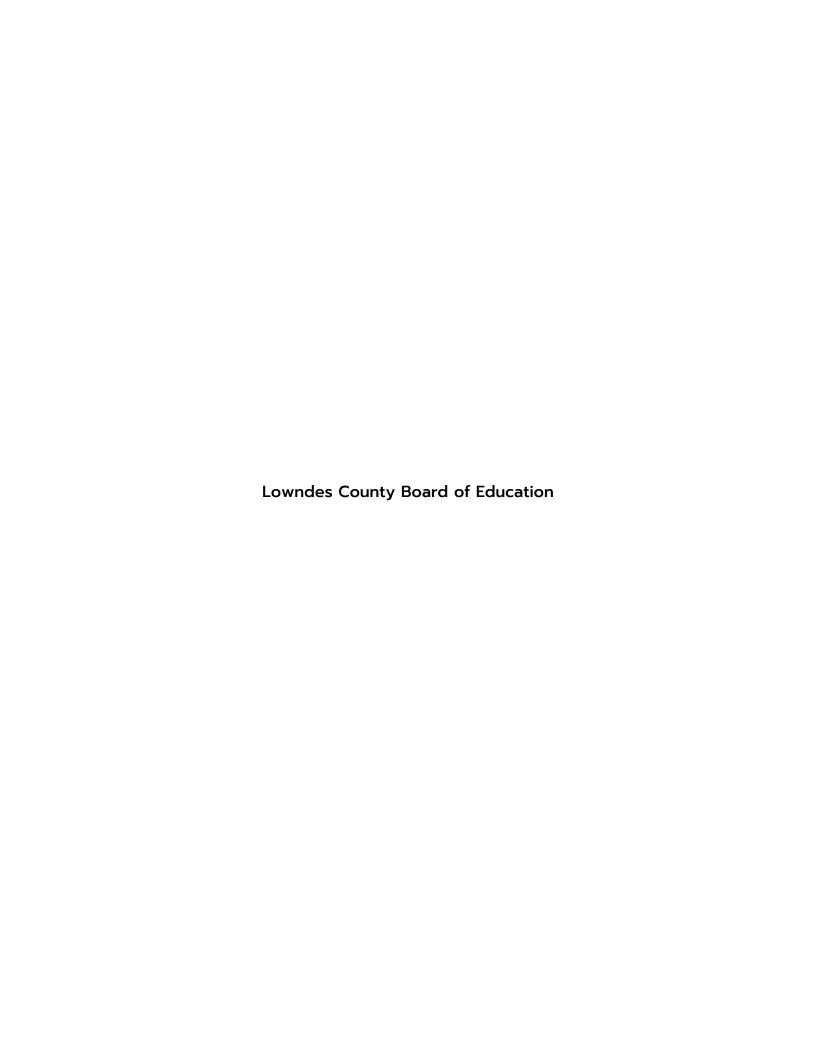
Even with uncertainties regarding future economic stability, the School District is confident about their ability to maximize all available financial resources to provide a quality education for the students in Lowndes County.

#### Capital Outlay Program

The School District continues to invest in its capital outlay program to construct, renovate, and improve campuses throughout the School District. Sales tax revenues continue to remain strong and the School District is planning for the construction of additional facilities to accommodate future growth.

#### Contacting the School District's Financial Management

This financial report is designed to provide our citizens, taxpayers, investors, and creditors with a general overview of the School District's finances and to show the School District's accountability for the money it receives. If you have questions about this report or need additional information, contact Mr. Ken Overman, Assistant Superintendent, at the Lowndes County Board of Education, 1592 Norman Drive, Valdosta, Georgia, 31601. You may also email any questions to kenoverman@lowndes.k12.ga.us or visit our website at www.lowndes.k12.ga.us.



#### LOWNDES COUNTY BOARD OF EDUCATION STATEMENT OF NET POSITION JUNE 30, 2022

	GOVERNMENTAL ACTIVITIES
ASSETS	 7.0.1711125
Cash and Cash Equivalents	\$ 86,376,130.78
Accounts Receivable, Net	
Taxes	3,052,792.29
State Government	9,307,551.98
Federal Government	1,449,226.03
Other	53,279.37
Inventories	259,122.93
Other Current Assets	1,350.05
Capital Assets, Non-Depreciable	104,406,460.42
Capital Assets, Depreciable (Net of Accumulated Depreciation)	 134,270,808.68
Total Assets	339,176,722.53
DEFERRED OUTFLOWS OF RESOURCES	
Deferred Charge on Debt Refunding	170,101.32
Related to Defined Benefit Pension Plan	29,031,574.26
Related to OPEB Plan	13,660,532.00
Total Deferred Outflows of Resources	 42,862,207.58
LIABILITIES	
Accounts Payable	3,933,735.89
Salaries and Benefits Payable	12,717,994.26
Payroll Withholdings Payable	129,797.84
Interest Payable	254,329.01
Contracts Payable	4,672,730.89
Retainages Payable	1,291,839.56
Deposits and Unearned Revenues	128,000.00
Net Pension Liability	38,424,735.00
Net OPEB Liability	61,482,816.00
Long-Term Liabilities	. , . ,
Due Within One Year	8,353,125.98
Due in More Than One Year	7,450,034.41
Total Liabilities	 138,839,138.84
	· ·
DEFERRED INFLOWS OF RESOURCES	
Related to Defined Benefit Pension Plan	57,500,952.00
Related to OPEB Plan	 34,685,258.00
Total Deferred Inflows of Resources	 92,186,210.00
<u>NET POSITION</u>	
Net Investment in Capital Assets	218,852,134.58
Restricted for	
Continuation of Federal Programs	2,585,434.37
Debt Service	8,343,570.99
Capital Projects	12,283,384.67
Unrestricted (Deficit)	 (91,050,943.34)
Total Net Position	\$ 151,013,581.27

#### LOWNDES COUNTY BOARD OF EDUCATION STATEMENT OF ACTIVITIES FOR THE YEAR ENDED JUNE 30, 2022

					PF	ROGRAM REVENUES		NET (EXPENSES)
	_	EXPENSES		CHARGES FOR SERVICES	. <u>-</u>	OPERATING GRANTS AND CONTRIBUTIONS	 CAPITAL GRANTS AND CONTRIBUTIONS	REVENUES AND CHANGES IN NET POSITION
GOVERNMENTAL ACTIVITIES								
Instruction	\$	69,309,628.44	\$	851,544.20	\$	63,982,910.47	\$ 538,303.05 \$	(3,936,870.72)
Support Services								
Pupil Services		5,896,662.25		-		923,895.09	36,695.25	(4,936,071.91)
Improvement of Instructional Services		4,234,555.83		-		2,416,425.99	-	(1,818,129.84)
Educational Media Services		1,436,539.98		-		1,527,231.26	9,666.64	100,357.92
General Administration		1,477,178.23		-		2,093,683.36	21,887.10	638,392.23
School Administration		4,837,638.92		-		2,860,232.25	1,841.82	(1,975,564.85)
Business Administration		1,600,144.19		-		43,974.15	1,681.42	(1,554,488.62)
Maintenance and Operation of Plant		9,461,813.84		-		3,702,160.15	22,230.35	(5,737,423.34)
Student Transportation Services		6,663,606.37		-		1,767,399.70	433,340.70	(4,462,865.97)
Central Support Services		2,147,547.20		-		761,257.59	2,418.56	(1,383,871.05)
Other Support Services		237,769.16		-		2,517,912.65	199.59	2,280,343.08
Operations of Non-Instructional Services								
Enterprise Operations		735,921.43		36,717.93		-	-	(699,203.50)
Community Services		8,735.08		-		-	-	(8,735.08)
Food Services		5,557,813.42		138,860.10		7,982,724.44	43,183.79	2,606,954.91
Interest on Long-Term Debt		290,113.62		-		-	 	(290,113.62)
Total Governmental Activities	\$ _	113,895,667.96	\$	1,027,122.23	\$	90,579,807.10	\$ 1,111,448.27	(21,177,290.36)
	G	eneral Revenues						
		Taxes						
		Property Tax	kes					
				intenance and Oper	ation	ns		32,268,643.08
				d Cars				105,095.93
		Sales Taxes						,
			urpo	se Local Option Sale	es Ta	x		
				ot Services				8,603,049.99
				ital Projects				7,852,984.55
		Other Sal						1,229,987.30
				utions not Restricted	d to s	Specific Programs		9,305,505.00
		Investment Ear						154,310.48
		Miscellaneous	Ū					4,044,102.53
			Gene	eral Revenues				63,563,678.86
		Chang	e in	Net Position				42,386,388.50
		Net Position - E	Begir	nning of Year				108,627,192.77
		Net Position - E	ind c	of Year			\$	151,013,581.27

# LOWNDES COUNTY BOARD OF EDUCATION BALANCE SHEET GOVERNMENTAL FUNDS JUNE 30, 2022

	_	GENERAL FUND	_	CAPITAL PROJECTS FUND	_	DEBT SERVICE FUND	TOTAL
<u>ASSETS</u>							
Cash and Cash Equivalents	\$	66,815,494.53	\$	10,962,736.25	\$	8,597,900.00 \$	86,376,130.78
Accounts Receivable, Net							
Taxes		1,568,351.97		1,484,440.32		-	3,052,792.29
State Government		9,307,551.98		-		-	9,307,551.98
Federal Government		1,449,226.03		-		-	1,449,226.03
Other		53,279.37		-		-	53,279.37
Inventories		259,122.93		=		-	259,122.93
Other Current Assets	_	1,350.05	_	-	_	<u> </u>	1,350.05
Total Assets	\$ _	79,454,376.86	\$ _	12,447,176.57	\$ _	8,597,900.00 \$	100,499,453.43
LIABILITIES							
Accounts Payable	\$	3,769,943.99	\$	163,791.90	\$	- \$	3,933,735.89
Salaries and Benefits Payable		12,717,994.26		-		-	12,717,994.26
Payroll Withholdings Payable		129,797.84		-		-	129,797.84
Contracts Payable		-		4,672,730.89		-	4,672,730.89
Retainages Payable		-		1,291,839.56		-	1,291,839.56
Deposits and Unearned Revenues		128,000.00		-		<u> </u>	128,000.00
Total Liabilities	_	16,745,736.09	_	6,128,362.35	_		22,874,098.44
DEFERRED INFLOWS OF RESOURCES							
Unavailable Revenue - Property Taxes		735,921.37	_	-	_	<u> </u>	735,921.37
FUND BALANCES							
Nonspendable		259,122.93		-		-	259,122.93
Restricted		2,386,720.50		6,318,814.22		8,597,900.00	17,303,434.72
Committed		1,226,797.50		-		-	1,226,797.50
Assigned		24,425,616.49		-		-	24,425,616.49
Unassigned	_	33,674,461.98		-	_	<u> </u>	33,674,461.98
Total Fund Balances	_	61,972,719.40		6,318,814.22	_	8,597,900.00	76,889,433.62
Total Liabilities, Deferred Inflows							
of Resources, and Fund Balances	\$	79,454,376.86	\$	12,447,176.57	\$	8,597,900.00 \$	100,499,453.43

# LOWNDES COUNTY BOARD OF EDUCATION RECONCILIATION OF THE GOVERNMENTAL FUNDS BALANCE SHEET TO THE STATEMENT OF NET POSITION JUNE 30, 2022

Total fund balances - governmental funds (Exhibit "C")	\$ 76,889,433.62
Amounts reported for governmental activities in the Statement of Net Position are different because:	
Capital assets used in governmental activities are not financial resources	
and therefore are not reported in the funds.	
Land \$ 35,957,463.32	
Construction in progress 68,448,997.10	
Buildings and improvements 174,517,215.97	
Equipment 21,044,658.84	
Land improvements 19,863,500.33	
Accumulated depreciation (81,154,566.46)	238,677,269.10
Some liabilities are not due and payable in the current period and,	
therefore, are not reported in the funds.	
Net pension liability \$ (38,424,735.00)	
Net OPEB liability (61,482,816.00)	(99,907,551.00)
Deferred charges or credits on debt refundings are applicable to future periods and are	
therefore not reported in the funds and are amortized over the life of the new debt.	170,101.32
Deferred outflows and inflows of resources related to pensions/OPEB are	
applicable to future periods and, therefore, are not reported in the funds.	
Related to pensions \$ (28,469,377.74)	
Related to OPEB (21,024,726.00)	(49,494,103.74)
Taxes that are not available to pay for current period expenditures are	
deferred in the funds.	735,921.37
Long-term liabilities, and related accrued interest, are not due and payable	
in the current period and therefore are not reported in the funds.	
Bonds payable \$ (14,465,000.00)	
Accrued interest payable (254,329.01)	
Unamortized bond premiums (1,338,160.39)	(16,057,489.40)
Net position of governmental activities (Exhibit "A")	\$ 151,013,581.27


# LOWNDES COUNTY BOARD OF EDUCATION STATEMENT OF REVENUES, EXPENDITURES AND CHANGES IN FUND BALANCES GOVERNMENTAL FUNDS YEAR ENDED JUNE 30, 2022

	GENERAL FUND	CAPITAL PROJECTS FUND	DEBT SERVICE FUND	TOTAL
REVENUES				
Property Taxes	\$ 32,033,661.77 \$	- \$	- \$	32,033,661.77
Sales Taxes	1,229,987.30	7,852,984.55	8,603,049.99	17,686,021.84
State Funds	75,427,438.66	-	-	75,427,438.66
Federal Funds	25,853,163.88	-	-	25,853,163.88
Charges for Services	1,027,122.23	-	-	1,027,122.23
Investment Earnings	111,247.46	43,063.02	-	154,310.48
Miscellaneous	4,044,102.53	-	-	4,044,102.53
Total Revenues	139,726,723.83	7,896,047.57	8,603,049.99	156,225,821.39
EXPENDITURES				
Current				
Instruction	74,974,913.10	717,520.45	-	75,692,433.55
Support Services				
Pupil Services	5,936,025.01	138,872.45	-	6,074,897.46
Improvement of Instructional Services	4,676,883.37	-	-	4,676,883.37
Educational Media Services	1,584,707.05	-	-	1,584,707.05
General Administration	1,431,663.12	-	-	1,431,663.12
School Administration	5,625,810.31	-	-	5,625,810.31
Business Administration	1,697,848.24	-	-	1,697,848.24
Maintenance and Operation of Plant	9,824,975.44	10,459.38	-	9,835,434.82
Student Transportation Services	7,874,262.15	125,176.39	-	7,999,438.54
Central Support Services	2,275,972.83	182,174.39	-	2,458,147.22
Other Support Services	318,881.96	-	-	318,881.96
Enterprise Operations	735,921.43	-	-	735,921.43
Community Services	8,735.08	-	-	8,735.08
Food Services Operation	5,435,800.52	-	-	5,435,800.52
Capital Outlay	-	27,696,646.56	-	27,696,646.56
Debt Services				
Principal	-	-	7,570,000.00	7,570,000.00
Dues and Fees	-	-	5,150.00	5,150.00
Interest	-	-	1,009,696.10	1,009,696.10
Total Expenditures	122,402,399.61	28,870,849.62	8,584,846.10	159,858,095.33
Revenues over (under) Expenditures	17,324,324.22	(20,974,802.05)	18,203.89	(3,632,273.94)
OTHER FINANCING SOURCES (USES)				
Transfers In	_	8,600,000.00	-	8,600,000.00
Transfers Out	(8,600,000.00)	-	-	(8,600,000.00)
Total Other Financing Sources (Uses)	(8,600,000.00)	8,600,000.00		-
Net Change in Fund Balances	8,724,324.22	(12,374,802.05)	18,203.89	(3,632,273.94)
Fund Balances - Beginning	53,248,395.18	18,693,616.27	8,579,696.11	80,521,707.56
Fund Balances - Ending	\$ 61,972,719.40 \$	6,318,814.22 \$	8,597,900.00 \$	76,889,433.62

# LOWNDES COUNTY BOARD OF EDUCATION RECONCILIATION OF THE GOVERNMENTAL FUNDS STATEMENT OF REVENUES, EXPENDITURES AND CHANGES IN FUND BALANCES TO THE STATEMENT OF ACTIVITIES

JUNE 30, 2022

Net change in fund balances total governmental funds (Exhibit "E")			\$	(3,632,273.94)
Amounts reported for governmental activities in the Statement of Activities are				
different because:				
Governmental funds report capital outlays as expenditures. However,				
in the Statement of Activities, the cost of capital assets is allocated over				
their estimated useful lives as depreciation expense.				
Capital outlay	\$	29,106,287.00		
Depreciation expense	Ψ.	(5,148,003.44)		23,958,283.56
Sept colored Chapterise	_	(3)1 (3)0031 (1)		20,550,200.50
The net effect of various miscellaneous transactions involving capital assets				
(i.e., sales, trade-ins, donations, and disposals) is to decrease net position.				(36,389.10)
Taxes reported in the Statement of Activities that do not provide current				
financial resources are not reported as revenues in the funds.				340,077.24
The issuance of long-term debt provides current financial resources to				
governmental funds, while the repayment of the principal of long-term debt				
consumes the current financial resources of governmental funds. Neither				
transaction, however, has any effect on net position. Also, governmental funds				
report the effect of premiums, discounts and the difference between the				
carrying value of refunded debt and the acquisition cost of refunded debt when debt is first issued. These amounts are deferred and amortized in the Statement				
of Activities.				
Amortization of deferred charge on refunding of bonds	\$	(16,047.29)		
G.O. bond principal retirements	ş	7,130,000.00		
Revenue bond payments		440,000.00		
Amortization of bond premium		561,170.59		8,115,123.30
	_			
District pension/OPEB contributions are reported as expenditures in the				
governmental funds when made. However, they are reported as deferred				
outflows of resources in the Statement of Net Position because the reported				
net pension/OPEB liability is measured a year before the District's report date.				
Pension/OPEB expense, which is the change in the net pension/OPEB liability				
adjusted for changes in deferred outflows and inflows of resources related				
to pensions/OPEB, is reported in the Statement of Activities.		40 505 357 36		
Pension expense	\$	10,585,357.26		12 467 100 26
OPEB expense	_	2,881,751.00		13,467,108.26
Some items reported in the Statement of Activities do not require the use of				
current financial resources and therefore are not reported as expenditures in				
governmental funds.				
Net decrease in accrued interest			_	174,459.18
Change in net position of governmental activities (Exhibit "B")			\$	42,386,388.50
			_	, ,



#### NOTE 1: DESCRIPTION OF SCHOOL DISTRICT AND REPORTING ENTITY

#### **Reporting Entity**

The Lowndes County Board of Education (School District) was established under the laws of the State of Georgia and operates under the guidance of a board elected by the voters and a Superintendent appointed by the Board. The School District is organized as a separate legal entity and has the power to levy taxes and issue bonds. Its budget is not subject to approval by any other entity. Accordingly, the School District is a primary government and consists of all the organizations that compose its legal entity.

#### NOTE 2: SUMMARY OF SIGNIFICANT ACCOUNTING POLICIES

The accompanying financial statements of the School District have been prepared in conformity with generally accepted accounting principles (GAAP) as prescribed by the Governmental Accounting Standards Board (GASB). GASB is the accepted standard-setting body for governmental accounting and financial reporting principles. The most significant of the School District's accounting policies are described below.

#### **Basis of Presentation**

The School District's basic financial statements are collectively comprised of the government-wide financial statements, fund financial statements and notes to the basic financial statements. The government-wide statements focus on the School District as a whole, while the fund financial statements focus on major funds. Each presentation provides valuable information that can be analyzed and compared between years and between governments to enhance the information's usefulness.

#### Government-Wide Statements:

The Statement of Net Position and the Statement of Activities display information about the financial activities of the overall School District. Eliminations have been made to minimize the double counting of internal activities. Governmental activities generally are financed through taxes, intergovernmental revenues, and other nonexchange transactions.

The Statement of Net Position presents the School District's assets, deferred outflows of resources, deferred inflows of resources and liabilities, with the difference reported as net position. Net position is reported in three categories as follows:

- 1. **Net investment in capital assets** consists of the School District's total investment in capital assets, net of accumulated depreciation, and reduced by outstanding debt obligations related to those capital assets. To the extent debt has been incurred but not yet expended for capital assets, such amounts are not included as a component of net investment in capital assets.
- 2. **Restricted net position** consists of resources for which the School District is legally or contractually obligated to spend in accordance with restrictions imposed by external third parties or imposed by law through constitutional provisions or enabling legislation.
- Unrestricted net position consists of resources not meeting the definition of the two
  preceding categories. Unrestricted net position often has constraints on resources imposed by
  management which can be removed or modified.

The Statement of Activities presents a comparison between direct expenses and program revenues for each function of the School District's governmental activities.

Direct expenses are those that are specifically associated with a program or function and, therefore, are clearly identifiable to a particular function. Indirect expenses (expenses of the School District related to the administration and support of the School District's programs, such as office and maintenance personnel and accounting) are not allocated to programs.

Program revenues include (a) charges paid by the recipients of goods or services offered by the programs and (b) grants and contributions that are restricted to meeting the operational or capital requirements of a particular program. Revenues that are not classified as program revenues, including all taxes, are presented as general revenues.

#### Fund Financial Statements

The fund financial statements provide information about the School District's funds. Eliminations have been made to minimize the double counting of internal activities. The emphasis of fund financial statements is on major governmental funds, each displayed in a separate column.

The School District reports the following major governmental funds:

- The general fund is the School District's primary operating fund. It accounts for and reports all financial resources not accounted for and reported in another fund.
- The capital projects fund accounts for and reports financial resources including Education Special Purpose Local Option Sales Tax (ESPLOST) and bond proceeds that are restricted, committed or assigned for capital outlay expenditures, including the acquisition or construction of capital facilities and other capital assets.
- The debt service fund accounts for and reports financial resources that are restricted, committed, or assigned including taxes (sales) legally restricted for the payment of general longterm principal and interest.

#### **Basis of Accounting**

The basis of accounting determines when transactions are reported on the financial statements. The government-wide financial statements are reported using the economic resources measurement focus and the accrual basis of accounting. Revenues are recorded when earned and expenses are recorded at the time liabilities are incurred, regardless of when the related cash flows take place. Nonexchange transactions, in which the School District gives (or receives) value without directly receiving (or giving) equal value in exchange, include property taxes, sales taxes, and grants. On an accrual basis, revenue from property taxes is recognized in the fiscal year for which the taxes are levied. Revenue from sales taxes is recognized in the fiscal year in which the underlying transaction (sale) takes place. Revenue from grants is recognized in the fiscal year in which all eligibility requirements have been satisfied.

The School District uses funds to report on its financial position and the results of its operations. Fund accounting is designed to demonstrate legal compliance and to aid financial management by segregating transactions related to certain governmental functions or activities. A fund is a separate accounting entity with a self-balancing set of accounts.

Governmental funds are reported using the current financial resources measurement focus and the modified accrual basis of accounting. Under this method, revenues are recognized when measurable and available. The School District considers certain revenues reported in the governmental funds to be available if they are collected within 60 days after year-end. The School District considers all intergovernmental revenues to be available if they are collected within 120 days after year-end. Property taxes, sales taxes and interest are considered to be susceptible to accrual. Expenditures are recorded when the related fund liability is incurred, except for principal and interest on general long-term debt, which are recognized as expenditures to the extent they have matured. Capital asset acquisitions are reported as expenditures in governmental funds. Proceeds of general long-term liabilities are reported as other financing sources.

The School District funds certain programs by a combination of specific cost-reimbursement grants, categorical grants, and general revenues. Thus, when program costs are incurred, there are both restricted and unrestricted resources available to finance the program. It is the School District's policy to first apply grant resources to such programs, followed by cost-reimbursement grants, then general revenues.

#### **New Accounting Pronouncements**

In fiscal year 2022, the School District adopted Governmental Accounting Standards Board (GASB) Statement No. 87, *Leases*. The primary objective of this statement is to better meet the information needs of financial statement users by improving accounting and financial reporting for leases by governments. This statement increases the usefulness of government's financial statements by requiring recognition of certain lease assets and liabilities for leases that previously were classified as operating leases and recognized as inflows of resources or outflows of resources based on the payment provisions of the contract. It establishes a single model for lease accounting based on the foundational principle that leases are financings of the right to use an underlying asset. The adoption of this statement did not have an impact on the School District's financial statements.

#### Cash and Cash Equivalents

Cash and cash equivalents consist of cash on hand, demand deposits, investments in the State of Georgia local government investment pool (Georgia Fund 1) and short-term investments with original maturities of three months or less from the date of acquisition in authorized financial institutions. Official Code of Georgia Annotated (O.C.G.A.) §45-8-14 authorizes the School District to deposit its funds in one or more solvent banks, insured Federal savings and loan associations or insured chartered building and loan associations.

#### **Receivables**

Receivables consist of amounts due from property and sales taxes, grant reimbursements due on Federal, State or other grants for expenditures made but not reimbursed and other receivables disclosed from information available. Receivables are recorded when either the asset or revenue recognition criteria has been met. Receivables recorded on the basic financial statements do not include any amounts which would necessitate the need for an allowance for uncollectible receivables.

#### **Inventories**

#### Food Inventories

On the basic financial statements, inventories of donated food commodities used in the preparation of meals are reported at their Federally assigned value and purchased foods inventories are reported at cost (calculated on the first-in, first-out basis). The School District uses the consumption method to account for inventories whereby donated food commodities are recorded as an asset and as revenue when received, and expenses/expenditures are recorded as the inventory items are used. Purchased foods are recorded as an asset when purchased and expenses/expenditures are recorded as the inventory items are used.

### **Capital Assets**

On the government-wide financial statements, capital assets are recorded at cost where historical records are available and at estimated historical cost based on appraisals or deflated current replacement cost where no historical records exist. Donated capital assets are recorded at the acquisition value on the date donated. The cost of normal maintenance and repairs that do not add to the value of assets or materially extend the useful lives of the assets is not capitalized. The School District does not capitalize book collections or works of art.

Capital acquisition and construction are recorded as expenditures in the governmental fund financial statements at the time of purchase (including ancillary charges), and the related assets are reported as capital assets in the governmental activities column in the government-wide financial statements.

Depreciation is computed using the straight-line for all assets, except land, and is used to allocate the actual or estimated historical cost of capital assets over estimated useful lives.

Capitalization thresholds and estimated useful lives of capital assets reported in the government-wide statements are as follows:

	Capitalization	Estimated
	Policy	Useful Life
Land	Any Amount	N/A
Land Improvements	\$ 100,000.00	20 to 50 years
Buildings and Improvements	\$ 50,000.00	15 to 50 years
Equipment	\$ 25,000.00	5 to 30 years
Intangible Assets	\$ 1,000,000.00	30 years

#### **Deferred Outflows/Inflows of Resources**

In addition to assets, the statement of financial position will report a separate section for deferred outflows of resources. This separate financial statement element represents a consumption of resources that applies to a future period(s) and therefore will not be recognized as an outflow of resources (expense/expenditure) until then.

In addition to liabilities, the statement of financial position will report a separate section for deferred inflows of resources. This separate financial statement element represents an acquisition of resources that applies to a future period(s) and therefore will not be recognized as an inflow of resources (revenue) until that time.

#### Long-Term Liabilities and Bond Discounts/Premiums

In the School District's government-wide financial statements, outstanding debt is reported as liabilities. Bond premiums and discounts and the difference between the reacquisition price and the net carrying value of refunded debt are deferred and amortized over the life of the bonds using the straight-line method. To conform to generally accepted accounting principles, bond premiums and discounts should be amortized using the effective interest method. The effect of this deviation is deemed to be immaterial to the fair presentation of the basic financial statements. Bond issuance costs are recognized as an outflow of resources in the fiscal year in which the bonds are issued.

In the governmental fund financial statements, the School District recognizes the proceeds of debt and premiums as other financing sources of the current period. Bond issuance costs are reported as debt service expenditures.

#### **Pensions**

For purposes of measuring the net pension liability, deferred outflows of resources and deferred inflows of resources related to pensions, and pension expense, information about the pension plan's fiduciary net position and additions to/deductions from the plan's fiduciary net position have been determined on the same basis as they are reported by the plan. For this purpose, benefit payments (including refunds of employee contributions) are recognized when due and payable in accordance with the benefit terms. Investments are reported at fair value.

## Post-Employment Benefits Other Than Pensions (OPEB)

For purposes of measuring the net OPEB liability, deferred outflows of resources and deferred inflows of resources related to OPEB, and OPEB expense, information about the fiduciary net position of the Georgia School Employees Post-Employment Benefit Fund (School OPEB Fund) and additions to/deductions from School OPEB Fund fiduciary net position have been determined on the same basis as they are reported by School OPEB Fund. For this purpose, benefit payments are recognized when due and payable in accordance with the benefit terms. Investments are reported at fair value.

#### **Fund Balances**

Fund balance for governmental funds is reported in classifications that comprise a hierarchy based primarily on the extent to which the government is bound to honor constraints on the specific purposes for which amounts in those funds can be spent.

The School District's fund balances are classified as follows:

**Nonspendable** consists of resources that cannot be spent either because they are in a nonspendable form or because they are legally or contractually required to be maintained intact.

**Restricted** consists of resources that can be used only for specific purposes pursuant to constraints either (1) externally imposed by creditors, grantors, contributors, or laws and regulations of other governments or (2) imposed by law through constitutional provisions or enabling legislation.

**Committed** consists of resources that can be used only for specific purposes pursuant to constraints imposed by formal action of the Board. The Board is the School District's highest level of decision-making authority, and the formal action that is required to be taken to establish, modify, or rescind a

fund balance commitment is a resolution approved by the Board. Committed fund balance also should incorporate contractual obligations to the extent that existing resources in the fund have been specifically committed for use in satisfying those contractual requirements.

**Assigned** consists of resources constrained by the School District's intent to be used for specific purposes but are neither restricted nor committed. The intent should be expressed by (1) the Board or (2) the budget or finance committee, or the Superintendent, or designee, to assign amounts to be used for specific purposes.

**Unassigned** consists of resources within the general fund not meeting the definition of any aforementioned category. The general fund should be the only fund that reports a positive unassigned fund balance amount. In other governmental funds, it may be necessary to report a negative unassigned fund balance.

#### **Use of Estimates**

The preparation of the financial statements in conformity with accounting principles generally accepted in the United States requires management to make estimates and assumptions that affect the amounts reported in the financial statements and accompanying notes. Actual results may differ from those estimates.

### **Property Taxes**

The Lowndes County Board of Commissioners adopted the property tax levy for the 2021 tax digest year (calendar year) on August 9, 2021 (levy date) based on property values as of January 1, 2021. Taxes were due on November 15, 2021 (lien date). Taxes collected within the current fiscal year or within 60 days after year-end on the 2021 tax digest are reported as revenue in the governmental funds for fiscal year 2022. The Lowndes County Tax Commissioner bills and collects the property taxes for the School District. Property tax revenues, at the fund reporting level, during the fiscal year ended June 30, 2022, for maintenance and operations amounted to \$28,304,887.94.

The tax millage rate levied for the 2021 tax digest year (calendar year) for the School District was as follows (a mill equals \$1 per thousand dollars of assessed value):

School Operations 15.96 mills

Additionally, Title Ad Valorem Tax revenues, at the fund reporting level, amounted to \$3,623,677.90 during fiscal year ended June 30, 2022.

#### Sales Taxes

Education Special Purpose Local Option Sales Tax (ESPLOST), at the fund reporting level, during the year amounted to \$16,456,034.54 and is to be used for capital outlay for educational purposes or debt service. This sales tax was authorized by local referendum and the sales tax must be re-authorized at least every five years.

#### **NOTE 3: BUDGETARY DATA**

The budget is a complete financial plan for the School District's fiscal year and is based upon careful estimates of expenditures together with probable funding sources. The budget is legally adopted each year for the general, debt service, and capital projects funds. There is no statutory prohibition regarding over expenditure of the budget at any level. The budget for all governmental funds, except the various

school activity (principal) accounts, is prepared and adopted by fund, function and object. The legal level of budgetary control was established by the Board at the aggregate fund level. The budget for the general fund was prepared in accordance with accounting principles generally accepted in the United States of America.

The budgetary process begins with the School District's administration presenting an initial budget for the Board's review. The administration makes revisions as necessary based on the Board's guidelines, and a tentative budget is approved. After approval of this tentative budget by the Board, such budget is advertised at least once in a newspaper of general circulation in the locality, as well as the School District's website. At the next regularly scheduled meeting of the Board after advertisement, the Board receives comments on the tentative budget, makes revisions as necessary and adopts a final budget. The approved budget is then submitted, in accordance with provisions of O.C.G.A. §20-2-167(c), to the Georgia Department of Education. The Board may increase or decrease the budget at any time during the year. All unexpended budget authority lapses at fiscal year-end.

See the General Fund Schedule of Revenues, Expenditures and Changes in Fund Balances – Budget to Actual in the Supplementary Information Section for a detail of any over/under expenditures during the fiscal year under review.

#### NOTE 4: DEPOSITS AND CASH EQUIVALENTS

#### Collateralization of Deposits

O.C.G.A. § 45-8-12 provides that there shall not be on deposit at any time in any depository for a time longer than ten days a sum of money which has not been secured by surety bond, by guarantee of insurance, or by collateral. The aggregate of the face value of such surety bond and the market value of securities pledged shall be equal to not less than 110% of the public funds being secured after the deduction of the amount of deposit insurance. If a depository elects the pooled method (O.C.G.A. § 45-8-13.1) the aggregate of the market value of the securities pledged to secure a pool of public funds shall be not less than 110% of the daily pool balance.

Acceptable security for deposits consists of any one of or any combination of the following:

- (1) Surety bond signed by a surety company duly qualified and authorized to transact business within the State of Georgia,
- (2) Insurance on accounts provided by the Federal Deposit Insurance Corporation,
- (3) Bonds, bills, notes, certificates of indebtedness or other direct obligations of the United States or of the State of Georgia,
- (4) Bonds, bills, notes, certificates of indebtedness or other obligations of the counties or municipalities of the State of Georgia,
- (5) Bonds of any public authority created by the laws of the State of Georgia, providing that the statute that created the authority authorized the use of the bonds for this purpose,
- (6) Industrial revenue bonds and bonds of development authorities created by the laws of the State of Georgia, and
- (7) Bonds, bills, notes, certificates of indebtedness, or other obligations of a subsidiary corporation of the United States government, which are fully guaranteed by the United States government both as to principal and interest or debt obligations issued by or securities guaranteed by the

Federal Land Bank, the Federal Home Loan Bank, the Federal Intermediate Credit Bank, the Central Bank for Cooperatives, the Farm Credit Banks, the Federal Home Loan Mortgage Association, and the Federal National Mortgage Association.

#### Categorization of Deposits

Custodial credit risk is the risk that in the event of a bank failure, the School District's deposits may not be returned to it. The School District does not have a deposit policy for custodial credit risk. At June 30, 2022, the School District had deposits with a carrying amount of \$78,067,975.16, and a bank balance of \$78,162,258.19. The bank balances insured by Federal depository insurance were \$1,251,300.60 and the bank balances collateralized with securities held by the pledging financial institution's trust department or agent in the School District's name were \$76,725,562.36.

At June 30, 2022, \$185,395.23 of the School District's bank balances was exposed to custodial credit risk. This balance was in the State's Secure Deposit Program (SDP).

The School District participates in the State's Secure Deposit Program (SDP), a multi-bank pledging pool. The SDP requires participating banks that accept public deposits in Georgia to operate under the policy and procedures of the program. The Georgia Office of State Treasurer (OST) sets the collateral requirements and pledging level for each covered depository. There are four tiers of collateralization levels specifying percentages of eligible securities to secure covered deposits: 25%, 50%, 75%, and 110%. The SDP also provides for collateral levels to be increased in the amount of up to 125% if economic or financial conditions warrants. The program lists the types of eligible criteria. The OST approves authorized custodians.

In accordance with the SDP, if a covered depository defaults, losses to public depositors are first satisfied with any applicable insurance, followed by demands of payment under any letters of credit or sale of the covered depository collateral. If necessary, any remaining losses are to be satisfied by assessments made against the other participating covered depositories. Therefore, for disclosure purposes, all deposits of the SDP are considered to be fully collateralized.

Reconciliation of cash and cash equivalents balances to carrying value of deposits:

Cash and cash equivalents  Statement of Net Position	\$ 86,376,130.78
Less: Cash on hand	1,500.00
Investment pools reported as cash and cash equivalents	1,300.00
Georgia Fund 1	 8,306,655.62
Total carrying value of deposits - June 30, 2022	\$ 78,067,975.16

#### Categorization of Cash Equivalents

The School District reported cash equivalents of \$8,306,655.62 in Georgia Fund 1, a local government investment pool, which is included in the cash balances above. Georgia Fund 1 is not registered with the SEC as an investment company and does not operate in a manner consistent with the SEC's Rule 2a-7 of the Investment Company Act of 1940. The investment is valued at the pool's share price, \$1.00 per

share, which approximates fair value. The pool is an AAAf rated investment pool by Standard and Poor's. The weighted average maturity of Georgia Fund 1 may not exceed 60 days. The weighted average maturity for Georgia Fund 1 on June 30, 2022, was 43 days.

Georgia Fund 1, administered by the State of Georgia, Office of the State Treasurer, is not required to be categorized since the School District did not own any specific identifiable securities in the pool. The investment policy of the State of Georgia, Office of the State Treasurer for the Georgia Fund 1, does not provide for investment in derivatives or similar investments. Additional information on the Georgia Fund 1 is disclosed in the State of Georgia Annual Comprehensive Financial Report, which is publicly available at <a href="https://sao.georgia.gov/statewide-reporting/acfr">https://sao.georgia.gov/statewide-reporting/acfr</a>.

### **NOTE 5: CAPITAL ASSETS**

The following is a summary of changes in the capital assets for governmental activities during the fiscal year:

	Balances July 1, 2021			Increases		Decreases		Balances June 30, 2022
Governmental Activities								
Capital Assets,								
Not Being Depreciated:								
Land		957,463.32	\$	-	\$	-	\$	35,957,463.32
Construction in Progress	43,	695,757.23	_	24,753,239.87	_	-	_	68,448,997.10
Total Capital Assets								
Not Being Depreciated	79,	653,220.55	_	24,753,239.87	_	-	_	104,406,460.42
Capital Assets,								
Being Depreciated:								
Buildings and Improvements	174.	517,215.97		_		_		174,517,215.97
Equipment		938,277.93		2,508,287.81		401,906.90		21,044,658.84
Land Improvements		018,741.01		1,844,759.32		-		19,863,500.33
Less Accumulated								
Depreciation:								
Buildings and Improvements	55,	406,050.74		3,587,425.84		-		58,993,476.58
Equipment	13,	705,198.81		1,081,823.84		365,517.80		14,421,504.85
Land Improvements	7,	260,831.27	_	478,753.76	_		_	7,739,585.03
Total Capital Assets,								
Being Depreciated, Net	135,	102,154.09	. <u>-</u>	(794,956.31)	_	36,389.10	_	134,270,808.68
Governmental Activities								
Capital Assets - Net	\$ 214,	755,374.64	\$_	23,958,283.56	\$_	36,389.10	\$_	238,677,269.10

Current year depreciation expense by function is as follows:

Instruction		\$ 3,452,897.52
Support Services		
Pupil Services	\$ 235,378.45	
<b>Educational Media Services</b>	62,005.80	
General Administration	140,392.86	
School Administration	11,814.21	
<b>Business Administration</b>	10,785.29	
Maintenance and Operation of Plant	142,594.61	
Student Transportation Services	798,342.17	
Central Support Services	15,513.67	
Other Support Services	 1,280.25	1,418,107.31
Food Services		 276,998.61
		\$ 5,148,003.44

### **NOTE 6: INTERFUND TRANSFERS**

Interfund transfers for the year ended June 30, 2022, consisted of the following:

	_1	Transfers From		
		General		
Transfers to	Fund			
		_		
Capital Projects Fund	\$	8,600,000.00		

Transfers are used to move property tax revenues collected by the general fund to the capital projects fund as required match or supplemental funding source for capital construction projects.

## **NOTE 7: LONG-TERM LIABILITIES**

The changes in long-term liabilities during the fiscal year for governmental activities were as follows:

		Governmental Activities									
	_	Balance July 1, 2021		Additions		Deductions	_	Balance June 30, 2022	_	Due Within One Year	
General Obligation (G.O.) Bonds Unamortized (G.O.) Bond Premiums Revenue Bonds Unamortized Revenue Bond Premiums	\$	14,620,000.00 733,247.73 7,415,000.00 1,166,083.25	\$	- - - -	\$	7,130,000.00 460,646.17 440,000.00 100,524.42	\$	7,490,000.00 272,601.56 6,975,000.00 1,065,558.83	\$	7,490,000.00 272,601.56 490,000.00 100,524.42	
	\$_	23,934,330.98	\$	-	\$_	8,131,170.59	\$	15,803,160.39	\$_	8,353,125.98	

### **General Obligation Bonds**

The School District's bonded debt consists of general obligation bonds that are generally noncallable with interest payable semiannually. Bond proceeds primarily pay for acquiring or constructing capital facilities. The School District repays general obligation bonds from voter-approved proceeds of the Education Special Purpose Local Options Sales Taxes (ESPLOST). General obligation bonds are direct obligations and pledge the full faith and credit of the School District.

The School District had no unused line of credit or outstanding notes from direct borrowings and direct placements related to governmental activities as of June 30, 2022. In the event the entity is unable to make the principal and interest payments using proceeds from the Education Special Purpose Local Option Sales Tax (ESPLOST), the debt will be satisfied from a direct annual ad valorem tax levied upon all taxable property within the School District. Additional security is provided by the State of Georgia Intercept Program which allows for state appropriations entitled to the School District to be transferred to the Debt Service Account Custodian for the payment of debt.

Of the total amount originally authorized, \$76,080,000.00 remains unissued. General obligation bonds currently outstanding are as follows:

	Interest		Maturity			Amount
Description	Rate	Issue Date	Date	Amount Issued		Outstanding
					_	_
General Government - Series 2019	5.00%	11/6/2019	2/1/2023 \$	14,620,000.00	\$_	7,490,000.00

The following schedule details debt service requirements to maturity for the School District's total general obligation bonds payable:

	_	General Oblig		Unamortized			
Fiscal Year Ended June 30:		Principal		Interest		Bond Premium	
2023	\$_	7,490,000.00	\$_	374,500.00	\$	272,601.56	

#### **Revenue Bonds**

The School District entered into a contract with the Lowndes County Public Facilities Authority, dated December 30, 2020, for the issuance of revenue bonds to provide funds for refunding an energy efficiency lease with Ameris Bank. Under the terms of the contract, the Lowndes County Public Facilities Authority issued \$7,415,000.00 in revenue bonds on behalf of the School District. The obligation of the School District is absolute and unconditional so long as any of the bonds remain outstanding. Under the contract, the School District will exercise its power of taxation to the extent necessary to pay the amounts required to be paid by the contract.

Additional security is provided by the State of Georgia Intercept Program which allows for state appropriations entitled to the School District to be transferred to the Debt Service Account Custodian for the payment of debt.

Debt currently outstanding under revenue bonds is as follows:

Interest						
Purpose	Rates	Issue Date	Maturity Date	Amount Issued	Outstanding	
Lowndes County School District Projects	3.00% - 4.00%	12/30/2020	2/1/2033 \$	7,415,000.00 \$	6,975,000.00	

The following is a schedule of total revenue bond payments:

		Revenue Bond			_	Unamortized	
Fiscal Year Ended June 30:		Principal	_	Interest	_	Bond Premium	
2023	\$	490,000.00	\$	243,400.00	\$	100,524.42	
2024		520,000.00		228,700.00		100,524.42	
2025		555,000.00		213,100.00		100,524.42	
2026		590,000.00		196,450.00		100,524.42	
2027		635,000.00		172,850.00		100,524.42	
2028 - 2032		3,920,000.00		453,250.00		502,622.10	
2033		265,000.00	_	7,950.00	_	60,314.63	
Total Principal and Interest	\$_	6,975,000.00	\$	1,515,700.00	\$	1,065,558.83	

#### **NOTE 8: RISK MANAGEMENT**

#### Insurance

#### Commercial Insurance

The School District is exposed to various risks of loss related to torts; theft of, damage to and destruction of assets; errors or omissions; job related illness or injuries to employees; and natural disasters. Except as described below, the School District carries commercial insurance for these risks. Settled claims resulting from these insured risks have not exceeded commercial insurance coverage in any of the past three fiscal years.

#### **Unemployment Compensation**

The School District is self-insured with regard to unemployment compensation claims. In connection with this program, a self-insurance reserve has been established within the general fund by the School District. The School District accounts for claims within the general fund with expenses/expenditures and liability being reported when it is probable that a loss has occurred, and the amount of that loss can be reasonably estimated.

Changes in the unemployment compensation claims liability during the last two fiscal years are as follows:

		Beginning		Claims and				
		of Year		Changes in		Claims		End of Year
		Liability		Estimates		Paid		Liability
	_		_	_	-	_	_	
2021	\$	<u>-</u>	\$	32,180.95	\$	32,180.95	\$	
2022	\$	-	\$ <b>-</b>	2,465.00	\$	2,465.00	\$ <b>-</b>	-

#### **Surety Bond**

The School District purchased a surety bond to provide additional insurance coverage as follows:

Position Covered	 Amount
Superintendent	\$ 25,000.00

#### NOTE 9: FUND BALANCE CLASSIFICATION DETAILS

The School District's financial statements include the following amounts presented in the aggregate at June 30, 2022:

Nonspendable			
Inventories		\$	259,122.93
Restricted			
Continuation of Federal Programs	\$ 2,386,720.50		
Capital Projects	6,318,814.22		
Debt Service	8,597,900.00	_	17,303,434.72
Committed			
School Activity Accounts			1,226,797.50
Assigned			
Local Capital Outlay Projects	\$ 24,000,000.00		
Self-Insurance	425,616.49	_	24,425,616.49
Unassigned		_	33,674,461.98
Fund Balance, June 30, 2022		\$	76,889,433.62

When multiple categories of fund balance are available for an expenditure, the School District will start with the most restricted category and spend those funds first before moving down to the next category with available funds.

#### NOTE 10: BROADBAND SPECTRUM AGREEMENT

Effective June 17, 2008, the School District entered into a 10-year agreement with Utopian Wireless Corporation, now Spectrum Holdings, for the use of excess spectrum capacity on Education Broadband Service licenses currently held by School District. On December 13, 2018, this agreement was renewed for another 10-year term. These licenses were granted to the School District by the Federal

Communications Commission. The agreement requires monthly payments over the term of the agreement, of which \$18,000.00 was recognized during fiscal year 2022 as a general revenue on the Statement of Activities.

#### **NOTE 11: SIGNIFICANT COMMITMENTS**

#### **Commitments Under Construction Contracts**

The following is an analysis of significant outstanding construction or renovation contracts executed by the School District as of June 30, 2022, together with funding available:

Project		Unearned Executed Contracts (1)		Payments through June 30, 2022 (2)		Funding Available From State (1)
New Lowndes High School Facility	\$	8,139,045.56	\$	63,161,224.90	\$	1,477,937.20
Renovations to the Visitor Side of Martin Stadium		202,014.76		1,270,574.16		-
Lowndes High School Multi-purpose Building and						
Tennis Courts		5,650,366.75		3,490,276.91		-
Martin Stadium Lighting		72,643.00		297,357.00		-
Hahira Elementary School Driveway Improvements		61,073.63		170,318.37		-
Bus Wash System	_	93,122.50		72,662.50		
	\$_	14,218,266.20	\$	68,462,413.84	\$	1,477,937.20

- (1) The amounts described are not reflected in the basic financial statements.
- (2) Payments include contracts and retainages payable at year end.

#### NOTE 12: SIGNIFICANT CONTINGENT LIABILITIES

#### **Federal Grants**

Amounts received or receivable principally from the Federal government are subject to audit and review by grantor agencies. This could result in requests for reimbursement to the grantor agency for any costs which are disallowed under grant terms. Any disallowances resulting from the grantor audit may become a liability of the School District. However, the School District believes that such disallowances, if any, will be immaterial to its overall financial position.

#### Litigation

The School District is a defendant in various legal proceedings pertaining to matters incidental to the performance of routine School District operations. The ultimate disposition of these proceedings is not presently determinable but is not believed to have a material adverse effect on the financial condition of the School District.

#### NOTE 13: OTHER POST-EMPLOYMENT BENEFITS (OPEB)

#### Georgia School Personnel Post-Employment Health Benefit Fund

**Plan Description:** Certified teachers and non-certified public school employees of the School District as defined in §20-2-875 of the Official Code of Georgia Annotated (O.C.G.A.) are provided OPEB through the School OPEB Fund - a cost-sharing multiple-employer defined benefit post-employment healthcare plan, reported as an employee trust fund and administered by a Board of Community Health (Board). Title 20 of the O.C.G.A. assigns the authority to establish and amend the benefit terms of the group health plan to the Board.

Benefits Provided: The School OPEB Fund provides healthcare benefits for retirees and their dependents due under the group health plan for public school teachers, including librarians, other certified employees of public schools, regional educational service agencies and non-certified public school employees. Retiree medical eligibility is attained when an employee retires and is immediately eligible to draw a retirement annuity from Employees' Retirement System (ERS), Georgia Judicial Retirement System (JRS), Legislative Retirement System (LRS), Teachers Retirement System (TRS) or Public School Employees Retirement System (PSERS). If elected, dependent coverage starts on the same day as retiree coverage. Medicare-eligible retirees are offered Standard and Premium Medicare Advantage plan options. Non-Medicare eligible retiree plan options include Health Reimbursement Arrangement (HRA), Health Maintenance Organization (HMO) and a High Deductible Health Plan (HDHP). The School OPEB Fund also pays for administrative expenses of the fund. By law, no other use of the assets of the School OPEB Fund is permitted.

**Contributions:** As established by the Board, the School OPEB Fund is substantially funded on a payas-you-go basis; that is, annual cost of providing benefits will be financed in the same year as claims occur. Contributions to the School OPEB Fund from the School District were \$2,064,659.00 for the year ended June 30, 2022. Active employees are not required to contribute to the School OPEB Fund.

## OPEB Liabilities, OPEB Expense, and Deferred Outflows of Resources and Deferred Inflows of Resources Related to OPEB

At June 30, 2022, the School District reported a liability of \$61,482,816.00 for its proportionate share of the net OPEB liability. The net OPEB liability was measured as of June 30, 2021. The total OPEB liability used to calculate the net OPEB liability was based on an actuarial valuation as of June 30, 2020. An expected total OPEB liability as of June 30, 2021 was determined using standard roll-forward techniques. The School District's proportion of the net OPEB liability was actuarially determined based on employer contributions during the fiscal year ended June 30, 2021. At June 30, 2021, the School District's proportion was 0.567665%, which was an increase of 0.002654% from its proportion measured as of June 30, 2020.

For the year ended June 30, 2022, the School District recognized OPEB expense of (\$770,860.00). At June 30, 2022, the School District reported deferred outflows of resources and deferred inflows of resources related to OPEB from the following sources:

	OPEB				
	Deferred Deferred				
	Outflows of Inflows of				
	Resources Resources				
Differences between expected and actual experience	\$ - \$ 28,072,858.0	0			
Changes of assumptions	11,258,452.00 5,016,959.0	0			
Net difference between projected and actual earnings on OPEB plan investments	- 97,492.00	0			
Changes in proportion and differences between School District contributions and proportionate share of contributions	337,421.00 1,497,949.00	0			
School District contributions subsequent to the measurement date	2,064,659.00 -				
Total	\$ 13,660,532.00 \$ 34,685,258.0	0			

School District contributions subsequent to the measurement date are reported as deferred outflows of resources and will be recognized as a reduction of the net OPEB liability in the year ended June 30, 2023. Other amounts reported as deferred outflows of resources and deferred inflows of resources related to OPEB will be recognized in OPEB expense as follows:

Year Ended June 30:	_	OPEB
2023	\$	(6,124,280.00)
2024	\$	(5,582,272.00)
2025	\$	(4,098,645.00)
2026	\$	(2,828,254.00)
2027	\$	(3,443,313.00)
Thereafter	\$	(1,012,621.00)

**Actuarial Assumptions:** The total OPEB liability as of June 30, 2021 was determined by an actuarial valuation as of June 30, 2020 using the following actuarial assumptions and other inputs, applied to all periods included in the measurement and rolled forward to the measurement date of June 30, 2021:

#### **OPEB**:

In	flation	2.50%
Sa	alary increases	3.00% - 8.75%, including inflation
Lo	ong-term expected rate of return	7.00%, compounded annually, net of investment
Н	ealthcare cost trend rate	expense, and including inflation
	Pre-Medicare Eligible	6.75%
	Medicare Eligible	5.13%
U	ltimate trend rate	
	Pre-Medicare Eligible	4.50%
	Medicare Eligible	4.50%
Ye	ear of Ultimate trend rate	
	Pre-Medicare Eligible	2029
	Medicare Eligible	2023

Mortality rates were based on the Pub-2010 Mortality Tables for Males or Females, as appropriate, as follows:

- For TRS members: Post-retirement mortality rates for service retirements and beneficiaries were based on the Pub-2010 Teachers Headcount Weighted Below Median Healthy Retiree mortality table (ages set forward one year and adjusted 106%) with the MP-2019 Projection scale applied generationally. The rates of improvement were reduced by 20% for all years prior to the ultimate rate. Post-retirement mortality rates for disability retirements were based on the Pub-2010 Teachers Mortality Table for Disabled Retirees (ages set forward one year and adjusted 106%) with the MP- 2019 Projection scale applied generationally. The rates of improvement were reduced by 20% for all years prior to the ultimate rate. The Pub-2010 Teachers Headcount Weighted Below Median Employee mortality table with ages set forward one year and adjusted 106% was used for death prior to retirement. Future improvement in mortality rates was assumed using the MP-2019 projection scale generationally. These rates of improvement were reduced by 20% for all years prior to the ultimate rate.
- For PSERS members: Pre-retirement mortality rates were based on the Pub-2010 General Employee Mortality Table, with no adjustment, with the MP-2019 Projections scale applied generationally. Post-retirement mortality rates for service retirements were based on the Pub-2010 General Healthy Annuitant Mortality Table (ages set forward one year and adjusted 105% for males and 108% for females) with the MP-2019 Projection scale applied generationally. Post-retirement mortality rates for disability retirements were based on the Pub-2010 General Disabled Mortality Table (ages set back three years for males and adjusted 103% for males and 106% for females) with the MP-2019 Projections scaled applied

generationally. Post-retirement mortality rates for beneficiaries were based on the Pub-2010 General Contingent Survivor Mortality Table (ages set forward two years and adjust 106% for males and 158% for females) with the MP-2019 Project scale applied generationally.

The actuarial assumptions used in the June 30, 2020 valuation were based on the results of an actuarial experience study for the pension systems, which covered the five-year period ending June 30, 2018, with the exception of the assumed annual rate of inflation with changed from 2.75% to 2.50%, effective with the June 30, 2018 valuation.

The remaining actuarial assumptions (e.g., initial per capita costs, health care cost trends, rate of plan participation, rates of plan election, etc.) used in the June 30, 2020 valuation were based on a review of recent plan experience done concurrently with the June 30, 2020 valuation.

Projection of benefits for financial reporting purposes are based on the substantive plan (the plan as understood by the employer and plan members) and include the types of benefits provided at the time of each valuation and the historical pattern of sharing of benefit costs between the employer and plan members to that point. The actuarial methods and assumptions used include techniques that are designed to reduce the effects of short-term volatility in actuarial accrued liabilities and the actuarial value of assets, consistent with the long-term perspective of the calculation.

The long-term expected rate of return on OPEB plan investments was determined using a log-normal distribution analysis in which best-estimate ranges of expected future real rates of return (expected nominal returns, net of investment expense and the assumed rate of inflation) are developed for each major asset class. These ranges are combined to produce the long-term expected rate of return by weighting the expected future real rates of return by the target asset allocation percentage and by adding expected inflation. The target allocation and best estimates of arithmetic real rates of return for each major asset class are summarized in the following table:

Asset class	Target allocation	Real Rate of Return*			
Fixed income	30.00%	0.14%			
Equities	70.00%	9.20%			
Total	100.00%				

<sup>\*</sup>Net of Inflation

**Discount Rate:** In order to measure the total OPEB liability for the School OPEB Fund, a single equivalent interest rate of 2.20% was used as the discount rate, as compared with last year's rate of 2.22%. This is comprised mainly of the yield or index rate for 20-year tax-exempt general obligation bonds with an average rating of AA or higher (2.16% per the Municipal Bond Index Rate). The projection of cash flows used to determine the discount rate assumed that contributions from members and from the employers will be made at the current level as averaged over the last five years, adjusted for annual projected changes in headcount. Projected future benefit payments for all current plan members were projected through 2145.

Sensitivity of the School District's Proportionate Share of the Net OPEB Liability to Changes in the Discount Rate: The following presents the School District's proportionate share of the net OPEB liability calculated using the discount rate of 2.20%, as well as what the School District's proportionate share of the net OPEB liability would be if it were calculated using a discount rate that is 1-percentage-point lower (1.20%) or 1-percentage-point higher (3.20%) than the current discount rate:

	1% Decrease (1.20%)	Current Discount Rate (2.20%)	1% Increase (3.20%)
School District's proportionate share of the Net OPEB liability	\$ 70.288.647.00	\$ 61.482.816.00	\$ 54.111.502.00

Sensitivity of the School District's Proportionate Share of the Net OPEB Liability to Changes in the Healthcare Cost Trend Rates: The following presents the School District's proportionate share of the net OPEB liability, as well as what the School District's proportionate share of the net OPEB liability would be if it were calculated using healthcare cost trend rates that are 1-percentage-point lower or 1-percentage-point higher than the current healthcare cost trend rates:

	Current Healthcare				
	 1% Decrease		Cost Trend Rate	-	1% Increase
School District's proportionate					
share of the Net OPEB liability	\$ 52,170,553.00	\$	61,482,816.00	\$	73,123,877.00

**OPEB Plan Fiduciary Net Position:** Detailed information about the OPEB plan's fiduciary net position is available in the Annual Comprehensive Financial Report, which is publicly available at <a href="https://sao.georgia.gov/statewide-reporting/acfr">https://sao.georgia.gov/statewide-reporting/acfr</a>.

#### **NOTE 14: RETIREMENT PLANS**

The School District participates in various retirement plans administered by the State of Georgia, as further explained below.

#### Teachers Retirement System of Georgia (TRS)

**Plan Description:** All teachers of the School District as defined in O.C.G.A. §47-3-60 and certain other support personnel as defined by O.C.G.A. §47-3-63 are provided a pension through the Teachers Retirement System of Georgia (TRS). TRS, a cost-sharing multiple- employer defined benefit pension plan, is administered by the TRS Board of Trustees (TRS Board). Title 47 of the O.C.G.A. assigns the authority to establish and amend the benefit provisions to the State Legislature. The Teachers Retirement System of Georgia issues a publicly available separate financial report that can be obtained at <a href="https://www.trsga.com/publications">www.trsga.com/publications</a>.

**Benefits Provided:** TRS provides service retirement, disability retirement, and death benefits. Normal retirement benefits are determined as 2% of the average of the employee's two highest paid consecutive years of service, multiplied by the number of years of creditable service up to 40 years. An employee is eligible for normal service retirement after 30 years of creditable service, regardless of age, or after 10 years of service and attainment of age 60. Ten years of service is required for disability and death benefits eligibility. Disability benefits are based on the employee's creditable service and

compensation up to the time of disability. Death benefits equal the amount that would be payable to the employee's beneficiary had the employee retired on the date of death. Death benefits are based on the employee's creditable service and compensation up to the date of death.

**Contributions:** Per Title 47 of the O.C.G.A., contribution requirements of active employees and participating employers, as actuarially determined, are established and may be amended by the TRS Board. Pursuant to O.C.G.A. §47-3-63, the employer contributions for certain full-time public school support personnel are funded on behalf of the employer by the State of Georgia. Contributions are expected to finance the costs of benefits earned by employees during the year, with an additional amount to finance any unfunded accrued liability. Employees were required to contribute 6.00% of their annual pay during fiscal year 2022. The School District's contractually required contribution rate for the year ended June 30, 2022 was 19.81% of annual School District payroll, of which 19.78% of payroll was required from the School District and 0.03% of payroll was required from the State. For the current fiscal year, employer contributions to the pension plan were \$11,645,435.26 and \$16,390.17 from the School District and the State, respectively.

#### Public School Employees Retirement System (PSERS)

**Plan Description:** PSERS is a cost-sharing multiple-employer defined benefit pension plan established by the Georgia General Assembly in 1969 for the purpose of providing retirement allowances for public school employees who are not eligible for membership in the Teachers Retirement System of Georgia. The ERS Board of Trustees, plus two additional trustees, administers PSERS. Title 47 of the O.C.G.A. assigns the authority to establish and amend the benefit provisions to the State Legislature. PSERS issues a publicly available financial report that can be obtained at <a href="https://www.ers.ga.gov/financials">www.ers.ga.gov/financials</a>.

**Benefits Provided:** A member may retire and elect to receive normal monthly retirement benefits after completion of ten years of creditable service and attainment of age 65. A member may choose to receive reduced benefits after age 60 and upon completion of ten years of service.

Upon retirement, the member will receive a monthly benefit of \$15.50, multiplied by the number of years of creditable service. Death and disability benefits are also available through PSERS. Additionally, PSERS may make periodic cost-of-living adjustments to the monthly benefits. Upon termination of employment, member contributions with accumulated interest are refundable upon request by the member. However, if an otherwise vested member terminates and withdraws his/her member contribution, the member forfeits all rights to retirement benefits.

**Contributions:** The general assembly makes an annual appropriation to cover the employer contribution to PSERS on behalf of local school employees (bus drivers, cafeteria workers, and maintenance staff). The annual employer contribution required by statute is actuarially determined and paid directly to PSERS by the State Treasurer in accordance with O.C.G.A. §47-4-29(a) and 60(b). Contributions are expected to finance the costs of benefits earned by employees during the year, with an additional amount to finance any unfunded accrued liability.

Individuals who became members prior to July 1, 2012 contribute \$4 per month for nine months each fiscal year. Individuals who became members on or after July 1, 2012 contribute \$10 per month for nine months each fiscal year. The State of Georgia, although not the employer of PSERS members, is required by statute to make employer contributions actuarially determined and approved and certified by the PSERS Board of Trustees. The current fiscal year contribution was \$245,230.00.

## Pension Liabilities, Pension Expense, and Deferred Outflows of Resources and Deferred Inflows of Resources Related to Pensions

At June 30, 2022, the School District reported a liability of \$38,424,735.00 for its proportionate share of the net pension liability for TRS.

The TRS net pension liability reflected a reduction for support provided to the School District by the State of Georgia for certain public school support personnel. The amount recognized by the School District as its proportionate share of the net pension liability, the related State of Georgia support, and the total portion of the net pension liability that was associated with the School District were as follows:

School District's proportionate share of the net pension liability	\$ 38,424,735.00
State of Georgia's proportionate share of the net pension liability associated with the School District	 106,486.00
Total	\$ 38,531,221.00

The net pension liability for TRS was measured as of June 30, 2021. The total pension liability used to calculate the net pension liability was based on an actuarial valuation as of June 30, 2020. An expected total pension liability as of June 30, 2021 was determined using standard roll-forward techniques. The School District's proportion of the net pension liability was based on contributions to TRS during the fiscal year ended June 30, 2021.

At June 30, 2021, the School District's TRS proportion was 0.434456%, which was an increase of 0.003449% from its proportion measured as of June 30, 2020.

At June 30, 2022, the School District did not have a PSERS liability for a proportionate share of the net pension liability because of a Special Funding Situation with the State of Georgia, which is responsible for the net pension liability of the plan. The amount of the State's proportionate share of the net pension liability associated with the School District is \$187,771.00.

The PSERS net pension liability was measured as of June 30, 2021. The total pension liability used to calculate the net pension liability was based on an actuarial valuation as of June 30, 2020. An expected total pension liability as of June 30, 2021 was determined using standard roll-forward techniques. The State's proportion of the net pension liability associated with the School District was based on actuarially determined contributions paid by the State during the fiscal year ended June 30, 2021.

For the year ended June 30, 2022, the School District recognized pension expense of \$1,035,882.00 for TRS and \$1,974.00 for PSERS and revenue of (\$24,196.00) for TRS and \$1,974.00 for PSERS. The revenue is support provided by the State of Georgia. For TRS the State of Georgia support is provided only for certain support personnel.

At June 30, 2022, the School District reported deferred outflows of resources and deferred inflows of resources related to pensions from the following sources:

	TRS				
	_	Deferred		Deferred	
		Outflows of		Inflows of	
	_	Resources		Resources	
Differences between expected and actual experience	\$	9,169,363.00	\$	-	
Changes of assumptions		7,436,983.00		-	
Net difference between projected and actual earnings on pension plan investments		-		56,204,534.00	
Changes in proportion and differences between School District contributions and proportionate share of contributions		779,793.00		1,296,418.00	
School District contributions subsequent to the measurement date	_	11,645,435.26		<u>-</u>	
Total	\$_	29,031,574.26	\$	57,500,952.00	

The School District contributions subsequent to the measurement date for TRS are reported as deferred outflows of resources and will be recognized as a reduction of the net pension liability in the year ended June 30, 2023. Other amounts reported as deferred outflows of resources and deferred inflows of resources related to pensions will be recognized in pension expense as follows:

Year ending June 30:	TRS			
2023	\$ (7,923,223.00)			
2024	\$ (7,459,795.00)			
2025	\$ (10,977,302.00)			
2026	\$ (13,754,493.00)			

**Actuarial Assumptions:** The total pension liability as of June 30, 2021 was determined by an actuarial valuation as of June 30, 2020, using the following actuarial assumptions, applied to all periods included in the measurement:

#### Teachers Retirement System:

Inflation	2.50%
Salary increases	3.00% – 8.75%, average, including inflation
Investment rate of return	7.25%, net of pension plan investment expense, including inflation
Post-retirement benefit increases	1.50% semi-annually

Post-retirement mortality rates for service retirements and beneficiaries were based on the Pub-2010 Teachers Headcount Weighted Below Median Healthy Retiree mortality table (ages set forward one year and adjusted 106%) with the MP-2019 Projection scale applied generationally. The rates of improvement were reduced by 20% for all years prior to the ultimate rate. Post-retirement mortality rates for disability retirements were based on the Pub-2010 Teachers Mortality Table for Disabled Retirees (ages set forward one year and adjusted 106%) with the MP- 2019 Projection scale applied generationally. The rates of improvement were reduced by 20% for all years prior to the ultimate rate. The Pub-2010 Teachers Headcount Weighted Below Median Employee mortality table with ages set forward one year and adjusted 106% was used for death prior to retirement. Future improvement in mortality rates was assumed using the MP-2019 projection scale generationally. These rates of improvement were reduced by 20% for all years prior to the ultimate rate.

The actuarial assumptions used in the June 30, 2020 valuation were based on the results of an actuarial experience study for the period July 1, 2013 – June 30, 2018.

#### Public School Employees Retirement System:

Inflation	2.50%
Salary increases	N/A
Investment rate of return	7.00%, net of pension plan investment expense, including inflation
Post-retirement benefit increases	1.50% semi-annually

#### Mortality rates are as follows:

- The Pub-2010 General Employee Table, with no adjustments, projected generationally with the MP-2019 scale is used for both males and females while in active service.
- The Pub-2010 Family of Tables projected generationally with the MP-2019 Scale and with further adjustments are used for post-retirement mortality assumptions as follows:

Participant Type	Membership Table	Set Forward (+) / Setback (-)	Adjustment to Rates
Service Retirees	General Healthy Below -		
	Median Annuitant	Male: +2; Female: +2	Male: 101%; Female: 103%
Disability Retirees	General Disabled	Male: -3; Female: 0	Male: 103%; Female: 106%
Beneficiaries	General Below - Median		
	Contingent Survivors	Male: +2; Female: +2	Male: 104%; Female: 99%

The actuarial assumptions used in the June 30, 2020 valuation were based on the results of an actuarial experience study for the period July 1, 2014 – June 30, 2019.

The long-term expected rate of return on TRS and PSERS pension plan investments was determined using a log-normal distribution analysis in which best-estimate ranges of expected future real rates of return (expected returns, net of pension plan investment expense and inflation) are developed for each major asset class. These ranges are combined to produce the long-term expected rate of return by weighting the expected future real rates of return by the target asset allocation percentage and by adding expected inflation. The target allocation and estimates of arithmetic real rates of return for each major asset class are summarized in the following table:

Asset class	TRS Target allocation	Long-term expected real rate of return*	PSERS Target allocation	Long-term expected real rate of return*
Fixed income	30.00%	(0.80)%	30.00%	(1.50)%
Domestic large stocks	46.30%	9.30%	46.40%	9.20%
Domestic small stocks	1.20%	13.30%	1.10%	13.40%
International developed market stocks	11.50%	9.30%	11.70%	9.20%
International emerging market stocks	6.00%	11.30%	5.80%	10.40%
Alternative	5.00%	10.60%	5.00%	10.60%
Total	100.00%		100.00%	

<sup>\*</sup> Rates shown are net of inflation

**Discount Rate:** The discount rate used to measure the total TRS pension liability was 7.25%. The discount rate used to measure the total PSERS pension liability was 7.00%. The projection of cash flows used to determine the discount rate assumed that plan member contributions will be made at the current contribution rate and that employer and nonemployer contributions will be made at rates equal to the difference between actuarially determined contribution rates and the member rate. Based on those assumptions, the TRS and PSERS pension plans' fiduciary net position were projected to be available to make all projected future benefit payments of current plan members. Therefore, the long-term expected rate of return on pension plan investments was applied to all periods of projected benefit payments to determine the total pension liability.

Sensitivity of the School District's Proportionate Share of the Net Pension Liability to Changes in the Discount Rate: The following presents the School District's proportionate share of the net pension liability calculated using the discount rate of 7.25%, as well as what the School District's proportionate share of the net pension liability would be if it were calculated using a discount rate that is 1-percentage-point lower (6.25%) or 1-percentage-point higher (8.25%) than the current rate:

Teachers Retirement System:	_	1% Decrease (6.25%)	_	Current Discount Rate (7.25%)	_	1% Increase (8.25%)
School District's proportionate share of the						
net pension liability	\$	103,506,057.00	\$	38,424,735.00	\$	(14,904,917.00)

**Pension Plan Fiduciary Net Position:** Detailed information about the pension plan's fiduciary net position is available in the separately issued TRS and PSERS financial report which is publicly available at <a href="https://www.trsga.com/publications">www.trsga.com/publications</a> and <a href="https://www.ers.ga.gov/financials">http://www.ers.ga.gov/financials</a>.

#### **Defined Contribution Plan**

In 1982, the School District began an employer paid 403(b) annuity plan for the group of employees covered under the Public School Employees Retirement System (PSERS) and Teachers Retirement System (TRS). Recognizing that PSERS and ERS were limited defined contribution and defined benefit plans which did not provide for an adequate retirement for these groups of employees, it was the School Board's desire to supplement the retirement of these groups.

The School District selected MetLife, Valic, Hartford, ABC Planmember Services, Mass Mutual/ Empower, and Aspire as the providers of these plans. In fiscal year 2022, for each employee covered under PSERS, the School District contributed to the plan an amount equal to 7.5 percent of the employee's base pay. For each employee covered under TRS, the School District matched up to 6 percent of the covered employee's contribution.

The employee becomes vested in the plan upon enrollment.

Funds accumulated in the employer paid accounts are only available to the employee upon termination of employment with Lowndes County Board of Education. Funds are available for financial hardships and loans.

Employer contributions for the current fiscal year and the preceding two fiscal years are as follows:

	Percentage		Required
Fiscal Year	Contributed	_	Contribution
2022	100%	\$	2,446,655.15
2021	100%	\$	2,467,595.81
2020	100%	\$	2,418,624.69

#### **NOTE 15: TAX ABATEMENTS**


Lowndes County enters into property tax abatement agreements with local businesses for the purpose of attracting or retaining businesses within their jurisdictions. The abatements may be granted to any business located within or promising to relocate to Lowndes County.

For the fiscal year ended June 30, 2022, Lowndes County abated property taxes due to the School District that were levied on August 9, 2021 and due on November 15, 2021 totaling \$453,830.44. Included in that amount abated, the following are individual tax abatement agreements that each exceeded 10 percent of the total amount abated:

- A 75 percent property tax abatement to a food manufacturing business. The abatement amounted to \$183,310.61.
- A 36 percent property tax abatement to a manufacturing business. The abatement amounted to \$239,010.90.

#### **NOTE 16: SUBSEQUENT EVENTS**

In the subsequent fiscal year, voters approved a new SPLOST referendum. This also authorized the School District to issue general obligation bonds in the amount of \$72,700,000.00. The proceeds from these bonds will be used for capital outlay projects. The School District has not issued any of these bonds as of the report date.



# LOWNDES COUNTY BOARD OF EDUCATION REQUIRED SUPPLEMENTARY INFORMATION SCHEDULE OF PROPORTIONATE SHARE OF THE NET PENSION LIABILITY TEACHERS RETIREMENT SYSTEM OF GEORGIA

For the Year Ended June 30	School District's proportion of the Net Pension Liability (NPL)	School District's oportionate share of the NPL	prop of the	te of Georgia's ortionate share e NPL associated th the School District	School Distr Total covered pay			School District's proportionate share of the NPL as a percentage of its covered payroll	Plan fiduciary net position as a percentage of the total pension liability
2022	0.434456%	\$ 38,424,735.00	\$	106,486.00	\$ 38,531,221.00	\$	56,807,484.99	67.64%	92.03%
2021	0.431007%	\$ 104,406,765.00	\$	322,905.00	\$ 104,729,670.00	\$	55,834,462.37	186.99%	77.01%
2020	0.438981%	\$ 94,392,785.00	\$	302,973.00	\$ 94,695,758.00	\$	53,740,505.29	175.65%	78.56%
2019	0.435737%	\$ 80,882,121.00	\$	252,816.00	\$ 81,134,937.00	\$	52,061,341.15	155.36%	80.27%
2018	0.447215%	\$ 83,116,285.00	\$	288,258.00	\$ 83,404,543.00	\$	51,541,736.58	161.26%	79.33%
2017	0.445462%	\$ 91,903,778.00	\$	404,989.00	\$ 92,308,767.00	\$	49,081,764.17	187.25%	76.06%
2016	0.455729%	\$ 69,380,215.00	\$	322,292.00	\$ 69,702,507.00	\$	48,328,246.43	143.56%	81.44%
2015	0.472880%	\$ 59,742,151.00	\$	276,425.00	\$ 60,018,576.00	\$	48,462,201.30	123.28%	84.03%

# LOWNDES COUNTY BOARD OF EDUCATION REQUIRED SUPPLEMENTARY INFORMATION SCHEDULE OF CONTRIBUTIONS TEACHERS RETIREMENT SYSTEM OF GEORGIA

For the Year Ended June 30	Con	tractually required contribution	outions in relation to the ntractually required contribution	ution deficiency (excess)	Schoo	ol District's covered payroll	Contribution as a percentage of covered payroll	
2022	\$	11,645,435.26	\$ 11,645,435.26	\$ -	\$	58,868,064.63	19.78%	
2021	\$	10,781,884.00	\$ 10,781,884.00	\$ -	\$	56,807,484.99	18.98%	
2020	\$	11,766,982.03	\$ 11,766,982.03	\$ -	\$	55,834,462.37	21.07%	
2019	\$	11,196,454.40	\$ 11,196,454.40	\$ -	\$	53,740,505.29	20.83%	
2018	\$	8,724,242.93	\$ 8,724,242.93	\$ -	\$	52,061,341.15	16.76%	
2017	\$	7,329,501.63	\$ 7,329,501.63	\$ -	\$	51,541,736.58	14.22%	
2016	\$	6,973,246.93	\$ 6,973,246.93	\$ -	\$	49,081,764.17	14.21%	
2015	\$	6,325,782.68	\$ 6,325,782.68	\$ -	\$	48,328,246.43	13.09%	

# LOWNDES COUNTY BOARD OF EDUCATION REQUIRED SUPPLEMENTARY INFORMATION SCHEDULE OF PROPORTIONATE SHARE OF THE NET PENSION LIABILITY PUBLIC SCHOOL EMPLOYEES RETIREMENT SYSTEM OF GEORGIA

For the Year Ended June 30	School District's proportion of the Net Pension Liability (NPL)	chool District's portionate share of the NPL	State of Georgia's proportionate share of the NPL associated with the School District			School District's Total covered payroll		School District's proportionate share of the NPL as a percentage of its covered payroll	Plan fiduciary net position as a percentage of the total pension liability	
2022	0.00%	\$ -	\$	187,771.00	\$	187,771.00	\$	3,115,263.70	N/A	98.00%
2021	0.00%	\$ -	\$	1,341,249.00	\$	1,341,249.00	\$	3,342,915.17	N/A	84.45%
2020	0.00%	\$ -	\$	1,317,071.00	\$	1,317,071.00	\$	3,324,036.63	N/A	85.02%
2019	0.00%	\$ -	\$	1,297,564.00	\$	1,297,564.00	\$	3,374,191.90	N/A	85.26%
2018	0.00%	\$ -	\$	1,155,854.00	\$	1,155,854.00	\$	3,347,217.25	N/A	85.69%
2017	0.00%	\$ -	\$	1,557,188.00	\$	1,557,188.00	\$	3,311,113.05	N/A	81.00%
2016	0.00%	\$ -	\$	995,219.00	\$	995,219.00	\$	3,203,849.09	N/A	87.00%
2015	0.00%	\$ -	\$	892,608.00	\$	892,608.00	\$	3,334,625.24	N/A	88.29%

# LOWNDES COUNTY BOARD OF EDUCATION REQUIRED SUPPLEMENTARY INFORMATION SCHEDULE OF PROPORTIONATE SHARE OF THE NET OPEB LIABILITY SCHOOL OPEB FUND

For the Year Ended June 30	School District's proportion of the Net OPEB Liability (NOL)	_	school District's oportionate share of the NOL	propor of associa	of Georgia's tionate share the NOL ated with the ool District	Total	-	chool District's vered-employee payroll	School District's proportionate share of the NOL as a percentage of its covered-employee payroll	Plan fiduciary as net position as a ts percentage of	
2022	0.567665%	\$	61,482,816.00	\$	-	\$ 61,482,816.00	\$	45,134,184.27	136.22%	6.14%	
2021	0.565011%	\$	82,986,957.00	\$	-	\$ 82,986,957.00	\$	43,724,658.87	189.79%	3.99%	
2020	0.572029%	\$	70,200,231.00	\$	-	\$ 70,200,231.00	\$	40,930,884.52	171.51%	4.63%	
2019	0.575926%	\$	73,198,427.00	\$	-	\$ 73,198,427.00	\$	40,289,120.69	181.68%	2.93%	
2018	0.578992%	\$	81,348,143.00	\$	-	\$ 81,348,143.00	\$	39,004,767.42	208.56%	1.61%	

#### LOWNDES COUNTY BOARD OF EDUCATION REQUIRED SUPPLEMENTARY INFORMATION SCHEDULE OF CONTRIBUTIONS SCHOOL OPEB FUND

For the Year Ended June 30			 butions in relation to the ontractually required contribution	Contril	oution deficiency (excess)	School District's covered-employee payroll		Contribution as a percentage of covered- employee payroll
2022	\$	2,064,659.00	\$ 2,064,659.00	\$	-	\$	45,676,446.92	4.52%
2021	\$	2,111,617.00	\$ 2,111,617.00	\$	-	\$	45,134,184.27	4.68%
2020	\$	1,910,735.00	\$ 1,910,735.00	\$	-	\$	43,724,658.87	4.37%
2019	\$	3,080,772.00	\$ 3,080,772.00	\$	-	\$	40,930,884.52	7.53%
2018	\$	2,984,969.00	\$ 2,984,969.00	\$	-	\$	40,289,120.69	7.41%

## LOWNDES COUNTY BOARD OF EDUCATION NOTES TO THE REQUIRED SUPPLEMENTARY INFORMATION FOR THE YEAR ENDED JUNE 30, 2022

#### **Teachers Retirement System**

Change of benefit terms: There have been no changes in benefit terms.

Changes of assumptions: On November 18, 2015, the Board adopted recommended changes to the economic and demographic assumptions utilized by the System. Primary among the changes were the updates to rates of mortality, retirement, disability, withdrawal and salary increases. The expectation of retired life mortality was changed to RP-2000 White Collar Mortality Table with future mortality improvement projected to 2025 with the Society of Actuaries' projection scale BB (set forward one year for males).

On May 15, 2019, the Board adopted recommended changes from the smoothed valuation interest rate methodology that has been in effect since June 30, 2009, to a constant interest rate method. In conjunction with the methodology, the long-term assumed rate of return in assets (discount rate) has been changed from 7.50% to 7.25%, and the assumed annual rate of inflation has been reduced from 2.75% to 2.50%.

In 2019 and later, the expectation of retired life mortality was changed to the Pub-2010 Teacher Headcount Weighted Below Median Healthy Retiree mortality table from the RP-2000 Mortality Tables. In 2019, rates of withdrawal, retirement, disability and mortality were adjusted to more closely reflect actual experience.

#### Public School Employees Retirement System

Changes of benefit terms: There have been no changes in benefit terms.

Changes of assumptions: On December 17, 2015, the Board adopted recommended changes to the economic and demographic assumptions utilized by the System. Primary among the changes were the updates to rates of mortality, retirement and withdrawal. The expectation of retired life mortality was changed to the RP-2000 Blue Collar Mortality Table projected to 2025 with projection scale BB (set forward 3 years for males and 2 years for females).

A new funding policy was initially adopted by the Board on March 15, 2018, and most recently amended on December 17, 2020. Because of this new funding policy, the assumed investment rate of return was reduced from 7.50% to 7.40% for the June 30, 2017 actuarial valuation and further reduced from 7.40% to 7.30% for the June 30, 2018 actuarial valuation.

On December 17, 2020, the Board adopted recommended changes to the economic and demographic assumption utilized by the System based on the experience study prepared for the five-year period ending June 30, 2019. Primary among the changes were the updates to rates or mortality, retirement, disability, and withdrawal. This also included a change to the long-term assumed investment rate of return to 7.00%. These assumption changes are reflected in the calculation of the June 30, 2021 Total Pension Liability.

#### School OPEB Fund

Changes of benefit terms: There have been no changes in benefit terms.

#### Changes in assumptions:

June 30, 2020 valuation: Decremental assumptions were changed to reflect the Employees Retirement Systems experience study. Approximately 0.10% of employees are members of the Employees Retirement System.

June 30, 2019 valuation: Decremental assumptions were changed to reflect the Teachers Retirement Systems experience study.

June 30, 2018 valuation: The inflation assumption was lowered from 2.75% to 2.50%.

June 30, 2017 valuation: The participation assumption, tobacco use assumption and morbidity factors were revised.

June 30, 2015 valuation: Decremental and underlying inflation assumptions were changed to reflect to Retirement Systems' experience studies.

June 30, 2012 valuation: A data audit was performed and data collection procedures and assumptions were changed.

The discount rate was updated from 3.07% as of June 30, 2016 to 3.58% as of June 30, 2017, to 3.87% as of June 30, 2018, back to 3.58% of June 30, 2019, and to 2.22% as of June 30, 2020.

# LOWNDES COUNTY BOARD OF EDUCATION GENERAL FUND SCHEDULE OF REVENUES, EXPENDITURES, AND CHANGES IN FUND BALANCES BUDGET AND ACTUAL

YEAR ENDED JUNE 30, 2022

		NONAPPROPRIAT	ED BUDGETS	ACTUAL	VARIANCE OVER/UNDER	
		ORIGINAL (1)	FINAL (1)	AMOUNTS		
REVENUES						
Property Taxes	\$	28,332,000.00 \$	28,332,000.00 \$	32,033,661.77 \$	3,701,661.77	
Sales Taxes	7	468,000.00	468,000.00	1,229,987.30	761,987.30	
State Funds		69,344,508.00	70,194,122.00	75,427,438.66	5,233,316.66	
Federal Funds		10,161,393.00	32,077,155.00	25,853,163.88	(6,223,991.12)	
Charges for Services		1,681,851.00	1,681,851.00	1,027,122.23	(654,728.77)	
Investment Earnings		32,971.00	32,971.00	111,247.46	78,276.46	
Miscellaneous		439,700.00	439,700.00	4,044,102.53	3,604,402.53	
Total Revenues	_	110,460,423.00	133,225,799.00	139,726,723.83	6,500,924.83	
iotal nevertues	_	110,460,423.00	133,223,799.00	139,720,723.63	0,300,924.83	
EXPENDITURES						
Current						
Instruction		72,266,014.00	80,334,659.00	74,974,913.10	5,359,745.90	
Support Services						
Pupil Services		4,235,981.00	5,721,805.00	5,936,025.01	(214,220.01)	
Improvement of Instructional Services		3,775,344.00	5,220,117.00	4,676,883.37	543,233.63	
Educational Media Services		1,534,701.00	1,561,701.00	1,584,707.05	(23,006.05)	
General Administration		1,218,210.00	1,685,613.00	1,431,663.12	253,949.88	
School Administration		5,171,993.00	5,250,993.00	5,625,810.31	(374,817.31)	
Business Administration		1,567,565.00	1,590,565.00	1,697,848.24	(107,283.24)	
Maintenance and Operation of Plant		9,598,608.00	11,951,136.00	9,824,975.44	2,126,160.56	
Student Transportation Services		6,796,087.00	7,639,048.00	7,874,262.15	(235,214.15)	
Central Support Services		2,947,751.00	4,869,751.00	2,275,972.83	2,593,778.17	
Other Support Services		22,750.00	70,950.00	318,881.96	(247,931.96)	
Enterprise Operations		-	-	735,921.43	(735,921.43)	
Community Services		-	-	8,735.08	(8,735.08)	
Food Services Operation		4,767,454.00	4,847,454.00	5,435,800.52	(588,346.52)	
Capital Outlay		1,266,383.00	7,273,227.00	<u> </u>	7,273,227.00	
Total Expenditures		115,168,841.00	138,017,019.00	122,402,399.61	15,614,619.39	
Excess of Revenues over (under) Expenditures		(4,708,418.00)	(4,791,220.00)	17,324,324.22	22,115,544.22	
OTHER FINANCING SOURCES(USES)						
Other Sources		175,328.00	196,137.00	-	(196,137.00)	
Other Uses		(8,775,328.00)	(8,796,137.00)	(8,600,000.00)	196,137.00	
Total Other Financing Sources (Uses)		(8,600,000.00)	(8,600,000.00)	(8,600,000.00)	-	
Net Change in Fund Balances		(13,308,418.00)	(13,391,220.00)	8,724,324.22	22,115,544.22	
ivet Change in runu balances		(13,300,418.00)	(15,551,220.00)	0,724,324.22	22,113,344.22	
Fund Balances - Beginning	_	35,223,472.53	52,778,599.67	53,248,395.18	469,795.51	
Fund Balances - Ending	\$	21,915,054.53 \$	39,387,379.67 \$	61,972,719.40 \$	22,585,339.73	

#### Notes to the Schedule of Revenues, Expenditures and Changes in Fund Balances Budget and Actual

The actual revenues and expenditures of the various principal accounts are \$2,724,858.14 and \$2,628,537.51, respectively.

The accompanying schedule of revenues, expenditures and changes in fund balances budget and actual is presented on the modified accrual basis of accounting which is the basis of accounting used in the presentation of the fund financial statements.

<sup>(1)</sup> Original and Final Budget amounts do not include the budgeted revenues or expenditures of the various principal accounts.

## LOWNDES COUNTY BOARD OF EDUCATION SCHEDULE OF EXPENDITURES OF FEDERAL AWARDS YEAR ENDED JUNE 30, 2022

FUNDING AGENCY	ASSISTANCE LISTING	PASS- THROUGH ENTITY ID	EXPENDITURES
PROGRAM/GRANT	NUMBER	NUMBER	IN PERIOD
Agriculture, U. S. Department of			
Child Nutrition Cluster			
Pass-Through From Georgia Department of Education			
Food Services			
School Breakfast Program	10.553	225GA324N1199 \$	1,607,199.45
National School Lunch Program	10.555	225GA324N1199	3,020,048.44
COVID-19 - National School Lunch Program	10.555	225GA324N1099	530,434.69
Total U. S. Department of Agriculture			5,157,682.58
Education, U. S. Department of			
Direct			
Impact Aid			
Payments for Federally Connected Children - Section 7003	84.041B		298,462.00
		•	
Education Stabilization Fund			
Pass-Through From Georgia Department of Education			
COVID-19 - Elementary and Secondary School Emergency Relief Fund	84.425D	S425D210012	4,349,620.00
COVID-19 - American Rescue Plan Elementary and Secondary School Emergency Relief Fund	84.425U	S425U210012	6,996,779.00
COVID-19 - American Rescue Plan Elementary and Secondary School			
Emergency Relief Fund - Homeless Children and Youth	84.425W	S425W210011	5,859.00
Total Education Stabilization Fund		,	11,352,258.00
Special Education Cluster			
Pass-Through From Georgia Department of Education			
Special Education			
Grants to States	84.027A	H027A200073	360,793.00
Grants to States	84.027A	H027A210073	1,707,958.88
COVID-19 - American Rescue Plan - Grants to States	84.027X	H027X210073	90,914.22
Preschool Grants	84.173A	H173A210081	94,805.00
COVID-19 - American Rescue Plan - Preschool	84.173X	H173X210081	32,021.00
Total Special Education Cluster		•	2,286,492.10
Other Programs			
Pass-Through From Georgia Department of Education	04.0404	1/0404340040	454 254 00
Career and Technical Education - Basic Grants to States	84.048A	V048A210010	151,351.00
Education for Homeless Children and Youth	84.196A	S196A210011	51,970.00
English Language Acquisition State Grants	84.365A	S365A200010	50,692.00
English Language Acquisition State Grants	84.365A	S365A210010	31,973.12
Migrant Education - State Grant Program	84.011A	S011A200011	102,312.00
Migrant Education - State Grant Program	84.011A	S011A200011	9,044.60
Supporting Effective Instruction State Grants	84.367A	S367A200001	181,472.00
Supporting Effective Instruction State Grants	84.367A	S367A210001	258,562.49
Title I Grants to Local Educational Agencies	84.010A	S010A200010	225,046.00
Title I Grants to Local Educational Agencies	84.010A	S010A210010-21A	2,636,967.02
Total Other Programs		,	3,699,390.23
Total U. S. Department of Education			17,636,602.33

## LOWNDES COUNTY BOARD OF EDUCATION SCHEDULE OF EXPENDITURES OF FEDERAL AWARDS YEAR ENDED JUNE 30, 2022

FUNDING AGENCY PROGRAM/GRANT	ASSISTANCE LISTING NUMBER	PASS- THROUGH ENTITY ID NUMBER	EXPENDITURES IN PERIOD
Federal Communications Commission, U.S.			
Direct			
COVID-19 - Emergency Connectivity Fund Program	32.009		131,456.25
Health and Human Services, U. S. Department of			
Pass-Through From Bright From the Start			
Georgia Department of Early Care and Learning			
COVID-19 - Child Care and Development Block Grant	93.575		32,464.00
Defense, U. S. Department of			
Direct			
Department of the Air Force			
R.O.T.C. Program	12. UNKNOWN		88,930.48
Total Expenditures of Federal Awards			\$ 23,047,135.64

#### Notes to the Schedule of Expenditures of Federal Awards

#### Note 1. Basis of Presentation

The accompanying schedule of expenditures of federal awards (the "Schedule") includes the federal award activity of the Lowndes County Board of Education (the "Board") under programs of the federal government for the year ended June 30, 2022. The information in this Schedule is presented in accordance with the requirements of Title 2 U.S. Code of Federal Regulations Part 200, *Uniform Administrative Requirements, Cost Principles, and Audit Requirements for Federal Awards* (Uniform Guidance). Because the Schedule presents only a selected portion of the operations of the Board, it is not intended to and does not present the financial position or changes in net position of the Board.

#### Note 2. Summary of Significant Accounting Policies

Expenditures reported on the Schedule are reported on the modified accrual basis of accounting. Such expenditures are recognized following the cost principles contained in the Uniform Guidance, wherein certain types of expenditures are not allowable or are limited as to reimbursement.

#### Note 3. Indirect Cost Rate


The Board has elected not to use the 10-percent de minimis indirect cost rate as allowed under the Uniform Guidance.

#### Note 4: Elementary and Secondary School Emergency Relief Fund Activity

For the year ended June 30, 2022, the amount reflected on the Schedule for the Elementary and Secondary School Emergency Relief Fund (ALN 84.425D) includes \$5,136.17 of approved eligible expenditures that were incurred in a prior fiscal year.

#### LOWNDES COUNTY BOARD OF EDUCATION SCHEDULE OF STATE REVENUE YEAR ENDED JUNE 30, 2022

		GOVERNMENTAL FUND TYPE
		GENERAL
AGENCY/FUNDING	_	FUND
GRANTS		
Bright From the Start:		
Georgia Department of Early Care and Learning		
Pre-Kindergarten Program	\$	1,588,113.20
Education, Georgia Department of		
Quality Basic Education		
Direct Instructional Cost		
Kindergarten Program		3,930,834.00
Kindergarten Program - Early Intervention Program		217,768.00
Primary Grades (1-3) Program		8,529,845.00
Primary Grades - Early Intervention (1-3) Program		852,271.00
Upper Elementary Grades (4-5) Program		4,324,472.00
Upper Elementary Grades - Early Intervention (4-5) Program		483,318.00
Middle School (6-8) Program		7,980,844.00
High School General Education (9-12) Program		6,646,171.00
Vocational Laboratory (9-12) Program		2,173,878.00
Students with Disabilities		11,562,426.00
Gifted Student - Category VI		1,873,116.00
Remedial Education Program		295,280.00
Alternative Education Program		564,110.00
English Speakers of Other Languages (ESOL)		450,730.00
Media Center Program		1,310,277.00
20 Days Additional Instruction		401,965.00
Staff and Professional Development		223,316.00
Principal Staff and Professional Development		3,195.00
Indirect Cost		5,255.00
Central Administration		1,586,926.00
School Administration		2,367,822.00
Facility Maintenance and Operations		2,693,613.00
Amended Formula Adjustment		373,552.00
Categorical Grants		373,332.00
Pupil Transportation		1 204 245 44
Regular		1,294,245.44
Nursing Services		218,437.00
Education Equalization Funding Grant		9,305,505.00
Other State Programs		
Food Services		290,819.00
Hygiene Products		7,202.58
Math and Science Supplements		53,009.00
Military Counselors		44,978.00
One-Time Supplement		2,116,227.00
Preschool Disability Services		125,670.00
Pupil Transportation - State Bonds		308,880.00
Teachers Retirement		16,390.17
Vocational Construction Related Equipment - State Bonds		802,568.27
Vocational Education		164,435.00
Office of the State Treasurer		
Public School Employees Retirement	_	245,230.00
	\$	75,427,438.66



## LOWNDES COUNTY BOARD OF EDUCATION SCHEDULE OF APPROVED LOCAL OPTION SALES TAX PROJECTS YEAR ENDED JUNE 30, 2022

<u>PROJECT</u>	_	ORIGINAL ESTIMATED COST (1)	CURRENT ESTIMATED COSTS (2)	ESTIMATED COMPLETION DATE
2015 ISSUE - SPLOST V (a) Retiring previously incurred general obligation debt of				
the School District;	\$	15,000,000.00	\$ -	June 2023
(b) Planning and construction of new facilities, including				
a fine arts facility, an elementary school and a high school;		38,000,000.00	65,000,000.00	June 2023
(c) The addition, renovation, repair and improvement to existing school buildings, facilities, and grounds, including, but				
not limited to, all existing elementary schools, middle schools and high school;		780,000.00	15,780,000.00	June 2023
(d) Equipping and furnishing system-wide new construction, additions, and renovations;		1,500,000.00	2,500,000.00	June 2023
(e) The acquisition of school vehicles, including but not limited				
to, school buses, maintenance vehicles and equipment;		5,000,000.00	3,400,000.00	June 2023
(f) System-wide technology improvements;		10,110,000.00	3,110,000.00	June 2023
(g) Acquisition of security and safety equipment and/or fencing;		1,500,000.00	500,000.00	June 2023
(h) Textbooks (including e-books) and related instructional software, band and other musical instruments, vocational				
equipment and physical education and athletic equipment; and		3,500,000.00	1,500,000.00	June 2023
(i) Renovations and modifications of athletic facilities, and acquisition of any property necessary and desirable for new				
construction, expansion and/or improvement of existing facilities, both real and personal.	_	750,000.00	750,000.00	June 2023
Total	\$ _	76,140,000.00	\$ 92,540,000.00	

## LOWNDES COUNTY BOARD OF EDUCATION SCHEDULE OF APPROVED LOCAL OPTION SALES TAX PROJECTS YEAR ENDED JUNE 30, 2022

<u>PROJECT</u>	AMOUNT EXPENDED IN CURRENT YEAR (3) (4)	 AMOUNT EXPENDED IN PRIOR YEARS (3) (4)	 TOTAL COMPLETION COST	EXCESS PROCEEDS NOT EXPENDED
2015 ISSUE - SPLOST V (a) Retiring previously incurred general obligation debt of				
the School District;	\$ -	\$ -	\$ - 5	-
(b) Planning and construction of new facilities, including				
a fine arts facility, an elementary school and a high school;	20,626,764.52	43,678,387.49	-	-
(c) The addition, renovation, repair and improvement to existing school buildings, facilities, and grounds, including, but not limited to, all existing elementary schools, middle schools				
and high school;	5,140,359.27	8,866,320.28	-	-
(d) Equipping and furnishing system-wide new construction, additions, and renovations;	1,831,804.77	-	-	-
(e) The acquisition of school vehicles, including but not limited to, school buses, maintenance vehicles and equipment;	177,258.16	2,313,977.00	-	-
(f) System-wide technology improvements;	487,005.05	2,336,512.92	-	-
(g) Acquisition of security and safety equipment and/or fencing;	86,218.00	-	-	-
(h) Textbooks (including e-books) and related instructional				
software, band and other musical instruments, vocational equipment and physical education and athletic equipment; and	274,885.12	405,680.58	-	-
(i) Renovations and modifications of athletic facilities, and acquisition of any property necessary and desirable for new				
construction, expansion and/or improvement of existing				
facilities, both real and personal.	246,554.73	 360,881.35	 -	
Total	\$ 28,870,849.62	\$ 57,961,759.62	\$ 	

- (1) The School District's original cost estimate as specified in the resolution calling for the imposition of the Local Option Sales Tax.
- (2) The School District's current estimate of total cost for the projects. Includes all cost from project inception to completion.
- (3) The voters of Lowndes County approved the imposition of a 1% sales tax to fund the above projects and retire associated debt. Amounts expended for these projects may include sales tax proceeds, state, local property taxes and/or other funds over the life of the projects.
- (4) In addition to the expenditures shown above, the School District has incurred principal and interest to provide advance funding as follows:

		General Ob	ion Bonds		Energy Savings C	act/Revenue Bond				
	·	Principal		Interest		Interest		Principal		Interest
Prior Years Current Year	\$	- 7,130,000.00	\$	903,597.22 731,000.00	\$	394,000.00 440,000.00	\$	492,085.71 278,696.11		
Total	\$	7,130,000.00	\$	1,634,597.22	\$	834,000.00	\$	770,781.82		

#### Section II

Compliance and Internal Control Reports



# INDEPENDENT AUDITOR'S REPORT ON INTERNAL CONTROL OVER FINANCIAL REPORTING AND ON COMPLIANCE AND OTHER MATTERS BASED ON AN AUDIT OF FINANCIAL STATEMENTS PERFORMED IN ACCORDANCE WITH GOVERNMENT AUDITING STANDARDS

The Honorable Brian P. Kemp, Governor of Georgia
Members of the General Assembly of the State of Georgia
Members of the State Board of Education
and
Dr. Shawn Haralson, Superintendent and Members of the
Lowndes County Board of Education

We have audited the financial statements of the governmental activities and each major fund of the Lowndes County Board of Education (School District) as of and for the year ended June 30, 2022, and the related notes to the financial statements, which collectively comprise the School District's basic financial statements, and have issued our report thereon dated March 30, 2023. We conducted our audit in accordance with the auditing standards generally accepted in the United States of America (GAAS) and the standards applicable to financial audits contained in *Government Auditing Standards* issued by the Comptroller General of the United States.

#### Report on Internal Control Over Financial Reporting

In planning and performing our audit of the financial statements, we considered the School District's internal control over financial reporting (internal control) as a basis for designing audit procedures that are appropriate in the circumstances for the purpose of expressing our opinions on the basic financial statements, but not for the purpose of expressing an opinion on the effectiveness of the School District's internal control. Accordingly, we do not express an opinion on the effectiveness of the School District's internal control.

A *deficiency in internal control* exists when the design or operation of a control does not allow management or employees, in the normal course of performing their assigned functions, to prevent, or detect and correct, misstatements on a timely basis. A *material weakness* is a deficiency, or a combination of deficiencies, in internal control, such that there is a reasonable possibility that a material misstatement of the School District's financial statements will not be prevented, or detected and corrected, on a timely basis. A *significant deficiency* is a deficiency, or a combination of deficiencies, in internal control that is less severe than a material weakness, yet important enough to merit attention by those charged with governance.

Our consideration of internal control was for the limited purpose described in the first paragraph of this section and was not designed to identify all deficiencies in internal control that might be material weaknesses or significant deficiencies. Given these limitations, during our audit we did not identify any deficiencies in internal control that we consider to be material weaknesses. However, material weaknesses or significant deficiencies may exist that were not identified.

#### Report on Compliance and Other Matters

As part of obtaining reasonable assurance about whether the School District's financial statements are free from material misstatement, we performed tests of its compliance with certain provisions of laws, regulations, contracts, and grant agreements, noncompliance with which could have a direct and material effect on the financial statements. However, providing an opinion on compliance with those provisions was not an objective of our audit, and accordingly, we do not express such an opinion. The results of our tests disclosed no instances of noncompliance or other matters that are required to be reported under *Government Auditing Standards*.

#### Purpose of this Report

The purpose of this report is solely to describe the scope of our testing of internal control and compliance and the results of that testing, and not to provide an opinion on the effectiveness of the School District's internal control or on compliance. This report is an integral part of an audit performed in accordance with *Government Auditing Standards* in considering the School District's internal control and compliance. Accordingly, this communication is not suitable for any other purpose.

Respectfully submitted,

They S. Lliff

Greg S. Griffin State Auditor

March 30, 2023



### INDEPENDENT AUDITOR'S REPORT ON COMPLIANCE FOR EACH MAJOR FEDERAL PROGRAM AND ON INTERNAL CONTROL OVER COMPLIANCE REQUIRED BY THE UNIFORM GUIDANCE

The Honorable Brian P. Kemp, Governor of Georgia
Members of the General Assembly of the State of Georgia
Members of the State Board of Education
and
Dr. Shawn Haralson, Superintendent and Members of the
Lowndes County Board of Education

#### Report on Compliance for Each Major Federal Program

#### Opinion on Each Major Federal Program

We have audited the Lowndes County Board of Education's (School District) compliance with the types of compliance requirements identified as subject to audit in the *OMB Compliance Supplement* that could have a direct and material effect on each of the School District's major federal programs for the year ended June 30, 2022. The School District's major federal programs are identified in the *Summary of Auditor's Results* section of the accompanying *Schedule of Findings and Questioned Costs*.

In our opinion, the School District complied, in all material respects, with the compliance requirements referred to above that could have a direct and material effect on each of its major federal programs for the year ended June 30, 2022.

#### Basis for Opinion on Each Major Federal Program

We conducted our audit of compliance in accordance with auditing standards generally accepted in the United States of America (GAAS); the standards applicable to financial audits contained in *Government Auditing Standards* issued by the Comptroller General of the United States; and the audit requirements of Title 2 U.S. Code of Federal Regulations Part 200, Uniform Administrative Requirements, Cost Principles, and Audit Requirements for Federal Awards (Uniform Guidance). Our responsibilities under those standards and the Uniform Guidance are further described in the Auditor's Responsibilities for the Audit of Compliance section of our report.

We are required to be independent of the School District and to meet our other ethical responsibilities, in accordance with relevant ethical requirements relating to our audit. We believe that the audit evidence we have obtained is sufficient and appropriate to provide a basis for our opinion on compliance for each major federal program. Our audit does not provide a legal determination of the School District's compliance with the compliance requirements referred to above.

#### Responsibilities of Management for Compliance

Management is responsible for compliance with the requirements referred to above and for the design, implementation, and maintenance of effective internal control over compliance with the requirements of laws, statutes, regulations, rules and provisions of contracts or grant agreements applicable to the School District's federal programs.

#### Auditor's Responsibilities for the Audit of Compliance

Our objectives are to obtain reasonable assurance about whether material noncompliance with the compliance requirements referred to above occurred, whether due to fraud or error, and express an opinion on the School District's compliance based on our audit. Reasonable assurance is a high level of assurance but is not absolute assurance and therefore is not a guarantee that an audit conducted in accordance with GAAS, Government Auditing Standards, and the Uniform Guidance will always detect material noncompliance when it exists. The risk of not detecting material noncompliance resulting from fraud is higher than for that resulting from error, as fraud may involve collusion, forgery, intentional omissions, misrepresentations, or the override of internal control. Noncompliance with the compliance requirements referred to above is considered material, if there is a substantial likelihood that, individually or in the aggregate, it would influence the judgment made by a reasonable user of the report on compliance about the School District's compliance with the requirements of each major federal program as a whole.

In performing an audit in accordance with GAAS, *Government Auditing Standards*, and the Uniform Guidance, we:

- Exercise professional judgment and maintain professional skepticism throughout the audit.
- Identify and assess the risks of material noncompliance, whether due to fraud or error, and design
  and perform audit procedures responsive to those risks. Such procedures include examining, on a
  test basis, evidence regarding School District's compliance with the compliance requirements
  referred to above and performing such other procedures as we considered necessary in the
  circumstances.
- Obtain an understanding of School District's internal control over compliance relevant to the audit
  in order to design audit procedures that are appropriate in the circumstances and to test and report
  on internal control over compliance in accordance with the Uniform Guidance, but not for the
  purpose of expressing an opinion on the effectiveness of the School District's internal control over
  compliance. Accordingly, no such opinion is expressed.

We are required to communicate with those charged with governance regarding, among other matters, the planned scope and timing of the audit and any significant deficiencies and material weaknesses in internal control over compliance that we identified during the audit.

#### Report on Internal Control over Compliance

A deficiency in internal control over compliance exists when the design or operation of a control over compliance does not allow management or employees, in the normal course of performing their assigned functions, to prevent, or detect and correct, noncompliance with a type of compliance requirement of a federal program on a timely basis. A material weakness in internal control over compliance is a deficiency, or a combination of deficiencies, in internal control over compliance, such that there is a reasonable possibility that material noncompliance with a type of compliance

requirement of a federal program will not be prevented, or detected and corrected, on a timely basis. A *significant deficiency in internal control over compliance* is a deficiency, or a combination of deficiencies, in internal control over compliance with a type of compliance requirement of a federal program that is less severe than a material weakness in internal control over compliance, yet important enough to merit attention by those charged with governance.

Our consideration of internal control over compliance was for the limited purpose described in the Auditor's Responsibilities for the Audit of Compliance section above and was not designed to identify all deficiencies in internal control over compliance that might be material weaknesses or significant deficiencies in internal control over compliance. Given these limitations, during our audit we did not identify any deficiencies in internal control over compliance that we consider to be material weaknesses, as defined above. However, material weaknesses or significant deficiencies in internal control over compliance may exist that were not identified.

Our audit was not designed for the purpose of expressing an opinion on the effectiveness of internal control over compliance. Accordingly, no such opinion is expressed.

The purpose of this report on internal control over compliance is solely to describe the scope of our testing of internal control over compliance and the results of that testing based on the requirements of the Uniform Guidance. Accordingly, this report is not suitable for any other purpose.

Respectfully submitted,

They S. Lligg.

Greg S. Griffin State Auditor

March 30, 2023

# Section III Auditee's Response to Prior Year Findings and Questioned Costs

# LOWNDES COUNTY BOARD OF EDUCATION AUDITEE'S RESPONSE SUMMARY SCHEDULE OF PRIOR AUDIT FINDINGS YEAR ENDED JUNE 30, 2022

#### PRIOR YEAR FINANCIAL STATEMENT FINDINGS

No matters were reported.

#### PRIOR YEAR FEDERAL AWARD FINDINGS AND QUESTIONED COSTS

No matters were reported.

#### Section IV

Findings and Questioned Costs

#### LOWNDES COUNTY BOARD OF EDUCATION SCHEDULE OF FINDINGS AND QUESTIONED COSTS YEAR ENDED JUNE 30, 2022

#### I SUMMARY OF AUDITOR'S RESULTS

#### **Financial Statements**

Type of auditor's report issued:

Governmental Activities and Each Major Fund

Unmodified

Internal control over financial reporting:

Material weakness(es) identified?
 Significant deficiency (ics) identified?

None Reported

Significant deficiency(ies) identified?None Reported

Noncompliance material to financial statements noted:

#### Federal Awards

Internal Control over major programs:

Material weakness(es) identified?Significant deficiency(ies) identified?None Reported

Type of auditor's report issued on compliance for major programs:

All major programs

Unmodified

No

Any audit findings disclosed that are required to be reported in accordance with 2 CFR 200.516(a)?

Identification of major programs:

<u>Assistance Listing Number</u> <u>Assistance Listing Program or Cluster Title</u>

84.010 Title I Grants to Local Educational Agencies

84.027, 84.173 Special Education Cluster 84.425 Education Stabilization Fund

Dollar threshold used to distinguish between Type A and Type B programs: \$750,000.00

Auditee qualified as low-risk auditee?

#### II FINANCIAL STATEMENT FINDINGS

No matters were reported.

#### III FEDERAL AWARD FINDINGS AND QUESTIONED COSTS

No matters were reported.