

ANNUAL FINANCIAL REPORT • FISCAL YEAR 2023

Randolph County Board of Education Cuthbert, Georgia

Including Independent Auditor's Report



Randolph County Board of Education

Table of	Contents
----------	----------

Section	I

Financial

Independent Auditor's Report

Exhibits

LAIIIL	onts	
В	Basic Financial Statements	
	Government-Wide Financial Statements	
A B		1 2
	Fund Financial Statements	
C		
T	Governmental Funds	3
Γ	Reconciliation of the Governmental Funds Balance Sheet to the Statement of Net Position	4
E		4
	Governmental Funds	5
F		
	Revenues, Expenditures and Changes in Fund Balances to the Statement of Activities	6
G		8
G	Notes to the basic rinalicial Statements	0
Sche	dules	
Requ	ired Supplementary Information	
1	Schedule of Proportionate Share of the Net Pension Liability	
	Teachers Retirement System of Georgia	33
2	Schedule of Contributions – Teachers Retirement System of Georgia	34
3	Schedule of Proportionate Share of the Net Pension Liability Public	
4	Employees' Retirement System of Georgia Schedule of Proportionate Share of the Net OPEB Liability	35
4	School OPEB Fund	36
5	Schedule of Contributions – School OPEB Fund	37
6	Notes to the Required Supplementary Information	38
7	Schedule of Revenues, Expenditures and Changes in Fund	
	Balances - Budget and Actual General Fund	39

Supplementary Information

8	Schedule of Expenditures of Federal Awards	40
9	Schedule of State Revenue	42
10	Schedule of Approved Local Option Sales Tax Projects	44

Section II

Compliance and Internal Control Reports

Independent Auditor's Report on Internal Control Over Financial Reporting and on Compliance and Other Matters Based on an Audit of Financial Statements Performed in Accordance with *Government Auditing Standards*

Independent Auditor's Report on Compliance for Each Major Federal Program and on Internal Control Over Compliance Required by the Uniform Guidance

Section III

Auditee's Response to Prior Year Findings and Questioned Costs

Summary Schedule of Prior Audit Findings

Section IV

Findings and Questioned Costs

Schedule of Findings and Questioned Costs

Section V

Management's Corrective Action for Current Year Findings

Schedule of Management's Corrective Action

Section I

Financial



INDEPENDENT AUDITOR'S REPORT

The Honorable Brian P. Kemp, Governor of Georgia
Members of the General Assembly of the State of Georgia
Members of the State Board of Education
and
Dr. Tangela Madge, Superintendent and Members of the
Randolph County Board of Education

Report on the Audit of the Financial Statements

Opinions

We have audited the accompanying financial statements of the governmental activities and each major fund of the Randolph County Board of Education (School District) as of and for the year ended June 30, 2023, and the related notes to the financial statements, which collectively comprise the School District's basic financial statements as listed in the table of contents.

In our opinion, the financial statements referred to above present fairly, in all material respects, the respective financial position of the governmental activities and each major fund of the School District as of June 30, 2023, and the respective changes in financial position for the year then ended in accordance with accounting principles generally accepted in the United States of America.

Basis for Opinions

We conducted our audit in accordance with auditing standards generally accepted in the United States of America (GAAS) and the standards applicable to financial audits contained in *Government Auditing Standards* issued by the Comptroller General of the United States. Our responsibilities under those standards are further described in the Auditor's Responsibilities for the Audit of the Financial Statements section of our report.

We are required to be independent of the School District and to meet our other ethical responsibilities, in accordance with the relevant ethical requirements relating to our audit. We believe that the audit evidence we have obtained is sufficient and appropriate to provide a basis for our audit opinions.

Responsibilities of Management for the Financial Statements

Management is responsible for the preparation and fair presentation of the financial statements in accordance with accounting principles generally accepted in the United States of America, and for the design, implementation, and maintenance of internal control relevant to the preparation and fair presentation of financial statements that are free from material misstatement, whether due to fraud or error.

In preparing the financial statements, management is required to evaluate whether there are conditions or events, considered in the aggregate, that raise substantial doubt about the School District's ability to continue as a going concern for twelve months beyond the financial statement date, including any currently known information that may raise substantial doubt shortly thereafter.

Auditor's Responsibilities for the Audit of the Financial Statements

Our objectives are to obtain reasonable assurance about whether the financial statements as a whole are free from material misstatement, whether due to fraud or error, and to issue an auditor's report that includes our opinions. Reasonable assurance is a high level of assurance but is not absolute assurance and therefore is not a guarantee that an audit conducted in accordance with GAAS and *Government Auditing Standards* will always detect a material misstatement when it exists. The risk of not detecting a material misstatement resulting from fraud is higher than for one resulting from error, as fraud may involve collusion, forgery, intentional omissions, misrepresentations, or the override of internal control. Misstatements are considered material if there is a substantial likelihood that, individually or in the aggregate, they would influence the judgment made by a reasonable user based on the financial statements.

In performing an audit in accordance with GAAS and Government Auditing Standards, we:

- Exercise professional judgment and maintain professional skepticism throughout the audit.
- Identify and assess the risks of material misstatement of the financial statements, whether due to fraud or error, and design and perform audit procedures responsive to those risks. Such procedures include examining, on a test basis, evidence regarding the amounts and disclosures in the financial statements.
- Obtain an understanding of internal control relevant to the audit in order to design audit
 procedures that are appropriate in the circumstances, but not for the purpose of expressing an
 opinion on the effectiveness of the School District's internal control. Accordingly, no such
 opinion is expressed.
- Evaluate the appropriateness of accounting policies used and the reasonableness of significant
 accounting estimates made by management, as well as evaluate the overall presentation of the
 financial statements.
- Conclude whether, in our judgment, there are conditions or events, considered in the aggregate, that raise substantial doubt about the School District's ability to continue as a going concern for a reasonable period of time.

We are required to communicate with those charged with governance regarding, among other matters, the planned scope and timing of the audit, significant audit findings, and certain internal control related matters that we identified during the audit.

Required Supplementary Information

Management has omitted the Management's Discussion and Analysis that accounting principles generally accepted in the United States of America require to be presented to supplement the basic financial statements. Such missing information, although not a part of the basic financial statements, is required by the Governmental Accounting Standards Board who considers it to be an essential part of

financial reporting for placing the basic financial statements in an appropriate operational, economic, or historical context. Our opinions on the basic financial statements are not affected by this missing information.

Accounting principles generally accepted in the United States of America require that the required supplementary information listed in the table of contents be presented to supplement the basic financial statements. Such information is the responsibility of management and, although not a part of the basic financial statements, is required by the Governmental Accounting Standards Board who considers it to be an essential part of financial reporting for placing the basic financial statements in an appropriate operational, economic, or historical context. We have applied certain limited procedures to the required supplementary information in accordance with GAAS, which consisted of inquiries of management about the methods of preparing the information and comparing the information for consistency with management's responses to our inquiries, the basic financial statements, and other knowledge we obtained during our audit of the basic financial statements. We do not express an opinion or provide any assurance on the information because the limited procedures do not provide us with sufficient appropriate evidence to express an opinion or provide any assurance.

Supplementary Information

Our audit was conducted for the purpose of forming opinions on the financial statements that collectively comprise the School District's basic financial statements. The accompanying supplementary information, as listed in the table of contents, is presented for the purposes of additional analysis and is not a required part of the basic financial statements. The *Schedule of Expenditures of Federal Awards* is presented for purposes of additional analysis as required by Title 2 U.S. *Code of Federal Regulations* (CFR) Part 200, *Uniform Administrative Requirements, Cost Principles, and Audit Requirements for Federal Awards*, and is also not a required part of the basic financial statements.

The supplementary information is the responsibility of management and was derived from and relates directly to the underlying accounting and other records used to prepare the basic financial statements. Such information has been subjected to the auditing procedures applied in the audit of the basic financial statements and certain additional procedures, including comparing and reconciling such information directly to the underlying accounting and other records used to prepare the basic financial statements or to the basic financial statements themselves, and other additional procedures in accordance with GAAS. In our opinion, the information is fairly stated, in all material respects, in relation to the basic financial statements as a whole.

Other Reporting Required by Government Auditing Standards

In accordance with *Government Auditing Standards*, we have also issued our report dated October 29, 2024 on our consideration of the School District's internal control over financial reporting and on our tests of its compliance with certain provisions of laws, regulations, contracts, and grant agreements and other matters. The purpose of that report is solely to describe the scope of our testing of internal control over financial reporting and compliance and the results of that testing, and not to provide an opinion on the effectiveness of the School District's internal control over financial reporting or on compliance. That report is an integral part of an audit performed in accordance with *Government Auditing Standards* in considering the School District's internal control over financial reporting and compliance.

A copy of this report has been filed as a permanent record and made available to the press of the State, as provided for by Official Code of Georgia Annotated section 50-6-24.

Respectfully submitted,

They S. Higg.

Greg S. Griffin State Auditor

October 29, 2024



RANDOLPH COUNTY BOARD OF EDUCATION STATEMENT OF NET POSITION JUNE 30, 2023

	GOVERNMENTAL ACTIVITIES
<u>ASSETS</u>	
Cash and Cash Equivalents	\$ 13,127,264.48
Accounts Receivable, Net	
Taxes	359,093.13
State Government	610,181.74
Federal Government	1,962,594.80
Other	17,157.95
Inventories	22,358.23
Capital Assets, Non-Depreciable	4,022,457.83
Capital Assets, Depreciable (Net of Accumulated Depreciation)	4,558,929.85
Total Assets	24,680,038.01
DEFERRED OUTFLOWS OF RESOURCES	
Related to Defined Benefit Pension Plan	6,440,884.00
Related to OPEB Plan	1,535,413.00
Total Deferred Outflows of Resources	7,976,297.00
LIABILITIES	
Accounts Payable	449,298.71
Salaries and Benefits Payable	945,873.55
Payroll Withholdings Payable	45,176.24
Interest Payable	86,183.33
Contracts Payable	469,492.05
	59,968.45
Retainages Payable	
Deposits and Unearned Revenues	164,428.36
Net Pension Liability	13,468,384.00
Net OPEB Liability	6,530,752.00
Long-Term Liabilities	450.004.20
Due Within One Year	458,964.20
Due in More Than One Year	7,498,231.00
Total Liabilities	30,176,751.89
DEFERRED INFLOWS OF RESOURCES	
Related to Defined Benefit Pension Plan	541,408.00
Related to OPEB Plan	4,748,854.00
Total Deferred Inflows of Resources	5,290,262.00
<u>NET POSITION</u>	
Net Investment in Capital Assets	5,486,011.01
Restricted for	
Continuation of Federal Programs	253,386.34
Debt Service	1,009,314.78
Capital Projects	3,358,454.98
Unrestricted (Deficit)	(12,917,845.99)
Total Net Position	\$ (2,810,678.88)

			PROGRAM F	NET (EXPENSES)	
		EXPENSES	CHARGES FOR SERVICES	OPERATING GRANTS AND CONTRIBUTIONS	REVENUES AND CHANGES IN NET POSITION
GOVERNMENTAL ACTIVITIES					
Instruction	\$	6,132,425.71 \$	134,866.34 \$	5,385,890.91	\$ (611,668.46)
Support Services					
Pupil Services		1,122,135.45	-	748,391.29	(373,744.16)
Improvement of Instructional Services		1,749,703.54	-	1,535,294.60	(214,408.94)
Educational Media Services		160,382.91	-	113,155.20	(47,227.71)
General Administration		658,202.80	-	662,881.55	4,678.75
School Administration		1,024,862.43	-	580,373.75	(444,488.68)
Business Administration		351,789.21	-	93,363.94	(258,425.27)
Maintenance and Operation of Plant		1,474,120.92	-	538,027.20	(936,093.72)
Student Transportation Services		792,209.68	-	267,112.52	(525,097.16)
Central Support Services		107,168.79	-	96,886.65	(10,282.14)
Other Support Services		7,870.00	-	-	(7,870.00)
Operations of Non-Instructional Services					
Food Services		849,106.75	25,872.10	940,424.29	117,189.64
Interest on Long-Term Debt	_	166,385.80			(166,385.80)
Total Governmental Activities	\$	14,596,363.99 \$	160,738.44 \$	10,961,801.90	(3,473,823.65)
	G	eneral Revenues			
		Taxes			
		Property Taxe	S		
			nance and Operations		4,149,416.86
		Railroad Ca	•		42,398.67
		Sales Taxes			
		Special Pur	pose Local Option Sales	Tax	
		·	ebt Services		1,013,963.87
		Other Sales	s Tax		21,389.20
		Investment Earn	ings		245,412.91
		Miscellaneous	3		222,793.63
		Total Ge	neral Revenues		5,695,375.14
		Change	in Net Position		2,221,551.49
		Net Position - Be	eginning of Year		(5,032,230.37)
		Net Position - Er	nd of Year	:	\$ (2,810,678.88)

RANDOLPH COUNTY BOARD OF EDUCATION BALANCE SHEET GOVERNMENTAL FUNDS

JUNE 30, 2023

	_	GENERAL FUND		CAPITAL PROJECTS FUND	_	DEBT SERVICE FUND	_	TOTAL
ASSETS		2 722 445 75		0.000.007.50		1 00 1 00 1 15		12.12=251.12
Cash and Cash Equivalents	\$	3,732,445.75	\$	8,369,887.58	\$	1,024,931.15	\$	13,127,264.48
Accounts Receivable, Net		200 526 47				70 500 00		250 002 42
Taxes		288,526.17		-		70,566.96		359,093.13
State Government Federal Government		610,181.74		-		-		610,181.74
Other		1,962,594.80 17,157.95		-		-		1,962,594.80
Inventories		22,358.23		-		-		17,157.95
inventories	_	22,330.23		-	-		_	22,358.23
Total Assets	\$ _	6,633,264.64	\$ _	8,369,887.58	\$	1,095,498.11	\$	16,098,650.33
LIABILITIES								
Accounts Payable	\$	444,292.26	\$	5,006.45	\$	-	\$	449,298.71
Salaries and Benefits Payable		945,873.55		-		-		945,873.55
Payroll Withholdings Payable		45,176.24		-		-		45,176.24
Contracts Payable		-		469,492.05		-		469,492.05
Retainages Payable	_	-		59,968.45	_			59,968.45
Total Liabilities	_	1,435,342.05	_	534,466.95	_	-	_	1,969,809.00
DEFERRED INFLOWS OF RESOURCES								
Unavailable Revenue - Property Taxes		184,440.38		-		-		184,440.38
Unavailable Revenue - Federal Funds	_	164,428.36		-	_	-		164,428.36
Total Deferred Inflows of Resources		348,868.74	_	-	-			348,868.74
FUND BALANCES								
Nonspendable		22,358.23		-		-		22,358.23
Restricted		231,028.11		7,835,420.63		1,095,498.11		9,161,946.85
Assigned		45,080.69		-		-		45,080.69
Unassigned	_	4,550,586.82		-	_	-		4,550,586.82
Total Fund Balances	_	4,849,053.85	_	7,835,420.63	_	1,095,498.11	_	13,779,972.59
Total Liabilities, Deferred Inflows								
of Resources, and Fund Balances	\$	6,633,264.64	\$	8,369,887.58	\$	1,095,498.11	\$	16,098,650.33

RANDOLPH COUNTY BOARD OF EDUCATION RECONCILIATION OF THE GOVERNMENTAL FUNDS BALANCE SHEET TO THE STATEMENT OF NET POSITION JUNE 30, 2023

Total fund balances - governmental funds (Exhibit "C")		\$ 13,779,972.59
Amounts reported for governmental activities in the Statement of Net Position are		
different because:		
Capital assets used in governmental activities are not financial resources		
and therefore are not reported in the funds.		
Land	\$ 72,035.00	
Construction in progress	3,950,422.83	
Buildings and improvements	11,613,748.14	
Equipment	1,571,500.87	
Land improvements	411,042.00	
Accumulated depreciation	 (9,037,361.16)	8,581,387.68
Some liabilities are not due and payable in the current period and,		
therefore, are not reported in the funds.		
Net pension liability	\$ (13,468,384.00)	
Net OPEB liability	(6,530,752.00)	(19,999,136.00)
Deferred outflows and inflows of resources related to pensions/OPEB are		
applicable to future periods and, therefore, are not reported in the funds.		
Related to pensions	\$ 5,899,476.00	
Related to OPEB	 (3,213,441.00)	2,686,035.00
Taxes that are not available to pay for current period expenditures are		
deferred in the funds.		184,440.38
Long-term liabilities, and related accrued interest, are not due and payable		
in the current period and therefore are not reported in the funds.		
Bonds payable	\$ (6,720,000.00)	
Accrued interest payable	(86,183.33)	
Unamortized bond premiums	(1,237,195.20)	 (8,043,378.53)
Net position of governmental activities (Exhibit "A")		\$ (2,810,678.88)


RANDOLPH COUNTY BOARD OF EDUCATION STATEMENT OF REVENUES, EXPENDITURES AND CHANGES IN FUND BALANCES GOVERNMENTAL FUNDS YEAR ENDED JUNE 30, 2023

	_	GENERAL FUND	CAPITAL PROJECTS FUND	DEBT SERVICE FUND	TOTAL
<u>REVENUES</u>					
Property Taxes	\$	4,191,815.53 \$	- \$	- \$	4,191,815.53
Sales Taxes		21,389.20	-	1,013,963.87	1,035,353.07
State Funds		5,207,814.68	-	-	5,207,814.68
Federal Funds		5,722,279.84	-	-	5,722,279.84
Charges for Services		160,738.44	-	-	160,738.44
Investment Earnings		25.01	245,387.90	-	245,412.91
Miscellaneous		222,793.63	<u>-</u>	<u> </u>	222,793.63
Total Revenues	_	15,526,856.33	245,387.90	1,013,963.87	16,786,208.10
<u>EXPENDITURES</u>					
Current					
Instruction		5,885,171.41	-	-	5,885,171.41
Support Services					
Pupil Services		1,110,993.16	37,644.76	-	1,148,637.92
Improvement of Instructional Services		1,736,881.60	-	-	1,736,881.60
Educational Media Services		151,038.37	-	-	151,038.37
General Administration		491,369.61	-	-	491,369.61
School Administration		1,007,218.13	-	-	1,007,218.13
Business Administration		356,032.30	-	-	356,032.30
Maintenance and Operation of Plant		1,487,565.01	61,812.31	-	1,549,377.32
Student Transportation Services		714,962.14	-	-	714,962.14
Central Support Services		163,741.25	-	=	163,741.25
Other Support Services		7,870.00	-	-	7,870.00
Food Services Operation		927,986.73	-	-	927,986.73
Capital Outlay		-	3,247,968.97	-	3,247,968.97
Debt Services					
Principal		-	-	360,000.00	360,000.00
Interest			<u> </u>	263,950.00	263,950.00
Total Expenditures		14,040,829.71	3,347,426.04	623,950.00	18,012,205.75
Net Change in Fund Balances		1,486,026.62	(3,102,038.14)	390,013.87	(1,225,997.65)
Fund Balances - Beginning	_	3,363,027.23	10,937,458.77	705,484.24	15,005,970.24
Fund Balances - Ending	\$	4,849,053.85 \$	7,835,420.63 \$	1,095,498.11 \$	13,779,972.59

RANDOLPH COUNTY BOARD OF EDUCATION RECONCILIATION OF THE GOVERNMENTAL FUNDS STATEMENT OF REVENUES, EXPENDITURES AND CHANGES IN FUND BALANCES TO THE STATEMENT OF ACTIVITIES

JUNE 30, 2023

Net change in fund balances total governmental funds (Exhibit "E")			\$ (1,225,997.65)
Amounts reported for governmental activities in the Statement of Activities are different because:			
Governmental funds report capital outlays as expenditures. However, in the Statement of Activities, the cost of capital assets is allocated over their estimated useful lives as depreciation expense. Capital outlay Depreciation expense	\$	3,310,074.97 (602,366.03)	2,707,708.94
The issuance of long-term debt provides current financial resources to governmental funds, while the repayment of the principal of long-term debt consumes the current financial resources of governmental funds. Neither transaction, however, has any effect on net position. Also, governmental funds report the effect of premiums, discounts and the difference between the carrying value of refunded debt and the acquisition cost of refunded debt when debt is first issued. These amounts are deferred and amortized in the Statement of Activities.			
Bond principal retirements Amortization of bond premium	\$	360,000.00 93,964.20	453,964.20
District pension/OPEB contributions are reported as expenditures in the governmental funds when made. However, they are reported as deferred outflows of resources in the Statement of Net Position because the reported net pension/OPEB liability is measured a year before the District's report date. Pension/OPEB expense, which is the change in the net pension/OPEB liability adjusted for changes in deferred outflows and inflows of resources related	_		
to pensions/OPEB, is reported in the Statement of Activities. Pension expense OPEB expense	\$_	(573,197.00) 855,473.00	282,276.00
Some items reported in the Statement of Activities do not require the use of current financial resources and therefore are not reported as expenditures in governmental funds.			
Net decrease in accrued interest			3,600.00
Change in net position of governmental activities (Exhibit "B")			\$ 2,221,551.49



NOTE 1: DESCRIPTION OF SCHOOL DISTRICT AND REPORTING ENTITY

Reporting Entity

The Randolph County Board of Education (School District) was established under the laws of the State of Georgia and operates under the guidance of a board elected by the voters and a Superintendent appointed by the Board. The School District is organized as a separate legal entity and has the power to levy taxes and issue bonds. Its budget is not subject to approval by any other entity. Accordingly, the School District is a primary government and consists of all the organizations that compose its legal entity.

NOTE 2: SUMMARY OF SIGNIFICANT ACCOUNTING POLICIES

The accompanying financial statements of the School District have been prepared in conformity with generally accepted accounting principles (GAAP) as prescribed by the Governmental Accounting Standards Board (GASB). GASB is the accepted standard-setting body for governmental accounting and financial reporting principles. The most significant of the School District's accounting policies are described below.

Basis of Presentation

The School District's basic financial statements are collectively comprised of the government-wide financial statements, fund financial statements and notes to the basic financial statements. The government-wide statements focus on the School District as a whole, while the fund financial statements focus on major funds. Each presentation provides valuable information that can be analyzed and compared between years and between governments to enhance the information's usefulness.

Government-Wide Statements:

The Statement of Net Position and the Statement of Activities display information about the financial activities of the overall School District. Eliminations have been made to minimize the double counting of internal activities. Governmental activities generally are financed through taxes, intergovernmental revenues, and other nonexchange transactions.

The Statement of Net Position presents the School District's assets, deferred outflows of resources, deferred inflows of resources and liabilities, with the difference reported as net position. Net position is reported in three categories as follows:

- 1. **Net investment in capital assets** consists of the School District's total investment in capital assets, net of accumulated depreciation, and reduced by outstanding debt obligations related to those capital assets. To the extent debt has been incurred but not yet expended for capital assets, such amounts are not included as a component of net investment in capital assets.
- 2. **Restricted net position** consists of resources for which the School District is legally or contractually obligated to spend in accordance with restrictions imposed by external third parties or imposed by law through constitutional provisions or enabling legislation.
- Unrestricted net position consists of resources not meeting the definition of the two
 preceding categories. Unrestricted net position often has constraints on resources imposed by
 management which can be removed or modified.

The Statement of Activities presents a comparison between direct expenses and program revenues for each function of the School District's governmental activities.

Direct expenses are those that are specifically associated with a program or function and, therefore, are clearly identifiable to a particular function. Indirect expenses (expenses of the School District related to the administration and support of the School District's programs, such as office and maintenance personnel and accounting) are not allocated to programs.

Program revenues include (a) charges paid by the recipients of goods or services offered by the programs and (b) grants and contributions that are restricted to meeting the operational or capital requirements of a particular program. Revenues that are not classified as program revenues, including all taxes, are presented as general revenues.

Fund Financial Statements

The fund financial statements provide information about the School District's funds. Eliminations have been made to minimize the double counting of internal activities. The emphasis of fund financial statements is on major governmental funds, each displayed in a separate column.

The School District reports the following major governmental funds:

- The general fund is the School District's primary operating fund. It accounts for and reports all financial resources not accounted for and reported in another fund.
- The capital projects fund accounts for and reports financial resources including Education Special Purpose Local Option Sales Tax (ESPLOST) and bond proceeds that are restricted, committed or assigned for capital outlay expenditures, including the acquisition or construction of capital facilities and other capital assets.
- The debt service fund accounts for and reports financial resources that are restricted, committed, or assigned including taxes legally restricted for the payment of general long-term principal and interest.

Basis of Accounting

The basis of accounting determines when transactions are reported on the financial statements. The government-wide financial statements are reported using the economic resources measurement focus and the accrual basis of accounting. Revenues are recorded when earned and expenses are recorded at the time liabilities are incurred, regardless of when the related cash flows take place. Nonexchange transactions, in which the School District gives (or receives) value without directly receiving (or giving) equal value in exchange, include property taxes, sales taxes, grants and donations. On an accrual basis, revenue from property taxes is recognized in the fiscal year for which the taxes are levied. Revenue from sales taxes is recognized in the fiscal year in which the underlying transaction (sale) takes place. Revenue from grants and donations is recognized in the fiscal year in which all eligibility requirements have been satisfied.

The School District uses funds to report on its financial position and the results of its operations. Fund accounting is designed to demonstrate legal compliance and to aid financial management by segregating transactions related to certain governmental functions or activities. A fund is a separate accounting entity with a self-balancing set of accounts.

Governmental funds are reported using the current financial resources measurement focus and the modified accrual basis of accounting. Under this method, revenues are recognized when measurable and available. The School District considers certain revenues reported in the governmental funds to be available if they are collected within 60 days after year-end. The School District considers all

intergovernmental revenues to be available if they are collected within 120 days after year-end. Property taxes, sales taxes and interest are considered to be susceptible to accrual. Expenditures are recorded when the related fund liability is incurred, except for principal and interest on general long-term debt, which are recognized as expenditures to the extent they have matured. Capital asset acquisitions are reported as expenditures in governmental funds.

The School District funds certain programs by a combination of specific cost-reimbursement grants, categorical grants, and general revenues. Thus, when program costs are incurred, there are both restricted and unrestricted resources available to finance the program. It is the School District's policy to first apply grant resources to such programs, followed by cost-reimbursement grants, then general revenues.

New Accounting Pronouncements

In fiscal year 2023, the School District adopted Governmental Accounting Standards Board (GASB) Statement No. 96, *Subscription-Based Information Technology Arrangements*. This statement defines subscription-based information technology arrangements and provides uniform guidance for accounting and financial reporting for transactions that meet that definition. Under this statement, a government is required to recognize a subscription liability and an intangible right-to-use asset for contracts that meet the definition of a subscription-based information technology arrangement. The adoption of this statement did not have a material impact on the School District's financial statements.

Cash and Cash Equivalents

Cash and cash equivalents consist of cash on hand, demand deposits, investments in the State of Georgia local government investment pool (Georgia Fund 1) and short-term investments with original maturities of three months or less from the date of acquisition in authorized financial institutions. Official Code of Georgia Annotated (O.C.G.A.) §45-8-14 authorizes the School District to deposit its funds in one or more solvent banks, insured Federal savings and loan associations or insured chartered building and loan associations.

Receivables

Receivables consist of amounts due from property and sales taxes, grant reimbursements due on Federal, State or other grants for expenditures made but not reimbursed and other receivables disclosed from information available. Receivables are recorded when either the asset or revenue recognition criteria has been met. Receivables recorded on the basic financial statements do not include any amounts which would necessitate the need for an allowance for uncollectible receivables.

Inventories

Food Inventories

On the basic financial statements, inventories of donated food commodities used in the preparation of meals are reported at their Federally assigned value and purchased foods inventories are reported at cost (calculated on the first-in, first-out basis). The School District uses the consumption method to account for inventories whereby donated food commodities are recorded as an asset and as revenue when received, and expenses/expenditures are recorded as the inventory items are used. Purchased foods are recorded as an asset when purchased and expenses/expenditures are recorded as the inventory items are used.

Capital Assets

On the government-wide financial statements, capital assets are recorded at cost where historical records are available and at estimated historical cost based on appraisals or deflated current replacement cost where no historical records exist. Donated capital assets are recorded at the acquisition value on the date donated. The cost of normal maintenance and repairs that do not add to the value of assets or materially extend the useful lives of the assets is not capitalized. The School District does not capitalize book collections or works of art.

Capital acquisition and construction are recorded as expenditures in the governmental fund financial statements at the time of purchase (including ancillary charges), and the related assets are reported as capital assets in the governmental activities column in the government-wide financial statements.

Depreciation is computed using the straight-line for all assets, except land, and is used to allocate the actual or estimated historical cost of capital assets over estimated useful lives.

Capitalization thresholds and estimated useful lives of capital assets reported in the government-wide statements are as follows:

	Capitalization	Estimated
	 Policy	Useful Life
Land	Any Amount	N/A
Land Improvements	\$ 50,000.00	0 to 80 years
Buildings and Improvements	\$ 50,000.00	0 to 80 years
Equipment	\$ 50,000.00	5 to 25 years
Intangible Assets	\$ 100,000.00	10 to 20 years

Deferred Outflows/Inflows of Resources

In addition to assets, the statement of financial position will report a separate section for deferred outflows of resources. This separate financial statement element represents a consumption of resources that applies to a future period(s) and therefore will not be recognized as an outflow of resources (expense/expenditure) until then.

In addition to liabilities, the statement of financial position will report a separate section for deferred inflows of resources. This separate financial statement element represents an acquisition of resources that applies to a future period(s) and therefore will not be recognized as an inflow of resources (revenue) until that time.

Long-Term Liabilities and Bond Discounts/Premiums

In the School District's government-wide financial statements, outstanding debt is reported as liabilities. Bond premiums and discounts and the difference between the reacquisition price and the net carrying value of refunded debt are deferred and amortized over the life of the bonds using the straight-line method. To conform to generally accepted accounting principles, bond premiums and discounts should be amortized using the effective interest method. The effect of this deviation is deemed to be immaterial to the fair presentation of the basic financial statements. Bond issuance costs are recognized as an outflow of resources in the fiscal year in which the bonds are issued.

In the governmental fund financial statements, the School District recognizes the proceeds of debt and premiums as other financing sources of the current period. Bond issuance costs are reported as debt service expenditures.

Pensions

For purposes of measuring the net pension liability, deferred outflows of resources and deferred inflows of resources related to pensions, and pension expense, information about the pension plan's fiduciary net position and additions to/deductions from the plan's fiduciary net position have been determined on the same basis as they are reported by the plan. For this purpose, benefit payments (including refunds of employee contributions) are recognized when due and payable in accordance with the benefit terms. Investments are reported at fair value.

Post-Employment Benefits Other than Pensions (OPEB)

For purposes of measuring the net OPEB liability, deferred outflows of resources and deferred inflows of resources related to OPEB, and OPEB expense, information about the fiduciary net position of the Georgia School Employees Post-Employment Benefit Fund (School OPEB Fund) and additions to/deductions from School OPEB Fund fiduciary net position have been determined on the same basis as they are reported by School OPEB Fund. For this purpose, benefit payments are recognized when due and payable in accordance with the benefit terms. Investments are reported at fair value.

Fund Balances

Fund balance for governmental funds is reported in classifications that comprise a hierarchy based primarily on the extent to which the government is bound to honor constraints on the specific purposes for which amounts in those funds can be spent.

The School District's fund balances are classified as follows:

Nonspendable consists of resources that cannot be spent either because they are in a nonspendable form or because they are legally or contractually required to be maintained intact.

Restricted consists of resources that can be used only for specific purposes pursuant constraints either (1) externally imposed by creditors, grantors, contributors, or laws and regulations of other governments or (2) imposed by law through constitutional provisions or enabling legislation.

Committed consists of resources that can be used only for specific purposes pursuant to constraints imposed by formal action of the Board. The Board is the School District's highest level of decision-making authority, and the formal action that is required to be taken to establish, modify, or rescind a fund balance commitment is a resolution approved by the Board. Committed fund balance also should incorporate contractual obligations to the extent that existing resources in the fund have been specifically committed for use in satisfying those contractual requirements.

Assigned consists of resources constrained by the School District's intent to be used for specific purposes but are neither restricted nor committed. The intent should be expressed by (1) the Board or (2) the budget or finance committee, or the Superintendent, or designee, to assign amounts to be used for specific purposes.

Unassigned consists of resources within the general fund not meeting the definition of any aforementioned category. The general fund should be the only fund that reports a positive unassigned fund balance amount. In other governmental funds, it may be necessary to report a negative unassigned fund balance.

Use of Estimates

The preparation of the financial statements in conformity with accounting principles generally accepted in the United States requires management to make estimates and assumptions that affect the amounts reported in the financial statements and accompanying notes. Actual results may differ from those estimates.

Property Taxes

The Randolph County Board of Commissioners adopted the property tax levy for the 2022 tax digest year 2022 on October 6, 2022 (levy date) based on property values as of January 1, 2022. Taxes were due on December 20, 2022 (lien date). Taxes collected within the current fiscal year or within 60 days after year-end on the 2022 tax digest are reported as revenue in the governmental funds for fiscal year 2023. The Randolph County Tax Commissioner bills and collects the property taxes for the School District, withholds 2.5% of taxes collected as a fee for tax collection and remits the balance of taxes collected to the School District. Property tax revenues, at the fund reporting level, during the fiscal year ended June 30, 2023, for maintenance and operations amounted to \$3,796,857.54.

The tax millage rate levied for the 2022 tax digest year (calendar year) for the School District was as follows (a mill equals \$1 per thousand dollars of assessed value):

School Operations 17.131 mills

Additionally, Title Ad Valorem Tax revenues, at the fund reporting level, amounted to \$352,559.32 during fiscal year ended June 30, 2023.

Sales Taxes

Education Special Purpose Local Option Sales Tax (ESPLOST), at the fund reporting level, during the year amounted to \$1,013,963.87 and is to be used for capital outlay for educational purposes or debt service. This sales tax was authorized by local referendum and the sales tax must be re-authorized at least every five years.

NOTE 3: BUDGETARY DATA

The budget is a complete financial plan for the School District's fiscal year and is based upon careful estimates of expenditures together with probable funding sources. The budget is legally adopted each year for the general, debt service, and capital projects funds. There is no statutory prohibition regarding over expenditure of the budget at any level. The budget for all governmental funds, except the various school activity (principal) accounts, is prepared and adopted by fund, function, and object. The legal level of budgetary control was established by the Board at the aggregate function level. The budget for the general fund was prepared in accordance with accounting principles generally accepted in the United States of America.

The budgetary process begins with the School District's administration presenting an initial budget for the Board's review. The administration makes revisions as necessary based on the Board's guidelines, and a tentative budget is approved. After approval of this tentative budget by the Board, such budget is advertised at least once in a newspaper of general circulation in the locality, as well as the School District's website. At the next regularly scheduled meeting of the Board after advertisement, the Board receives comments on the tentative budget, makes revisions as necessary and adopts a final budget. The

approved budget is then submitted, in accordance with provisions of O.C.G.A. §20-2-167(c), to the Georgia Department of Education. The Board may increase or decrease the budget at any time during the year. All unexpended budget authority lapses at fiscal year-end.

See the General Fund Schedule of Revenues, Expenditures and Changes in Fund Balances – Budget to Actual in the Supplementary Information Section for a detail of any over/under expenditures during the fiscal year under review.

NOTE 4: DEPOSITS AND CASH EQUIVALENTS

Collateralization of Deposits

O.C.G.A. §45-8-12 provides that there shall not be on deposit at any time in any depository for a time longer than ten days a sum of money which has not been secured by surety bond, by guarantee of insurance, or by collateral. The aggregate of the face value of such surety bond and the market value of securities pledged shall be equal to not less than 110% of the public funds being secured after the deduction of the amount of deposit insurance. If a depository elects the pooled method (O.C.G.A. §45-8-13.1) the aggregate of the market value of the securities pledged to secure a pool of public funds shall be not less than 110% of the daily pool balance.

Acceptable security for deposits consists of any one of or any combination of the following:

- (1) Surety bond signed by a surety company duly qualified and authorized to transact business within the State of Georgia,
- (2) Insurance on accounts provided by the Federal Deposit Insurance Corporation,
- (3) Bonds, bills, notes, certificates of indebtedness or other direct obligations of the United States or of the State of Georgia,
- (4) Bonds, bills, notes, certificates of indebtedness or other obligations of the counties or municipalities of the State of Georgia,
- (5) Bonds of any public authority created by the laws of the State of Georgia, providing that the statute that created the authority authorized the use of the bonds for this purpose,
- (6) Industrial revenue bonds and bonds of development authorities created by the laws of the State of Georgia, and
- (7) Bonds, bills, notes, certificates of indebtedness, or other obligations of a subsidiary corporation of the United States government, which are fully guaranteed by the United States government both as to principal and interest or debt obligations issued by or securities guaranteed by the Federal Land Bank, the Federal Home Loan Bank, the Federal Intermediate Credit Bank, the Central Bank for Cooperatives, the Farm Credit Banks, the Federal Home Loan Mortgage Association, and the Federal National Mortgage Association.

Categorization of Deposits

Custodial credit risk is the risk that in the event of a bank failure, the School District's deposits may not be returned to it. The School District does not have a deposit policy for custodial credit risk. At June 30, 2023, the School District had deposits with a carrying amount of \$6,980,201.41, and a bank balance of \$7,447,306.90. The bank balances insured by Federal depository insurance were \$500,000.00 and the bank balances collateralized with securities held by the pledging financial institution's trust department in the School District's name were \$5,845,271.50.

At June 30, 2023, \$528,166.77 of the School District's bank balances were exposed to custodial credit risk. This balance was in the State's Secure Deposit Program (SDP).

The School District participates in the State's Secure Deposit Program (SDP), a multi-bank pledging pool. The SDP requires participating banks that accept public deposits in Georgia to operate under the policy and procedures of the program. The Georgia Office of State Treasurer (OST) sets the collateral requirements and pledging level for each covered depository. There are four tiers of collateralization levels specifying percentages of eligible securities to secure covered deposits: 25%, 50%, 75%, and 110%. The SDP also provides for collateral levels to be increased in the amount of up to 125% if economic or financial conditions warrants. The program lists the types of eligible criteria. The OST approves authorized custodians.

In accordance with the SDP, if a covered depository defaults, losses to public depositors are first satisfied with any applicable insurance, followed by demands of payment under any letters of credit or sale of the covered depository collateral. If necessary, any remaining losses are to be satisfied by assessments made against the other participating covered depositories. Therefore, for disclosure purposes, all deposits of the SDP are considered to be fully collateralized.

At June 30, 20223, \$573,868.63 of the School District's bank balance was exposed to custodial credit risk as follows:

Uninsured and Uncollateralized	\$ 573,868.63
Uninsured with collateral held by the pledging financial institution	-
Uninsured with collateral held by the pledging financial institution's trust department or agent but not in the School District's name	
Total	\$ 573,868.63

Reconciliation of cash and cash equivalents balances to carrying value of deposits:

Cash and cash equivalents		
Statement of Net Position	\$	13,127,264.48
Less:		
Investment pools reported as cash and cash equivalents		
Georgia Fund 1		6,147,063.07
	·	_
Total carrying value of deposits - June 30, 2023	\$	6,980,201.41

Categorization of Cash Equivalents

The School District reported cash equivalents of \$6,147,063.07 in Georgia Fund 1, a local government investment pool, which is included in the cash balances above. Georgia Fund 1 is not registered with the SEC as an investment company and does not operate in a manner consistent with the SEC's Rule 2a-7 of the Investment Company Act of 1940. The investment is valued at the pool's share price, \$1.00 per share, which approximates fair value. The pool is an AAAf rated investment pool by Fitch. The weighted average maturity of Georgia Fund 1 may not exceed 60 days. The weighted average maturity for Georgia Fund 1 on June 30, 2023 was 28 days.

Georgia Fund 1, administered by the State of Georgia, Office of the State Treasurer, is not required to be categorized since the School District did not own any specific identifiable securities in the pool. The investment policy of the State of Georgia, Office of the State Treasurer for the Georgia Fund 1, does not provide for investment in derivatives or similar investments. Additional information on the Georgia Fund 1 is disclosed in the State of Georgia Annual Comprehensive Financial Report, which is publicly available at https://sao.georgia.gov/statewide-reporting/acfr.

NOTE 5: CAPITAL ASSETS

The following is a summary of changes in the capital assets for governmental activities during the fiscal year:

		Balances July 1, 2022		Increases		Decreases		Balances June 30, 2023
Governmental Activities	-	-			-			
Capital Assets,								
Not Being Depreciated: Land	\$	72,035.00	¢		\$	_	\$	72,035.00
Construction in Progress	ф	702,453.86	Ψ	3,247,968.97	φ	_	Ψ	3,950,422.83
construction in Fregress	=	702,133.00		3/2 11/300.31	-			3,330,122.03
Total Capital Assets								
Not Being Depreciated	_	774,488.86		3,247,968.97	_	-		4,022,457.83
Capital Assets, Being Depreciated								
Buildings and Improvements		11,613,747.14		1.00		_		11,613,748.14
Equipment		1,509,395.87		62,105.00		_		1,571,500.87
Land Improvements		411,042.00		-		-		411,042.00
Less Accumulated								
Depreciation Depreciation								
Buildings and Improvements		7,150,456.16		472,224.36		_		7,622,680.52
Equipment		880,166.97		123,470.67		-		1,003,637.64
Land Improvements	_	404,372.00		6,671.00	_	-		411,043.00
Total Capital Assets,		5 000 100 00		(5.40.260.02)				4.550.000.05
Being Depreciated, Net	-	5,099,189.88		(540,260.03)	-	-		4,558,929.85
Governmental Activities								
Capital Assets - Net	\$_	5,873,678.74	\$	2,707,708.94	\$	-	\$	8,581,387.68

Current year depreciation expense by function is as follows:

Instruction		\$	345,202.17
Support Services			
General Administration	\$ 158,931.86		
Student Transportation Services	 97,378.00	_	256,309.86
Food Services			854.00
		\$	602,366.03

NOTE 6: LONG-TERM LIABILITIES

The changes in long-term liabilities during the fiscal year for governmental activities were as follows:

				Go	vernmental Ac	tivi	ties		
	-	Balance July 1, 2022	 Additions		Deductions		Balance June 30, 2023	_	Due Within One Year
General Obligation (G.O.) Bonds Unamortized Bond Premiums	\$	7,080,000.00 1,331,159.40	\$ -	\$ 	360,000.00 93,964.20	\$	6,720,000.00 S 1,237,195.20	\$ _	365,000.00 93,964.20
	\$	8,411,159.40	\$ -	\$	453,964.20	\$	7,957,195.20	\$_	458,964.20

General Obligation Bonds

The School District's bonded debt consists of general obligation bonds that are generally callable with interest payable semiannually. Bond proceeds primarily pay for acquiring or constructing capital facilities. The School District repays general obligation bonds from voter-approved sales taxes. General obligation bonds are direct obligations and pledge the full faith and credit of the School District.

The School District had no unused line of credit or outstanding notes from direct borrowings and direct placements related to governmental activities as of June 30, 2023. In the event the entity is unable to make the principal and interest payments using proceeds from the Education Special Purpose Local Option Sales Tax (ESPLOST), the debt will be satisfied from a direct annual ad valorem tax levied upon all taxable property within the School District. Additional security is provided by the State of Georgia Intercept Program which allows for state appropriations entitled to the School District to be transferred to the Debt Service Account Custodian for the payment of debt. General obligation bonds are direct obligations and pledge the full faith and credit of the School District.

Of the total amount originally authorized, \$1,170,000.00 remains unissued. General obligation bonds currently outstanding are as follows:

	Interest		Maturity		Amount		Amount
Description	Rates	Issue Date	Date	_	Issued		Outstanding
	·					-	
General Government - Series 2021	2% - 5%	2/18/2021	9/1/2037	\$	7,280,000.00	\$	6,720,000.00

The following schedule details debt service requirements to maturity for the School District's total general obligation bonds payable:

	_	General Ob	_	Unamortized	
Fiscal Year Ended June 30:		Principal	Interest		Bond Premium
2024	\$	365,000.00	\$ 251,250.00	\$	93,964.20
2025		375,000.00	236,450.00		93,964.20
2026		385,000.00	219,325.00		93,964.20
2027		395,000.00	199,825.00		93,964.20
2028		405,000.00	179,825.00		93,964.20
2029 - 2033		2,210,000.00	601,525.00		469,821.00
2034 - 2038		2,585,000.00	198,825.00		297,553.20
					_
Total Principal and Interest	\$	6,720,000.00	\$ 1,887,025.00	\$	1,237,195.20

NOTE 7: RISK MANAGEMENT

Insurance

The School District is exposed to various risks of loss related to torts; theft of, damage to and destruction of assets; errors or omissions; job related illness or injuries to employees; and natural disasters.

Georgia School Boards Association Risk Management Fund

The School District participates in the Georgia School Boards Association Risk Management Fund (the Fund), a public entity risk pool organized on August 1, 1994, to develop and administer a plan to reduce risk of loss on account of general liability, motor vehicle liability, errors and omissions liability, cyber risk and property damage, including safety engineering and other loss prevention and control techniques, and to administer the Fund including the processing and defense of claims brought against members of the Fund. The School District pays an annual contribution to the Fund for coverage. Reinsurance is provided to the Fund through agreements by the Fund with insurance companies according to their specialty for property (including coverage for flood and earthquake), machinery breakdown, general liability, errors and omissions, crime, cyber risk and automobile risks. Reinsurance limits and retentions vary by line of coverage.

Workers' Compensation

Georgia Education Workers' Compensation Trust

The School District participates in the Georgia Education Workers' Compensation Trust (the Trust), a public entity risk pool organized on December 1, 1991, to develop, implement and administer a program of workers' compensation self-insurance for its member organizations. The School District pays an annual premium to the Trust for its general workers' compensation insurance coverage. Specific excess of loss insurance coverage is provided through an agreement by the Trust with the Safety National Casualty Company to provide coverage for potential losses sustained by the Trust in excess of \$1.0 million loss per occurrence, up to the statutory limit. Employers' Liability insurance coverage is also provided with limits of \$2.0 million. The Trust covers the first \$1.0 million of each Employers Liability claim with Safety National providing additional Employers Liability limits up to a \$2.0 million per

occurrence maximum. Safety National Casualty Company also provides \$2.0 million in aggregate coverage to the Trust, attaching at 107% of the loss fund and based on the Fund's annual normal premium.

Unemployment Compensation

The School District is self-insured with regard to unemployment compensation claims. The School District accounts for claims within the general fund with expenses/expenditures and liability being reported when it is probable that a loss has occurred, and the amount of that loss can be reasonably estimated.

Changes in the unemployment compensation claims liability during the last two fiscal years are as follows:

		Beginning	Claims and		
		of Year	Changes in	Claims	End of Year
	_	Liability	 Estimates	Paid	Liability
	_				
2022	\$	-	\$ 5,110.00	\$ 5,110.00	\$
2023	\$	-	\$ -	\$ -	\$ -

Surety Bond

The School District purchased a surety bond to provide additional insurance coverage as follows:

Position Covered	 Amount
Superintendent	\$ 50,000.00

NOTE 8: FUND BALANCE CLASSIFICATION DETAILS

The School District's financial statements include the following amounts presented in the aggregate at June 30, 2023:

Nonspendable			
Inventories		\$	22,358.23
Restricted			
Continuation of Federal Programs	\$ 231,028.11		
Capital Projects	7,835,420.63		
Debt Service	1,095,498.11		9,161,946.85
Assigned	 _		
School Sctivity Accounts			45,080.69
Unassigned		_	4,550,586.82
Fund Balance, June 30, 2023		\$	13,779,972.59

When multiple categories of fund balance are available for an expenditure, the School District will start with the most restricted category and spend those funds first before moving down to the next category with available funds.

NOTE 9: SIGNIFICANT COMMITMENTS

Commitments under Construction Contracts

The following is an analysis of significant outstanding construction or renovation contracts executed by the School District as of June 30, 2023, together with funding available:

		Unearned		Payments		Funding
		Executed		through		Available
Project		Contracts (1)		June 30, 2023 (2)		From State (1)
21LW-720-001-/21ALW-720-001			-		-	
Randolph Clay Middle/High Facility	\$_	22,872,841.81	\$	3,852,498.13	\$	14,702,494.00

- (1) The amounts described are not reflected in the basic financial statements.
- (2) Payments include contracts and retainages payable at year-end.

NOTE 10: SIGNIFICANT CONTINGENT LIABILITIES

Federal Grants

Amounts received or receivable principally from the Federal government are subject to audit and review by grantor agencies. This could result in requests for reimbursement to the grantor agency for any costs which are disallowed under grant terms. Any disallowances resulting from the grantor audit may become a liability of the School District. However, the School District believes that such disallowances, if any, will be immaterial to its overall financial position.

Litigation

The School District is a defendant in various legal proceedings pertaining to matters incidental to the performance of routine School District operations. The ultimate disposition of these proceedings is not presently determinable but is not believed to have a material adverse effect on the financial condition of the School District.

NOTE 11: OTHER POST-EMPLOYMENT BENEFITS (OPEB)

Georgia School Personnel Post-Employment Health Benefit Fund

Plan Description: Certified teachers and non-certified public school employees of the School District as defined in §20-2-875 of the Official Code of Georgia Annotated (O.C.G.A.) are provided OPEB through the School OPEB Fund - a cost-sharing multiple-employer defined benefit post-employment healthcare plan, reported as an employee trust fund and administered by a Board of Community Health (Board). Title 20 of the O.C.G.A. assigns the authority to establish and amend the benefit terms of the group health plan to the Board.

Benefits Provided: The School OPEB Fund provides healthcare benefits for retirees and their dependents due under the group health plan for public school teachers, including librarians, other certified employees of public schools, regional educational service agencies and non-certified public school employees. Retiree medical eligibility is attained when an employee retires and is immediately eligible to draw a retirement annuity from Employees' Retirement System (ERS), Georgia Judicial Retirement System (JRS), Legislative Retirement System (LRS), Teachers Retirement System (TRS) or Public School Employees Retirement System (PSERS). If elected, dependent coverage starts on the same day as retiree coverage. Medicare-eligible retirees are offered Standard and Premium Medicare

Advantage plan options. Non-Medicare eligible retiree plan options include Health Reimbursement Arrangement (HRA), Health Maintenance Organization (HMO) and a High Deductible Health Plan (HDHP). The School OPEB Fund also pays for administrative expenses of the fund. By law, no other use of the assets of the School OPEB Fund is permitted.

Contributions: As established by the Board, the School OPEB Fund is substantially funded on a payas-you-go basis; that is, annual cost of providing benefits will be financed in the same year as claims occur. Contributions to the School OPEB Fund from the School District were \$218,218.00 for the year ended June 30, 2023. Active employees are not required to contribute to the School OPEB Fund.

OPEB Liabilities, OPEB Expense, and Deferred Outflows of Resources and Deferred Inflows of Resources Related to OPEB

At June 30, 2023, the School District reported a liability of \$6,530,752.00 for its proportionate share of the net OPEB liability. The net OPEB liability was measured as of June 30, 2022. The total OPEB liability used to calculate the net OPEB liability was based on an actuarial valuation as of June 30, 2021. An expected total OPEB liability as of June 30, 2022 was determined using standard roll-forward techniques. The School District's proportion of the net OPEB liability was actuarially determined based on employer contributions during the fiscal year ended June 30, 2022. At June 30, 2022, the School District's proportion was 0.065946%, which was an decrease of 0.000126% from its proportion measured as of June 30, 2021.

For the year ended June 30, 2023, the School District recognized OPEB expense of (\$637,255.00). At June 30, 2023, the School District reported deferred outflows of resources and deferred inflows of resources related to OPEB from the following sources:

	_	0	PE	В
	_	Deferred		Deferred
		Outflows of		Inflows of
	_	Resources		Resources
Differences between expected and actual experience	\$	260,679.00	\$	2,566,783.00
Changes of assumptions		994,647.00		1,320,854.00
Net difference between projected and actual earnings on OPEB plan investments		39,836.00		-
Changes in proportion and differences between School District contributions and proportionate share of contributions		22,033.00		861,217.00
School District contributions subsequent to the measurement date	_	218,218.00		
Total	\$	1,535,413.00	\$	4,748,854.00

School District contributions subsequent to the measurement date are reported as deferred outflows of resources and will be recognized as a reduction of the net OPEB liability in the year ended June 30, 2024. Other amounts reported as deferred outflows of resources and deferred inflows of resources related to OPEB will be recognized in OPEB expense as follows:

Year Ended June 30:	 OPEB
2024	\$ (1,064,535.00)
2025	\$ (848,331.00)
2026	\$ (595,228.00)
2027	\$ (612,126.00)
2028	\$ (281,751.00)
Thereafter	\$ (29,688.00)

Actuarial Assumptions: The total OPEB liability as of June 30, 2022 was determined by an actuarial valuation as of June 30, 2021 using the following actuarial assumptions and other inputs, applied to all periods included in the measurement and rolled forward to the measurement date of June 30, 2022:

OPEB:

Inflation	2.50%
Salary increases	3.00% – 8.75%, including inflation
Long-term expected rate of return	7.00%, compounded annually, net of investment expense, and including inflation
Healthcare cost trend rate	
Pre-Medicare Eligible	6.50%
Medicare Eligible	5.00%
Ultimate trend rate	
Pre-Medicare Eligible	4.50%
Medicare Eligible	4.50%
Year of Ultimate trend rate	
Pre-Medicare Eligible	2029
Medicare Eligible	2023

The Plan currently uses mortality tables that vary by age, gender, and health status (i.e. disabled or not disabled) as follows:

For TRS members: Post-retirement mortality rates for service retirements and beneficiaries
were based on the Pub-2010 Teachers Headcount Weighted Below Median Healthy Retiree
mortality table (ages set forward one year and adjusted 106%) with the MP-2019 Projection
scale applied generationally. The rates of improvement were reduced by 20% for all years prior
to the ultimate rate. Post-retirement mortality rates for disability retirements were based on the

Pub-2010 Teachers Mortality Table for Disabled Retirees (ages set forward one year and adjusted 106%) with the MP-2019 Projection scale applied generationally. The rates of improvement were reduced by 20% for all years prior to the ultimate rate. The Pub-2010 Teachers Headcount Weighted Below Median Employee mortality table with ages set forward one year and adjusted 106% was used for death prior to retirement. Future improvement in mortality rates was assumed using the MP-2019 Projection scale generationally. These rates of improvement were reduced by 20% for all years prior to the ultimate rate.

• For PSERS members: Pre-retirement mortality rates were based on the Pub-2010 General Employee Mortality Table, with no adjustment, with the MP-2019 Projection scale applied generationally. Post-retirement mortality rates for service retirements were based on the Pub-2010 General Healthy Annuitant Mortality Table (ages set forward one year and adjusted 101% for males and 103% for females) with the MP-2019 Projection scale applied generationally. Post-retirement mortality rates for disability retirements were based on the Pub-2010 General Disabled Mortality Table (ages set back three years for males and adjusted 103% for males and 106% for females) with the MP-2019 Projection scaled applied generationally. Post-retirement mortality rates for beneficiaries were based on the Pub-2010 General Contingent Survivor Mortality Table (ages set forward two years and adjusted 104% for males and 99% for females) with the MP-2019 Projection scale applied generationally.

The actuarial assumptions used in the June 30, 2021 valuation were based on the results of an actuarial experience study for the pension systems, which covered the five-year period ending June 30, 2018, with the exception of the assumed annual rate of inflation which was changed from 2.75% to 2.50%, effective with the June 30, 2018 valuation.

The remaining actuarial assumptions (e.g., initial per capita costs, health care cost trends, rate of plan participation, rates of plan election, etc.) used in the June 30, 2021 valuation were based on a review of recent plan experience done concurrently with the June 30, 2021 valuation.

Projection of benefits for financial reporting purposes are based on the substantive plan (the plan as understood by the employer and plan members) and include the types of benefits provided at the time of each valuation and the historical pattern of sharing of benefit costs between the employer and plan members to that point. The actuarial methods and assumptions used include techniques that are designed to reduce the effects of short-term volatility in actuarial accrued liabilities and the actuarial value of assets, consistent with the long-term perspective of the calculation.

The long-term expected rate of return on OPEB plan investments was determined using a log-normal distribution analysis in which best-estimate ranges of expected future real rates of return (expected nominal returns, net of investment expense and the assumed rate of inflation) are developed for each major asset class. These ranges are combined to produce the long-term expected rate of return by weighting the expected future real rates of return by the target asset allocation percentage and by adding expected inflation. The target allocation and best estimates of arithmetic real rates of return for each major asset class are summarized in the following table:

Asset Class	Target Allocation	Long-Term Expected Real Rate of Return*			
Fixed income	30.00%	2.00%			
Equities	70.00%	9.40%			
Total	100.00%				

^{*} Net of inflation

Discount Rate: In order to measure the total OPEB liability for the School OPEB, a single equivalent interest rate of 3.57% was used as the discount rate, as compared with last year's rate of 2.20%. The plan's fiduciary net position was projected to not be able to make all future benefit payments of current plan members. Therefore, the municipal bond rate as used for the long-term rate of return was applied to all periods of projected benefit payments to determine total OPEB liability. This is comprised mainly of the yield or index rate for 20 year tax-exempt general obligation bonds with an average rating of AA or higher (3.54% per the Municipal Bond Index Rate). The projection of cash flows used to determine the discount rate assumed that contributions from members and from the employers will be made at the current level as averaged over the last five years, adjusted for annual projected changes in headcount. Projected future benefit payments for all current plan members were projected through 2128.

Sensitivity of the School District's Proportionate Share of the Net OPEB Liability to Changes in the Discount Rate: The following presents the School District's proportionate share of the net OPEB liability calculated using the discount rate of 3.57%, as well as what the School District's proportionate share of the net OPEB liability would be if it were calculated using a discount rate that is 1-percentage-point lower (2.57%) or 1-percentage-point higher (4.57%) than the current discount rate:

	1% Decrease				1% Increase
	 (2.57%)			_	(4.57%)
School District's proportionate share of the Net OPEB liability	\$ 7,387,065.00	\$	6,530,752.00	\$	5,804,990.00

Sensitivity of the School District's Proportionate Share of the Net OPEB Liability to Changes in the Healthcare Cost Trend Rates: The following presents the School District's proportionate share of the net OPEB liability, as well as what the School District's proportionate share of the net OPEB liability would be if it were calculated using healthcare cost trend rates that are 1-percentage-point lower or 1-percentage-point higher than the current healthcare cost trend rates:

	Current Healthcare					
		1% Decrease	_	Cost Trend Rate	_	1% Increase
School District's proportionate share						
of the Net OPEB liability	\$	5,627,024.00	\$	6,530,752.00	\$	7,641,431.00

OPEB Plan Fiduciary Net Position: Detailed information about the OPEB plan's fiduciary net position is available in the Annual Comprehensive Financial Report, which is publicly available at https://sao.georgia.gov/statewide-reporting/acfr.

NOTE 12: RETIREMENT PLANS

The School District participates in various retirement plans administered by the State of Georgia, as further explained below.

Teachers Retirement System of Georgia (TRS)

Plan Description: All teachers of the School District as defined in O.C.G.A. §47-3-60 and certain other support personnel as defined by O.C.G.A. §47-3-63 are provided a pension through the Teachers Retirement System of Georgia (TRS). TRS, a cost-sharing multiple-employer defined benefit pension plan, is administered by the TRS Board of Trustees (TRS Board). Title 47 of the O.C.G.A. assigns the authority to establish and amend the benefit provisions to the State Legislature. The Teachers Retirement System of Georgia issues a publicly available separate financial report that can be obtained at www.trsga.com/publications.

Benefits Provided: TRS provides service retirement, disability retirement, and death benefits. Normal retirement benefits are determined as 2% of the average of the employee's two highest paid consecutive years of service, multiplied by the number of years of creditable service up to 40 years. An employee is eligible for normal service retirement after 30 years of creditable service, regardless of age, or after 10 years of service and attainment of age 60. Ten years of service is required for disability and death benefits eligibility. Disability benefits are based on the employee's creditable service and compensation up to the time of disability. Death benefits equal the amount that would be payable to the employee's beneficiary had the employee retired on the date of death. Death benefits are based on the employee's creditable service and compensation up to the date of death.

Contributions: Per Title 47 of the O.C.G.A., contribution requirements of active employees and participating employers, as actuarially determined, are established and may be amended by the TRS Board. Pursuant to O.C.G.A. §47-3-63, the employer contributions for certain full-time public school support personnel are funded on behalf of the employer by the State of Georgia. Contributions are expected to finance the costs of benefits earned by employees during the year, with an additional amount to finance any unfunded accrued liability. Employees were required to contribute 6.00% of their annual pay during fiscal year 2023. The School District's contractually required contribution rate for the year ended June 30, 2023 was 19.98% of annual School District payroll, of which 19.78% of

payroll was required from the School District and 0.20% of payroll was required from the State. For the current fiscal year, employer contributions to the pension plan were \$1,108,726.00 and \$11,371.62 from the School District and the State, respectively.

Public School Employees Retirement System (PSERS)

Plan Description: PSERS is a cost-sharing multiple-employer defined benefit pension plan established by the Georgia General Assembly in 1969 for the purpose of providing retirement allowances for public school employees who are not eligible for membership in the Teachers Retirement System of Georgia. The ERS Board of Trustees, plus two additional trustees, administers PSERS. Title 47 of the O.C.G.A. assigns the authority to establish and amend the benefit provisions to the State Legislature. PSERS issues a publicly available financial report that can be obtained at www.ers.ga.gov/financials.

Benefits Provided: A member may retire and elect to receive normal monthly retirement benefits after completion of ten years of creditable service and attainment of age 65. A member may choose to receive reduced benefits after age 60 and upon completion of ten years of service.

Upon retirement, the member will receive a monthly benefit of \$15.75, multiplied by the number of years of creditable service. Death and disability benefits are also available through PSERS. Additionally, PSERS may make periodic cost-of-living adjustments to the monthly benefits. Upon termination of employment, member contributions with accumulated interest are refundable upon request by the member. However, if an otherwise vested member terminates and withdraws his/her member contribution, the member forfeits all rights to retirement benefits.

Contributions: The general assembly makes an annual appropriation to cover the employer contribution to PSERS on behalf of local school employees (bus drivers, cafeteria workers, and maintenance staff). The annual employer contribution required by statute is actuarially determined and paid directly to PSERS by the State Treasurer in accordance with O.C.G.A. §47-4-29(a) and 60(b). Contributions are expected to finance the costs of benefits earned by employees during the year, with an additional amount to finance any unfunded accrued liability.

Individuals who became members prior to July 1, 2012 contribute \$4 per month for nine months each fiscal year. Individuals who became members on or after July 1, 2012 contribute \$10 per month for nine months each fiscal year. The State of Georgia, although not the employer of PSERS members, is required by statute to make employer contributions actuarially determined and approved and certified by the PSERS Board of Trustees. The current fiscal year contribution was \$18,522.00.

Pension Liabilities, Pension Expense, and Deferred Outflows of Resources and Deferred Inflows of Resources Related to Pensions

At June 30, 2023, the School District reported a liability of \$13,468,384.00 for its proportionate share of the net pension liability for TRS.

The TRS net pension liability reflected a reduction for support provided to the School District by the State of Georgia for certain public school support personnel. The amount recognized by the School District as its proportionate share of the net pension liability, the related State of Georgia support, and the total portion of the net pension liability that was associated with the School District were as follows:

School District's proportionate share of the net pension liability	\$ 13,468,384.00
State of Georgia's proportionate share of the net pension liability associated with the School District	 134,759.00
Total	\$ 13,603,143.00

The net pension liability for TRS was measured as of June 30, 2022. The total pension liability used to calculate the net pension liability was based on an actuarial valuation as of June 30, 2021. An expected total pension liability as of June 30, 2022 was determined using standard roll-forward techniques. The School District's proportion of the net pension liability was based on contributions to TRS during the fiscal year ended June 30, 2022.

At June 30, 2022, the School District's TRS proportion was 0.041477%, which was an increase of 0.000708% from its proportion measured as of June 30, 2021.

At June 30, 2023, the School District did not have a PSERS liability for a proportionate share of the net pension liability because of a Special Funding Situation with the State of Georgia, which is responsible for the net pension liability of the plan. The amount of the State's proportionate share of the net pension liability associated with the School District is \$171,534.00.

The PSERS net pension liability was measured as of June 30, 2022. The total pension liability used to calculate the net pension liability was based on an actuarial valuation as of June 30, 2021. An expected total pension liability as of June 30, 2022 was determined using standard roll-forward techniques. The State's proportion of the net pension liability associated with the School District was based on actuarially determined contributions paid by the State during the fiscal year ended June 30, 2022.

For the year ended June 30, 2023, the School District recognized pension expense of \$1,700,418.19 for TRS, and \$43,106.00 for PSERS and revenue of \$18,495.00 for TRS and \$43,106.00 for PSERS. The revenue is support provided by the State of Georgia. For TRS the State of Georgia support is provided only for certain support personnel.

RANDOLPH COUNTY BOARD OF EDUCATION NOTES TO THE BASIC FINANCIAL STATEMENTS JUNE 30, 2023

At June 30, 2023, the School District reported deferred outflows of resources and deferred inflows of resources related to pensions from the following sources:

		-	ΓRS	
		Deferred		Deferred
		Outflows of		Inflows of
	_	Resources	_	Resources
Differences between expected and actual experience	\$	559,076.00	\$	70,106.00
Changes in assumptions		2,027,421.00		-
Net difference between projected and actual earnings on pension plan investments		2,646,154.00		-
Changes in proportion and differences between School District contributions and proportionate share of contributions		99,507.00		471,302.00
School District contributions subsequent to the measurement date	_	1,108,726.00	_	
Total	\$_	6,440,884.00	\$_	541,408.00

The School District contributions subsequent to the measurement date for TRS are reported as deferred outflows of resources and will be recognized as a reduction of the net pension liability in the year ended June 30, 2024. Other amounts reported as deferred outflows of resources and deferred inflows of resources related to pensions will be recognized in pension expense as follows:

Year Ended June 30:	TRS				
2024	\$	1,195,354.00			
2025	\$	929,278.00			
2026	\$	722,340.00			
2027	\$	1,943,779.00			

RANDOLPH COUNTY BOARD OF EDUCATION NOTES TO THE BASIC FINANCIAL STATEMENTS JUNE 30, 2023

Actuarial Assumptions: The total pension liability as of June 30, 2022 was determined by an actuarial valuation as of June 30, 2021, using the following actuarial assumptions, applied to all periods included in the measurement:

Teachers Retirement System:

Inflation 2.50%

Salary increases 3.00% – 8.75%, average, including inflation

Investment rate of return 6.90%, net of pension plan investment

expense, including inflation

Post-retirement benefit increases 1.50% semi-annually

Post-retirement mortality rates for service retirements and beneficiaries were based on the Pub-2010 Teachers Headcount Weighted Below Median Healthy Retiree mortality table (ages set forward one year and adjusted 106%) with the MP-2019 Projection scale applied generationally. The rates of improvement were reduced by 20% for all years prior to the ultimate rate. Post-retirement mortality rates for disability retirements were based on the Pub-2010 Teachers Mortality Table for Disabled Retirees (ages set forward one year and adjusted 106%) with the MP-2019 Projection scale applied generationally. The rates of improvement were reduced by 20% for all years prior to the ultimate rate. The Pub-2010 Teachers Headcount Weighted Below Median Employee mortality table with ages set forward one year and adjusted 106% as used for death prior to retirement. Future improvement in mortality rates was assumed using the MP-2019 Projection scale generationally. These rates of improvement were reduced by 20% for all years prior to the ultimate rate.

The actuarial assumptions used in the June 30, 2021 valuation were based on the results of an actuarial experience study for the period July 1, 2013 – June 30, 2018, with the exception of the investment rate of return and payroll growth assumption.

Public School Employees Retirement System:

Inflation 2.50% Salary increases N/A

Investment rate of return 7.00%, net of pension plan investment

expense, including inflation

Post-retirement benefit increases 1.50% semi-annually

RANDOLPH COUNTY BOARD OF EDUCATION NOTES TO THE BASIC FINANCIAL STATEMENTS JUNE 30, 2023

Mortality rates are as follows:

- The Pub-2010 General Employee Table, with no adjustments, projected generationally with the MP-2019 scale is used for both males and females while in active service.
- The Pub-2010 Family of Tables projected generationally with the MP-2019 Scale and with further adjustments are used for post-retirement mortality assumptions as follows:

Participant Type	Membership Table	Set Forward (+)/ Setback (-)	Adjustment to Rates
Service Retirees	General Healthy Below- Median Annuitant	Male: +2; Female: +2	Male: 101%; Female: 103%
Disability Retirees	General Disabled	Male: -3; Female: 0	Male: 103%; Female: 106%
Beneficiaries	General Below-Median Contingent Survivors	Male: +2; Female: +2	Male: 104%; Female: 99%

The actuarial assumptions used in the June 30, 2021 valuation were based on the results of an actuarial experience study for the period July 1, 2014 – June 30, 2019.

The long-term expected rate of return on TRS and PSERS pension plan investments was determined using a log-normal distribution analysis in which best-estimate ranges of expected future real rates of return (expected returns, net of pension plan investment expense and inflation) are developed for each major asset class. These ranges are combined to produce the long-term expected rate of return by weighting the expected future real rates of return by the target asset allocation percentage and by adding expected inflation. The target allocation and estimates of arithmetic real rates of return for each major asset class are summarized in the following table:

	TRS/PSERS	Long-Term
	Target	Expected Real
Asset Class	Allocation	Rate of Return*
Fixed income	30.00%	0.20%
Domestic large stocks	46.30%	9.40%
Domestic small stocks	1.20%	13.40%
International developed market stocks	12.30%	9.40%
International emerging market stocks	5.20%	11.40%
Alternative	5.00%	10.50%
Total	100.00%	

^{*} Rates shown are net of inflation


Discount Rate: The discount rate used to measure the total TRS pension liability was 6.90%. The discount rate used to measure the total PSERS pension liability was 7.00%. The projection of cash flows used to determine the discount rate assumed that plan member contributions will be made at the current contribution rate and that employer and nonemployer contributions will be made at rates equal to the difference between actuarially determined contribution rates and the member rate. Based on those assumptions, the TRS and PSERS pension plans' fiduciary net position were projected to be available to make all projected future benefit payments of current plan members. Therefore, the long-term expected rate of return on pension plan investments was applied to all periods of projected benefit payments to determine the total pension liability.

RANDOLPH COUNTY BOARD OF EDUCATION NOTES TO THE BASIC FINANCIAL STATEMENTS JUNE 30, 2023

Sensitivity of the School District's Proportionate Share of the Net Pension Liability to Changes in the Discount Rate: The following presents the School District's proportionate share of the net pension liability calculated using the discount rate of 6.90%, as well as what the School District's proportionate share of the net pension liability would be if it were calculated using a discount rate that is 1-percentage-point lower (5.90%) or 1-percentage-point higher (7.90%) than the current rate:

		1% Decrease	Curre	nt Discount Rate		1% Increase
Teachers Retirement System:	_	(5.90%)		(6.90%)	_	(7.90%)
School District's proportionate share						
of the net pension liability	\$	20,319,331.00	\$	13,468,384.00	\$	7,873,679.00

Pension Plan Fiduciary Net Position: Detailed information about the pension plan's fiduciary net position is available in the separately issued TRS and PSERS financial report which is publicly available at www.trsga.com/publications and www.trsga.com/publications an



RANDOLPH COUNTY BOARD OF EDUCATION REQUIRED SUPPLEMENTARY INFORMATION SCHEDULE OF PROPORTIONATE SHARE OF THE NET PENSION LIABILITY TEACHERS RETIREMENT SYSTEM OF GEORGIA

	School										Plan fiduciary
	District's			Stat	te of Georgia's					School District's	net position as
For the	proportion			prop	ortionate share					proportionate	a percentage
Year	of the	S	chool District's		of the NPL					share of the NPL as	of the total
Ended	Net Pension	pro	portionate share	asso	ciated with the		School District's			a percentage of its	pension
June 30	Liability (NPL)		of the NPL	Sc	chool District	Total		CC	overed payroll	covered payroll	liability
2023	0.414770%	\$	13,468,384.00	\$	134,759.00	\$	13,603,143.00	\$	5,677,749.64	237.21%	72.85%
2022	0.040769%	\$	3,605,746.00	\$	36,085.00	\$	3,641,831.00	\$	5,434,147.75	66.35%	92.03%
2021	0.043544%	\$	10,548,061.00	\$	102,467.00	\$	10,650,528.00	\$	5,676,762.20	185.81%	77.01%
2020	0.044964%	\$	9,668,476.00	\$	91,602.00	\$	9,760,078.00	\$	5,539,473.19	174.54%	78.56%
2019	0.046261%	\$	8,587,033.00	\$	81,117.00	\$	8,668,150.00	\$	5,582,398.96	153.82%	80.27%
2018	0.048886%	\$	9,085,614.00	\$	82,519.00	\$	9,168,133.00	\$	5,667,020.24	160.32%	79.33%
2017	0.050228%	\$	10,362,596.00	\$	95,935.00	\$	10,458,531.00	\$	5,562,967.92	186.28%	76.06%
2016	0.053010%	\$	7,659,198.00	\$	73,532.00	\$	7,732,730.00	\$	5,356,297.85	142.99%	81.44%
2015	0.054019%	\$	6,824,588.00	\$	66,074.00	\$	6,890,662.00	\$	5,510,977.36	123.84%	84.03%

RANDOLPH COUNTY BOARD OF EDUCATION REQUIRED SUPPLEMENTARY INFORMATION SCHEDULE OF CONTRIBUTIONS TEACHERS RETIREMENT SYSTEM OF GEORGIA

For the Year Contractually required Ended June 30 contribution		ibutions in relation to ontractually required contribution	Contri	bution deficiency (excess)	chool District's overed payroll	Contribution as a percentage of covered payroll	
2023	\$	1,108,726.00	\$ 1,108,726.00	\$	-	\$ 5,606,361.47	19.78%
2022	\$	1,113,657.00	\$ 1,113,657.00	\$	-	\$ 5,677,749.64	19.61%
2021	\$	1,025,635.19	\$ 1,025,635.19	\$	-	\$ 5,434,147.75	18.87%
2020	\$	1,188,850.53	\$ 1,188,850.53	\$	-	\$ 5,676,762.20	20.94%
2019	\$	1,146,867.04	\$ 1,146,867.04	\$	-	\$ 5,539,423.19	20.70%
2018	\$	929,656.75	\$ 929,656.75	\$	-	\$ 5,582,398.96	16.65%
2017	\$	801,406.00	\$ 801,406.00	\$	-	\$ 5,667,020.24	14.14%
2016	\$	786,557.75	\$ 786,557.75	\$	-	\$ 5,562,967.92	14.14%
2015	\$	704,353.17	\$ 704,353.17	\$	-	\$ 5,356,297.85	13.15%

RANDOLPH COUNTY BOARD OF EDUCATION REQUIRED SUPPLEMENTARY INFORMATION SCHEDULE OF PROPORTIONATE SHARE OF THE NET PENSION LIABILITY PUBLIC SCHOOL EMPLOYEES RETIREMENT SYSTEM OF GEORGIA

For the Year Ended June 30	School District's proportion of the Net Pension Liability (NPL)	State of Georgia's proportionate share nool District's of the NPL ortionate share associated with the School District's of the NPL School District Total covered payroll			School District's proportionate share of the NPL as a percentage of its covered payroll	Plan fiduciary net position as a percentage of the total pension liability			
2023	0.00%	\$ -	\$	171,534.00	\$ 171,534.00	\$	335,648.28	N/A	81.21%
2022	0.00%	\$ -	\$	18,245.00	\$ 18,245.00	\$	341,061.10	N/A	98.00%
2021	0.00%	\$ -	\$	101,610.00	\$ 101,610.00	\$	271,447.09	N/A	84.45%
2020	0.00%	\$ -	\$	114,528.00	\$ 114,528.00	\$	329,092.29	N/A	85.02%
2019	0.00%	\$ -	\$	144,677.00	\$ 144,677.00	\$	371,463.77	N/A	85.26%
2018	0.00%	\$ -	\$	134,781.00	\$ 134,781.00	\$	402,457.56	N/A	85.69%
2017	0.00%	\$ -	\$	194,648.00	\$ 194,648.00	\$	392,151.00	N/A	81.00%
2016	0.00%	\$ -	\$	117,900.00	\$ 117,900.00	\$	360,597.95	N/A	87.00%
2015	0.00%	\$ -	\$	110,827.00	\$ 110,827.00	\$	430,082.81	N/A	88.29%

RANDOLPH COUNTY BOARD OF EDUCATION REQUIRED SUPPLEMENTARY INFORMATION SCHEDULE OF PROPORTIONATE SHARE OF THE NET OPEB LIABILITY SCHOOL OPEB FUND

								School District's proportionate	
For the Year Ended June 30	School District's proportion of the Net OPEB Liability (NOL)	ichool District's portionate share of the NOL	prop share asso	of Georgia's cortionate of the NOL ciated with hool District	_	Total	chool District's vered-employee payroll	share of the NOL as a percentage of its covered- employee payroll	Plan fiduciary net position as a percentage of the total OPEB liability
2023	0.065946%	\$ 6,530,752.00	\$	-	\$	6,530,752.00	\$ 5,297,023.57	123.29%	6.17%
2022	0.066072%	\$ 7,156,144.00	\$	-	\$	7,156,144.00	\$ 5,217,521.68	137.16%	6.14%
2021	0.068258%	\$ 10,025,511.00	\$	-	\$	10,025,511.00	\$ 5,111,862.98	196.12%	3.99%
2020	0.071386%	\$ 8,760,593.00	\$	-	\$	8,760,593.00	\$ 5,081,125.20	172.41%	4.63%
2019	0.073294%	\$ 9,315,443.00	\$	-	\$	9,315,443.00	\$ 4,921,977.31	189.26%	2.93%
2018	0.080811%	\$ 11,353,913.00	\$	-	\$	11,353,913.00	\$ 3,126,011.10	363.21%	1.61%

RANDOLPH COUNTY BOARD OF EDUCATION REQUIRED SUPPLEMENTARY INFORMATION SCHEDULE OF CONTRIBUTIONS SCHOOL OPEB FUND

For the Year Ended June 30	Contractually required contribution		 butions in relation to ontractually required contribution	tion deficiency excess)	School District's covered-employee payroll		Contribution as a percentage of covered-employee payroll	
2023	\$	218,218.00	\$ 218,218.00	\$ -	\$	5,147,748.87	4.24%	
2022	\$	238,444.00	\$ 238,444.00	\$ -	\$	5,297,023.57	4.50%	
2021	\$	245,778.00	\$ 245,778.00	\$ -	\$	5,217,521.68	4.71%	
2020	\$	230,832.00	\$ 230,832.00	\$ -	\$	5,111,862.98	4.52%	
2019	\$	384,465.00	\$ 384,465.00	\$ -	\$	5,081,125.20	7.57%	
2018	\$	379,873.00	\$ 379,873.00	\$ -	\$	4,921,977.31	7.72%	

RANDOLPH COUNTY BOARD OF EDUCATION NOTES TO THE REQUIRED SUPPLEMENTARY INFORMATION FOR THE YEAR ENDED JUNE 30, 2023

Teachers Retirement System

Change of benefit terms: There have been no changes in benefit terms.

Changes of assumptions: On November 18, 2015, the Board adopted recommended changes to the economic and demographic assumptions utilized by the System. Primary among the changes were the updates to rates of mortality, retirement, disability, withdrawal and salary increases. The expectation of retired life mortality was changed to RP-2000 White Collar Mortality Table with future mortality improvement projected to 2025 with the Society of Actuaries' projection scale BB (set forward one year for males).

On May 15, 2019, the Board adopted recommended changes from the smoothed valuation interest rate methodology that has been in effect since June 30, 2009, to a constant interest rate method. In conjunction with the methodology, the long-term assumed rate of return in assets (discount rate) has been changed from 7.50% to 7.25%, and the assumed annual rate of inflation has been reduced from 2.75% to 2.50%.

In 2019 and later, the expectation of retired life mortality was changed to the Pub-2010 Teacher Headcount Weighted Below Median Healthy Retiree mortality table from the RP-2000 Mortality Tables. In 2019, rates of withdrawal, retirement, disability and mortality were adjusted to more closely reflect actual experience.

On May 11, 2022, the Board adopted recommended changes to the long-term assumed rate of return and payroll growth assumption utilized by the System. The long-term assumed rate of return was changed from 7.25% to 6.90%, and the payroll growth assumption was changed from 3.00% to 2.50%.

Public School Employees Retirement System

Changes of benefit terms: There have been no changes in benefit terms.

Changes of assumptions: On December 17, 2015, the Board adopted recommended changes to the economic and demographic assumptions utilized by the System. Primary among the changes were the updates to rates of mortality, retirement and withdrawal. The expectation of retired life mortality was changed to the RP-2000 Blue Collar Mortality Table projected to 2025 with projection scale BB (set forward 3 years for males and 2 years for females).

A new funding policy was initially adopted by the Board on March 15, 2018, and most recently amended on December 17, 2020. Because of this new funding policy, the assumed investment rate of return was reduced from 7.50% to 7.40% for the June 30, 2017 actuarial valuation and further reduced from 7.40% to 7.30% for the June 30, 2018 actuarial valuation.

On December 17, 2020, the Board adopted recommended changes to the economic and demographic assumptions utilized by the System based on the experience study prepared for the five-year period ending June 30, 2019. Primary among the changes were the updates to rates or mortality, retirement, disability, and withdrawal. This also included a change to the long-term assumed investment rate of return to 7.00%. These assumption changes are reflected in the calculation of the June 30, 2021 Total Pension Liability.

School OPEB Fund

Changes of benefit terms: There have been no changes in benefit terms.

Changes in assumptions: June 30, 2020 valuation: Decremental assumptions were changed to reflect the Employees' Retirement System's experience study. Approximately 0.10% of employees are members of the Employees' Retirement System.

June 30, 2019 valuation: Decremental assumptions were changed to reflect the Teachers Retirement System's experience study.

June 30, 2018 valuation: The inflation assumption was lowered from 2.75% to 2.50%.

June 30, 2017 valuation: The participation assumption, tobacco use assumption and morbidity factors were revised.

June 30, 2015 valuation: Decremental and underlying inflation assumptions were changed to reflect the Retirement Systems' experience studies.

June 30, 2012 valuation: A data audit was performed and data collection procedures and assumptions were changed.

The discount rate was updated from 3.07% as of June 30, 2016 to 3.58% as of June 30, 2017, to 3.87% as of June 30, 2018, back to 3.58% as of June 30, 2019, and to 2.22% as of June 30, 2020.

RANDOLPH COUNTY BOARD OF EDUCATION GENERAL FUND

SCHEDULE OF REVENUES, EXPENDITURES, AND CHANGES IN FUND BALANCES BUDGET AND ACTUAL YEAR ENDED JUNE 30, 2023

		NONAPPROPRIAT	ED BUDGETS	ACTUAL	VARIANCE
		ORIGINAL (1)	FINAL (1)	AMOUNTS	OVER/UNDER
REVENUES					
Property Taxes	\$	599,950.00 \$	500,850.00 \$	4,191,815.53 \$	3,690,965.53
Sales Taxes		3,150,000.00	3,150,000.00	21,389.20	(3,128,610.80)
State Funds		4,949,131.00	5,204,184.00	5,207,814.68	3,630.68
Federal Funds		6,229,396.00	5,656,063.00	5,722,279.84	66,216.84
Charges for Services		22,000.00	22,000.00	160,738.44	138,738.44
Investment Earnings		65.00	65.00	25.01	(39.99)
Miscellaneous		32,350.00	245,815.00	222,793.63	(23,021.37)
Total Revenues		14,982,892.00	14,778,977.00	15,526,856.33	747,879.33
<u>EXPENDITURES</u>					
Current					
Instruction		6,461,596.50	6,044,631.00	5,885,171.41	159,459.59
Support Services					
Pupil Services		1,386,981.00	902,128.00	1,110,993.16	(208,865.16)
Improvement of Instructional Services		1,843,001.00	1,586,744.00	1,736,881.60	(150,137.60)
Educational Media Services		353,952.00	161,571.00	151,038.37	10,532.63
General Administration		601,330.00	630,924.00	491,369.61	139,554.39
School Administration		1,215,800.00	988,146.00	1,007,218.13	(19,072.13)
Business Administration		398,169.00	337,837.00	356,032.30	(18,195.30)
Maintenance and Operation of Plant		1,397,334.00	1,588,250.00	1,487,565.01	100,684.99
Student Transportation Services		616,070.00	735,096.00	714,962.14	20,133.86
Central Support Services		85,000.00	172,244.00	163,741.25	8,502.75
Other Support Services		-	-	7,870.00	(7,870.00)
Food Services Operation		826,738.00	931,352.00	927,986.73	3,365.27
Total Expenditures		15,185,971.50	14,078,923.00	14,040,829.71	38,093.29
Excess of Revenues over (under) Expenditures		(203,079.50)	700,054.00	1,486,026.62	785,972.62
OTHER FINANCING SOURCES(USES)					
Transfers In		155,762.00	187,101.00	-	(187,101.00)
Transfers Out		(155,762.00)	(187,101.00)	-	187,101.00
Total Other Financing Sources (Uses)					-
Net Change in Fund Balances		(203,079.50)	700,054.00	1,486,026.62	785,972.62
Fund Balances - Beginning		3,336,816.27	3,336,816.27	3,363,027.23	26,210.96
Adjustments	_		2,762.91		(2,762.91)
Fund Balances - Ending	\$	3,133,736.77 \$	4,039,633.18 \$	4,849,053.85 \$	809,420.67

Notes to the Schedule of Revenues, Expenditures and Changes in Fund Balances Budget and Actual

(1) Original and Final Budget amounts do not include the budgeted revenues or expenditures of the various principal accounts. The actual revenues and expenditures of the various principal accounts are \$263,470.97 and \$260,592.22, respectively.

The accompanying schedule of revenues, expenditures and changes in fund balances budget and actual is presented on the modified accrual basis of accounting which is the basis of accounting used in the presentation of the fund financial statements.

RANDOLPH COUNTY BOARD OF EDUCATION SCHEDULE OF EXPENDITURES OF FEDERAL AWARDS YEAR ENDED JUNE 30, 2023

TRECUSED STATUSE STA			PASS-	
PANDIGNAMICHANT NUMBER N			THROUGH	
NUMBER N		ASSISTANCE	ENTITY	
Agriculture, U. S. Department of Child Nutrition Cluster Pass-Through From Georgia Department of Education Food Services School Breakfast Program 10.553 225GA324N1199 \$283.113.45 National School Lunch Program 10.555 225GA324N1199 \$283.113.45 National School Lunch Program 10.555 225GA324N1199 \$283.113.45 National School Lunch Program 10.555 225GA324N1199 \$28776-44 Recommendation Recomm	FUNDING AGENCY	LISTING	ID	EXPENDITURES
Pass-Through From Georgia Department of Education Food Services School Breakfast Program 10.553 225GA324N1199 \$ 283.113.45 National School Lunch Program 10.555 235GA324N1199 \$ 185.88.64 COVID-19 - National School Lunch Program 10.555 235GA324N1199 \$ 185.88.64 COVID-19 - National School Lunch Program 10.555 225GA324N1199 \$ 185.88.64 COVID-19 - National School Lunch Program 10.555 225GA324N1199 \$ 185.88.64 COVID-19 - National School Lunch Program 10.555 225GA324N1199 29.775.64 COVID-19 - National School Lunch Program 10.550 225GA324N1199 29.775.64 COVID-19 - American Rescue Plan Elementary and Secondary School Emergency Relief Fund COVID-19 - American Rescue Plan Elementary and Secondary School Emergency Relief Fund 84.4250 \$425D200012 124.657.69 COVID-19 - American Rescue Plan Elementary and Secondary School Emergency Relief Fund 84.4250 \$425D200012 1.938.699.17 Total Education Stabilization Fund 84.4250 \$425D200012 1.938.699.17 \$4868.00 \$405D200012 \$405D200012	PROGRAM/GRANT	NUMBER	NUMBER	IN PERIOD
Pass-Through From Georgia Department of Education Food Services School Breakfast Program 10.553 225GA324N1199 \$ 283.113.45 National School Lunch Program 10.555 235GA324N1199 548.588.64 COVID-19 - National School Lunch Program 10.555 225GA324N1199 243776.44 COVID-19 - National School Lunch Program 10.555 225GA324N1199 243776.44 COVID-19 - National School Lunch Program 10.555 225GA324N1199 243776.44 COVID-19 - National School Lunch Program 10.550 225GA324N1199 243776.44 COVID-19 - Stementary and Secondary School Emergency Relief Fund 10.560 225GA904N2533 2.103.00 2.25GA904N2533	Agriculture, U. S. Department of			
Food Services	Child Nutrition Cluster			
School Breakfast Program 10.553 225GA324N1199 \$ 283,113,45 National School Lunch Program 10.555 235GA324N1199 \$ 548,586,64 CVDVD-19 - National School Lunch Program 10.555 225GA324N1099 \$ 29,776,44 Total Child Nutrition Cluster 861,478,33 Other Programs Pass-Through From Georgia Department of Education Fod Services 10.500 225GA904N2533 2.103,00 Education, U. S. Department of Agriculture 863,581,53 863,581,53 Education, U. S. Department of Agriculture 844250 \$ 225GA904N2533 2.103,00 Education Stabilization Fund 84.4250 \$ 245D200012 124,657,69 Education Stabilization Fund 84.4250 \$ 245D200012 124,657,69 Special Education Cluster Pass-Through From Georgia Department of Education Special Education Cluster Pass-Through From Georgia Department of Education Special Education Cluster Grants to States 84,027A H027A210073 18,4950 <th>Pass-Through From Georgia Department of Education</th> <th></th> <th></th> <th></th>	Pass-Through From Georgia Department of Education			
National School Lunch Program 10.555 235GA324N1199 29,776.44	Food Services			
COVID-19 - National School Lunch Program 10.555 225GA32M1099 29,776.45 861.478.55			•	283,113.45
Dither Programs	3	10.555	235GA324N1199	548,588.64
Pass-Through From Georgia Department of Education Food Services State Administrative Expenses for Child Nutrition 10.560 225GA904N2533 2,103.00 Total U. S. Department of Agriculture 863,381.53 863,381.53	3	10.555	225GA324N1099	29,776.44
Pass-Through From Georgia Department of Education Food Services State Administrative Expenses for Child Nutrition 10.560 225GA904N2533 2,103.00 10.560 225GA904N2533 2,103.00 10.560 225GA904N2533 2,103.00 10.560 2.56GA904N2533 2,103.00 2.56GA904N2533 2,103.00 2.56GA904N2533 2,103.00 2.56GA904N2533 2,103.00 2.56GA904N2533 2,103.00 2.56GA904N2534 2.56GA904N2	Total Child Nutrition Cluster			861,478.53
Food Services State Administrative Expenses for Child Nutrition 10.560 225GA904N2533 2,103.05 683,581.53 683	Other Programs			
State Administrative Expenses for Child Nutrition Total U. S. Department of Agriculture 10.560 225GA904N2533 2,103.00 863,581.53	Pass-Through From Georgia Department of Education			
Courain	Food Services			
Education, U. S. Department of Education Stabilization Fund Pass-Through From Georgia Department of Education COVID-19 - American Rescue Plan Elementary and Secondary School Emergency Relief Fund Emergency Relief Fund Total Education Stabilization Fund Special Education Cluster Pass-Through From Georgia Department of Education Special Education Cluster Pass-Through From Georgia Department of Education Special Education Grants to States Grants to States Grants to States A4.027A A48.688.00	State Administrative Expenses for Child Nutrition	10.560	225GA904N2533	2,103.00
Pass-Through From Georgia Department of Education COVID-19 - Elementary and Secondary School Emergency Relief Fund 84.425D \$425D200012 124,657.69 COVID-19 - American Rescue Plan Elementary and Secondary School Emergency Relief Fund 84.425D \$425U210012 1,930,609.17 Total Education Stabilization Fund 84.425D \$425U210012 1,930,609.17 Total Education Stabilization Fund 84.425D \$425U210012 1,930,609.17 Total Education Stabilization Fund 84.425D \$425U210012 1,930,609.17 Total Education Cluster Pass-Through From Georgia Department of Education Special Education Cluster 84.027A H027A210073 48,688.00 Grants to States 84.027A H027A220073 219,306.47 COVID-19 - American Rescue Plan - Grants to States 84.027X H027X210073 18,497.00 Preschool Grants 84.173A H173A210081 1,732.00 Preschool Grants 84.173A H173A210081 1,732.00 10,551.00 COVID-19 - American Rescue Plan - Preschool 84.173X H173A210081 10,551.00 COVID-19 - American Rescue Plan - Preschool 84.173X H173A210081 10,551.00 COVID-19 - American Rescue Plan - Preschool 84.173X H173A210081 10,551.00 COVID-19 - American Rescue Plan - Preschool 84.173X H173A210081 10,551.00 COVID-19 - American Rescue Plan - States 84.048A V048A210010 1,647.00 Career and Technical Education - Basic Grants to States 84.048A V048A210010 24,085.00 Comprehensive Literacy Development 84.371C S371C190016-19A 62,928.37 Rural and Low-Income School Program 84.358B S358B220010 19,711.35 Student Support and Academic Enrichment Program 84.424A 5424A220011 4,805.51 Title I Grants to Local Educational Agencies 84.010A S010A220010 1,044,118.18 Total Other Programs 84.010A S010A220010 1,044,118	Total U. S. Department of Agriculture			863,581.53
Pass-Through From Georgia Department of Education 84.425D \$425D200012 124,657.69 COVID-19 - American Rescue Plan Elementary and Secondary School 84.425U \$425U210012 1.930,609.17 Emergency Relief Fund 84.425U \$425U210012 1.930,609.17 Total Education Stabilization Fund 84.425U \$425U210012 1.930,609.17 Special Education Cluster Pass-Through From Georgia Department of Education Special Education 84.027A H027A210073 48,688.00 Grants to States 84.027A H027A220073 219,306.47 COVID-19 - American Rescue Plan - Grants to States 84.027X H027A220073 219,306.47 Preschool Grants 84.173A H173A210081 1,732.00 Preschool Grants 84.173A H173A220081 10,551.00 COVID-19 - American Rescue Plan - Preschool 84.173A H173X210081 563.00 Total Special Education Cluster 84.013A H173X210081 563.00 Other Programs Pass-Through From Georgia Department of Education 84.048A V048A210010 1,647.00	Education, U. S. Department of			
COVID-19 - Elementary and Secondary School Emergency Relief Fund COVID-19 - American Rescue Plan Elementary and Secondary School Emergency Relief Fund Butation Stabilization Fund 84.425U \$425U210012 1,930,609.17 Total Education Stabilization Fund 84.425U \$425U210012 1,930,609.17 Special Education Cluster Pass-Through From Georgia Department of Education Special Education 84.027A H027A210073 48,688.00 Grants to States 84.027A H027A220073 219,306.47 COVID-19 - American Rescue Plan - Grants to States 84.027X H027X210073 18,497.00 Preschool Grants 84.173A H173A210081 1,732.00 Preschool Grants 84.173A H173A220081 10,551.00 COVID-19 - American Rescue Plan - Preschool 84.173X H173X210081 563.00 Total Special Education Cluster 84.173X H173X210081 1,647.00 Career and Technical Education - Basic Grants to States 84.048A V048A210010 1,647.00 Career and Technical Education - Basic Grants to States 84.048A V048A220010 24,085.00 Comprehensive Literacy Develo	Education Stabilization Fund			
COVID-19 - American Rescue Plan Elementary and Secondary School Emergency Relief Fund	Pass-Through From Georgia Department of Education			
Emergency Relief Fund	COVID-19 - Elementary and Secondary School Emergency Relief Fund	84.425D	S425D200012	124,657.69
Total Education Stabilization Fund 2,055,266.86	COVID-19 - American Rescue Plan Elementary and Secondary School			
Special Education Cluster Pass-Through From Georgia Department of Education Special Education Spec	Emergency Relief Fund	84.425U	S425U210012	1,930,609.17
Pass-Through From Georgia Department of Education Special Education Grants to States 84.027A H027A210073 48,688.00 Grants to States 84.027A H027A220073 219,306.47 COVID-19 - American Rescue Plan - Grants to States 84.027X H027X210073 18,497.00 Preschool Grants 84.173A H173A210081 1,732.00 Preschool Grants 84.173A H173A220081 10,551.00 COVID-19 - American Rescue Plan - Preschool 84.173A H173X210081 563.00 Total Special Education Cluster 299,337.47 299,337.47 Other Programs 84.048A V048A210010 1,647.00 Career and Technical Education - Basic Grants to States 84.048A V048A220010 24,085.00 Comprehensive Literacy Development 84.371C S371C190016-19A 62,928.37 Rural and Low-Income School Program 84.358B S38B220010 19,711.35 Student Support and Academic Enrichment Program 84.424A S424A220011 4,805.51 Title I Grants to Local Educational Agencies 84.010A S010A21001	Total Education Stabilization Fund			2,055,266.86
Special Education Grants to States 84.027A H027A210073 48,688.00 Grants to States 84.027A H027A220073 219,306.47 COVID-19 - American Rescue Plan - Grants to States 84.027X H027X210073 18,497.00 Preschool Grants 84.173A H173A210081 1,732.00 Preschool Grants 84.173A H173A220081 10,551.00 COVID-19 - American Rescue Plan - Preschool 84.173X H173X210081 563.00 Total Special Education Cluster 299,337.47	Special Education Cluster			
Grants to States 84.027A H027A210073 48,688.00 Grants to States 84.027A H027A220073 219,306.47 COVID-19 - American Rescue Plan - Grants to States 84.027X H027X210073 18,497.00 Preschool Grants 84.173A H173A210081 1,732.00 Preschool Grants 84.173A H173A220081 10,551.00 COVID-19 - American Rescue Plan - Preschool 84.173X H173X210081 563.00 Total Special Education Cluster 299,337.47 299,337.47 Other Programs Pass-Through From Georgia Department of Education 44,048A V048A210010 1,647.00 Career and Technical Education - Basic Grants to States 84,048A V048A220010 24,085.00 Career and Technical Education - Basic Grants to States 84,048A V048A220010 24,085.00 Comprehensive Literacy Development 84,371C S371C190016-19A 62,928.37 Rural and Low-Income School Program 84,358B S358B220010 19,711.35 Student Support and Academic Enrichment Program 84,424A 5424A220011 4,805.51	Pass-Through From Georgia Department of Education			
Grants to States 84.027A H027A220073 219,306.47 COVID-19 - American Rescue Plan - Grants to States 84.027X H027X210073 18,497.00 Preschool Grants 84.173A H173A210081 1,732.00 Preschool Grants 84.173A H173A220081 10,551.00 COVID-19 - American Rescue Plan - Preschool 84.173X H173X210081 563.00 Total Special Education Cluster 299,337.47 Other Programs Pass-Through From Georgia Department of Education Career and Technical Education - Basic Grants to States 84.048A V048A210010 1,647.00 Career and Technical Education - Basic Grants to States 84.048A V048A220010 24,085.00 Comprehensive Literacy Development 84.371C 5371C190016-19A 62,928.37 Rural and Low-Income School Program 84.358B \$358B220010 19,711.35 Student Support and Academic Enrichment Program 84.424A \$424A220011 4,805.51 Title I Grants to Local Educational Agencies 84.010A \$010A220010 1,044,118.18 Total Other Programs 1,164,030.41 <	Special Education			
COVID-19 - American Rescue Plan - Grants to States 84.027X H027X210073 18,497.00	Grants to States	84.027A	H027A210073	48,688.00
Preschool Grants 84.173A H173A210081 1,732.00 Preschool Grants 84.173A H173A220081 10,551.00 COVID-19 - American Rescue Plan - Preschool 84.173X H173X210081 563.00 Total Special Education Cluster 299,337.47 Other Programs Pass-Through From Georgia Department of Education Career and Technical Education - Basic Grants to States 84.048A V048A210010 1,647.00 Career and Technical Education - Basic Grants to States 84.048A V048A220010 24,085.00 Comprehensive Literacy Development 84.371C S371C190016-19A 62,928.37 Rural and Low-Income School Program 84.358B S358B220010 19,711.35 Student Support and Academic Enrichment Program 84.424A S424A220011 4,805.51 Title I Grants to Local Educational Agencies 84.010A S010A220010 1,044,118.18 Total Other Programs 1,164,030.41	Grants to States	84.027A	H027A220073	219,306.47
Preschool Grants 84.173A H173A220081 10,551.00 COVID-19 - American Rescue Plan - Preschool 84.173X H173X210081 563.00 Total Special Education Cluster 299,337.47 Other Programs Pass-Through From Georgia Department of Education Career and Technical Education - Basic Grants to States 84.048A V048A210010 1,647.00 Career and Technical Education - Basic Grants to States 84.048A V048A220010 24,085.00 Comprehensive Literacy Development 84.371C S371C190016-19A 62,928.37 Rural and Low-Income School Program 84.358B S358B220010 19,711.35 Student Support and Academic Enrichment Program 84.424A S424A220011 4,805.51 Title I Grants to Local Educational Agencies 84.010A S010A210010-21A 6,735.00 Title I Grants to Local Educational Agencies 84.010A S010A220010 1,044,118.18 Total Other Programs 1,164,030.41	COVID-19 - American Rescue Plan - Grants to States	84.027X	H027X210073	18,497.00
COVID-19 - American Rescue Plan - Preschool Total Special Education Cluster Other Programs Pass-Through From Georgia Department of Education Career and Technical Education - Basic Grants to States Career and Technical Education - Basic Grants to States Career and Technical Education - Basic Grants to States Comprehensive Literacy Development Rural and Low-Income School Program Student Support and Academic Enrichment Program A4.424A S424A220011 A580.51 Title I Grants to Local Educational Agencies A4.010A S010A220010 1,044,118.18 Total Other Programs	Preschool Grants	84.173A	H173A210081	1,732.00
Total Special Education Cluster 299,337.47 Other Programs Pass-Through From Georgia Department of Education Career and Technical Education - Basic Grants to States 84.048A V048A210010 1,647.00 Career and Technical Education - Basic Grants to States 84.048A V048A220010 24,085.00 Comprehensive Literacy Development 84.371C S371C190016-19A 62,928.37 Rural and Low-Income School Program 84.358B S358B220010 19,711.35 Student Support and Academic Enrichment Program 84.424A S424A220011 4,805.51 Title I Grants to Local Educational Agencies 84.010A S010A210010-21A 6,735.00 Title I Grants to Local Educational Agencies 84.010A S010A220010 1,044,118.18 Total Other Programs 1,164,030.41	Preschool Grants	84.173A	H173A220081	10,551.00
Other Programs Pass-Through From Georgia Department of Education Career and Technical Education - Basic Grants to States 84.048A V048A210010 1,647.00 Career and Technical Education - Basic Grants to States 84.048A V048A220010 24,085.00 Comprehensive Literacy Development 84.371C S371C190016-19A 62,928.37 Rural and Low-Income School Program 84.358B S358B220010 19,711.35 Student Support and Academic Enrichment Program 84.424A S424A220011 4,805.51 Title I Grants to Local Educational Agencies 84.010A S010A210010-21A 6,735.00 Title I Grants to Local Educational Agencies 84.010A S010A220010 1,044,118.18 Total Other Programs 1,164,030.41	COVID-19 - American Rescue Plan - Preschool	84.173X	H173X210081	563.00
Pass-Through From Georgia Department of Education Career and Technical Education - Basic Grants to States 84.048A V048A210010 1,647.00 Career and Technical Education - Basic Grants to States 84.048A V048A220010 24,085.00 Comprehensive Literacy Development 84.371C S371C190016-19A 62,928.37 Rural and Low-Income School Program 84.358B S358B220010 19,711.35 Student Support and Academic Enrichment Program 84.424A S424A220011 4,805.51 Title I Grants to Local Educational Agencies 84.010A S010A210010-21A 6,735.00 Title I Grants to Local Educational Agencies 84.010A S010A220010 1,044,118.18 Total Other Programs 1,164,030.41	Total Special Education Cluster			299,337.47
Career and Technical Education - Basic Grants to States 84.048A V048A210010 1,647.00 Career and Technical Education - Basic Grants to States 84.048A V048A220010 24,085.00 Comprehensive Literacy Development 84.371C S371C190016-19A 62,928.37 Rural and Low-Income School Program 84.358B S358B220010 19,711.35 Student Support and Academic Enrichment Program 84.424A S424A220011 4,805.51 Title I Grants to Local Educational Agencies 84.010A S010A210010-21A 6,735.00 Title I Grants to Local Educational Agencies 84.010A S010A220010 1,044,118.18 Total Other Programs 1,164,030.41	Other Programs			
Career and Technical Education - Basic Grants to States 84.048A V048A220010 24,085.00 Comprehensive Literacy Development 84.371C S371C190016-19A 62,928.37 Rural and Low-Income School Program 84.358B S358B220010 19,711.35 Student Support and Academic Enrichment Program 84.424A S424A220011 4,805.51 Title I Grants to Local Educational Agencies 84.010A S010A210010-21A 6,735.00 Title I Grants to Local Educational Agencies 84.010A S010A220010 1,044,118.18 Total Other Programs 1,164,030.41	Pass-Through From Georgia Department of Education			
Comprehensive Literacy Development 84.371C S371C190016-19A 62,928.37 Rural and Low-Income School Program 84.358B S358B220010 19,711.35 Student Support and Academic Enrichment Program 84.424A S424A220011 4,805.51 Title I Grants to Local Educational Agencies 84.010A S010A210010-21A 6,735.00 Title I Grants to Local Educational Agencies 84.010A S010A220010 1,044,118.18 Total Other Programs 1,164,030.41	Career and Technical Education - Basic Grants to States	84.048A	V048A210010	1,647.00
Rural and Low-Income School Program 84.358B \$358B220010 19,711.35 Student Support and Academic Enrichment Program 84.424A \$424A220011 4,805.51 Title I Grants to Local Educational Agencies 84.010A \$010A210010-21A 6,735.00 Title I Grants to Local Educational Agencies 84.010A \$010A220010 1,044,118.18 Total Other Programs 1,164,030.41	Career and Technical Education - Basic Grants to States	84.048A	V048A220010	24,085.00
Rural and Low-Income School Program 84.358B \$358B220010 19,711.35 Student Support and Academic Enrichment Program 84.424A \$424A220011 4,805.51 Title I Grants to Local Educational Agencies 84.010A \$010A210010-21A 6,735.00 Title I Grants to Local Educational Agencies 84.010A \$010A220010 1,044,118.18 Total Other Programs 1,164,030.41	Comprehensive Literacy Development	84.371C	S371C190016-19A	
Student Support and Academic Enrichment Program 84.424A \$424A220011 4,805.51 Title I Grants to Local Educational Agencies 84.010A \$010A210010-21A 6,735.00 Title I Grants to Local Educational Agencies 84.010A \$010A220010 1,044,118.18 Total Other Programs 1,164,030.41	·	84.358B	S358B220010	
Title I Grants to Local Educational Agencies 84.010A S010A210010-21A 6,735.00 Title I Grants to Local Educational Agencies 84.010A S010A220010 1,044,118.18 Total Other Programs 1,164,030.41	Student Support and Academic Enrichment Program	84.424A	S424A220011	
Title I Grants to Local Educational Agencies 84.010A \$010A220010 1,044,118.18 Total Other Programs 1,164,030.41	Title I Grants to Local Educational Agencies	84.010A	S010A210010-21A	6,735.00
	Title I Grants to Local Educational Agencies	84.010A	S010A220010	1,044,118.18
Total U. S. Department of Education 3,518,634.74	Total Other Programs			1,164,030.41
	Total U. S. Department of Education			3,518,634.74

RANDOLPH COUNTY BOARD OF EDUCATION SCHEDULE OF EXPENDITURES OF FEDERAL AWARDS YEAR ENDED JUNE 30, 2023

		PASS- THROUGH	
	ASSISTANCE	ENTITY	
FUNDING AGENCY	LISTING	ID	EXPENDITURES
PROGRAM/GRANT	NUMBER	NUMBER	 IN PERIOD
Health and Human Services, U. S. Department of			
Head Start	93.600		1,234,912.76
Total Expenditures of Federal Awards			\$ 5,617,129.03

Notes to the Schedule of Expenditures of Federal Awards

Note 1. Basis of Presentation

The accompanying schedule of expenditures of federal awards (the "Schedule") includes the federal award activity of the Randolph County Board of Education (the "Board") under programs of the federal government for the year ended June 30, 2023. The information in this Schedule is presented in accordance with the requirements of Title 2 U.S. Code of Federal Regulations Part 200, *Uniform Administrative Requirements, Cost Principles, and Audit Requirements for Federal Awards* (Uniform Guidance). Because the Schedule presents only a selected portion of the operations of the Board, it is not intended to and does not present the financial position or changes in net position of the Board.

Note 2. Summary of Significant Accounting Policies

Expenditures reported on the Schedule are reported on the modified accrual basis of accounting. Such expenditures are recognized following the cost principles contained in the Uniform Guidance, wherein certain types of expenditures are not allowable or are limited as to reimbursement.

Note 3. Indirect Cost Rate


The Board has elected not to use the 10-percent de minimis indirect cost rate as allowed under the Uniform Guidance.

Note 4. Transfers Between Programs

Funds totaling \$113,839.00 were transferred from the Title II -Student Support and Academic Enrichment Program (ALN 84.367) and from the Title IV - Part A Student Support and Academic Enrichment (ALN 84.424) expended in the Title I program (ALN 84.010) during Fiscal Year 2023.

RANDOLPH COUNTY BOARD OF EDUCATION SCHEDULE OF STATE REVENUE YEAR ENDED JUNE 30, 2023

	GOVERNMENTAL FUND TYPE
	GENERAL
NCY/FUNDING	FUND
GRANTS	
Bright From the Start:	
Georgia Department of Early Care and Learning	
Pre-Kindergarten Program	\$ 82,585.21
Education, Georgia Department of	
Quality Basic Education	
Direct Instructional Cost	
Kindergarten Program	98,241.00
Kindergarten Program - Early Intervention Program	129,324.00
Primary Grades (1-3) Program	181,029.00
Primary Grades - Early Intervention (1-3) Program	373,398.00
Upper Elementary Grades (4-5) Program	59,258.00
Upper Elementary Grades - Early Intervention (4-5) Program	441,678.00
Middle School (6-8) Program	358,288.00
High School General Education (9-12) Program	467,215.00
Vocational Laboratory (9-12) Program	126,197.00
Students with Disabilities	804,781.00
Remedial Education Program	157,947.00
Alternative Education Program	31,451.00
Media Center Program	73,843.00
20 Days Additional Instruction	23,529.00
Staff and Professional Development	15,098.00
Principal Staff and Professional Development	878.00
Indirect Cost	676.00
Central Administration	331,751.00
School Administration	318,959.00
Facility Maintenance and Operations	157,665.00
Mid-term Adjustment Hold-Harmless	188,853.00
Amended Formula Adjustment	152,580.00
Charter System Adjustment	69,088.00
Categorical Grants	
Pupil Transportation	162.054.06
Regular	162,951.00
Nursing Services	45,946.00
Sparsity	247,840.00
Other State Programs	
Computer Science Capacity Grant (CS4GA) Grant	4,075.70
Food Services	27,506.00
Hygiene Products	498.00
Math and Science Supplements	10,053.19
Preschool Disability Services	8,762.00
Teachers Retirement	11,371.62
Vocational Education	19,485.96
Vocational Supervisors	7,167.00
Office of the State Treasurer	
Public School Employees Retirement	18,522.00
	\$ 5,207,814.68



RANDOLPH COUNTY BOARD OF EDUCATION SCHEDULE OF APPROVED LOCAL OPTION SALES TAX PROJECTS YEAR ENDED JUNE 30, 2023

PROJECT SPLOST IV Acquiring, constructing, repairing, improving, renovating, adding to, extending, upgrading, furnishing, and equipping school buildings and support facilities and infrastructure in the Randolph County School District useful or desirable in connection therewith, including acquiring any necessary property therefore both real and personal, including, but not limited to, modernizing and renovating the existing middle/high school for use as a combined K to 12th grade building and athletic/physical education facilities; \$ 2,100,000.00 \$ 18,500,000.00 6/30/200 Acquiring equipment for physical education and the athletic departments; 100,000.00 100,000.00 6/30/200 100,000.00 6/30/200 100,000.00 1	NC
Acquiring, constructing, repairing, improving, renovating, adding to, extending, upgrading, furnishing, and equipping school buildings and support facilities and infrastructure in the Randolph County School District useful or desirable in connection therewith, including acquiring any necessary property therefore both real and personal, including, but not limited to, modernizing and renovating the existing middle/high school for use as a combined K to 12th grade building and athletic/physical education facilities; \$ 2,100,000.00 \$ 18,500,000.00 6/30/200	
extending, upgrading, furnishing, and equipping school buildings and support facilities and infrastructure in the Randolph County School District useful or desirable in connection therewith, including acquiring any necessary property therefore both real and personal, including, but not limited to, modernizing and renovating the existing middle/high school for use as a combined K to 12th grade building and athletic/physical education facilities; \$ 2,100,000.00 \$ 18,500,000.00 6/30/200	
facilities and infrastructure in the Randolph County School District useful or desirable in connection therewith, including acquiring any necessary property therefore both real and personal, including, but not limited to, modernizing and renovating the existing middle/high school for use as a combined K to 12th grade building and athletic/physical education facilities; \$ 2,100,000.00 \$ 18,500,000.00 6/30/202	
desirable in connection therewith, including acquiring any necessary property therefore both real and personal, including, but not limited to, modernizing and renovating the existing middle/high school for use as a combined K to 12th grade building and athletic/physical education facilities; \$ 2,100,000.00 \$ 18,500,000.00 6/30/202	
therefore both real and personal, including, but not limited to, modernizing and renovating the existing middle/high school for use as a combined K to 12th grade building and athletic/physical education facilities; \$ 2,100,000.00 \$ 18,500,000.00 6/30/202	
and renovating the existing middle/high school for use as a combined K to 12th grade building and athletic/physical education facilities; \$ 2,100,000.00 \$ 18,500,000.00 6/30/202	
to 12th grade building and athletic/physical education facilities; \$ 2,100,000.00 \$ 18,500,000.00 6/30/202	
	5
, requiring equipment for physical cadedaton and the dament apparations,	
Acquiring technology, safety, security, and/or fire protection equipment; 100,000.00 153,240.87 6/30/202	
Acquiring buses, vehicles, and/or transportation equipment; 250,000.00 250,000.00 6/30/20/20/20/20/20/20/20/20/20/20/20/20/20	
Acquiring real property (collectively, the "Projects"); and/or 250,000.00 250,000.00 6/30/20/	
Paying capitalized interest and/or costs of issuing the Bonds. 500,000.00 1,315,836.79 6/30/20/	
Subtotal SPLOST IV Project 3,300,000.00 20,569,077.66	_
· ———	
SPLOST V (a) Paying a portion of the principal of and interest on the Randolph County	
School District (Georgia) General Obligation Bonds, Series 2021 in the	
approximate amount of \$3,056,100 and 3,056,100.00 3,056,100.00 6/30/20/	9
(b) Acquiring, constructing, repairing, improving, renovating, extending,	
upgrading, furnishing and equipping school buildings and support facilities in	
the Randolph County School District useful or desirable in connection	
therewith, including acquiring any necessary property therefore, both real and	
personal, specifically including the following: 1,150,000.00 1,150,000.00 6/30/200	9
(1) Acquiring maintenance and security vehicles, maintenance equipment,	0
and new buses; 250,000.00 250,000.00 6/30/207	9
(2) Acquiring administrative and instructional technology/communications equipment, textbooks, grounds maintenance and kitchen equipment, and	
safety and security equipment; 100,000.00 100,000.00 6/30/202	9
(3) Acquiring equipment and furnishings, including student furniture and	,
band and athletic uniforms and equipment; 118,900.00 118,900.00 6/30/20/	9
(4) Renovations, extensions, additions, repairs, upgrades, updates, and	
improvements to existing school facilities, including fine arts,	
exercise/training rooms, physical education and athletic facilities	
improvements, playground updates, parking lot improvements, paving,	
painting and flooring updates, and school-wide HVAC updates; and 250,000.00 250,000.00 6/30/20/	
(5) Paying expenses incident to accomplishing the foregoing. 75,000.00 75,000.00 6/30/207	9
Subtotal SPLOST V Project 5,000,000.00 5,000,000.00	
Total \$8,300,000.00_\$25,569,077.66_	

RANDOLPH COUNTY BOARD OF EDUCATION SCHEDULE OF APPROVED LOCAL OPTION SALES TAX PROJECTS YEAR ENDED JUNE 30, 2023

PROJECT	AMOUNT EXPENDED IN CURRENT YEAR (3)	AMOUNT EXPENDED IN PRIOR YEARS (3)	TOTAL COMPLETION COST	EXCESS PROCEEDS NOT EXPENDED
SPLOST IV		-		
Acquiring, constructing, repairing, improving, renovating, adding to,				
extending, upgrading, furnishing, and equipping school buildings and support				
facilities and infrastructure in the Randolph County School District useful or				
desirable in connection therewith, including acquiring any necessary property therefore both real and personal, including, but not limited to, modernizing				
and renovating the existing middle/high school for use as a combined K				
	\$ 3,274,678.97 \$	736,623.86 \$	- \$	_
Acquiring equipment for physical education and the athletic departments;	45,747.07	-	-	-
Acquiring technology, safety, security, and/or fire protection equipment;	-	153,240.87	-	-
Acquiring buses, vehicles, and/or transportation equipment;	27,000.00	-	-	-
Acquiring real property (collectively, the "Projects"); and/or	-	-	-	-
Paying capitalized interest and/or costs of issuing the Bonds.	623,950.00	691,886.79		
Subtotal SPLOST IV Project	3,971,376.04	1,581,751.52	-	_
SPLOST V				
(a) Paying a portion of the principal of and interest on the Randolph County				
School District (Georgia) General Obligation Bonds, Series 2021 in the				
approximate amount of \$3,056,100 and	-	-	-	-
(b) Acquiring, constructing, repairing, improving, renovating, extending,				
upgrading, furnishing and equipping school buildings and support facilities in				
the Randolph County School District useful or desirable in connection				
therewith, including acquiring any necessary property therefore, both real and personal, specifically including the following:	_	_	_	_
(1) Acquiring maintenance and security vehicles, maintenance equipment,	_	-		_
and new buses;	-	-	-	-
(2) Acquiring administrative and instructional technology/communications				
equipment, textbooks, grounds maintenance and kitchen equipment, and				
safety and security equipment;	-	-	-	-
(3) Acquiring equipment and furnishings, including student furniture and				
band and athletic uniforms and equipment;	-	-	-	-
(4) Renovations, extensions, additions, repairs, upgrades, updates, and				
improvements to existing school facilities, including fine arts,				
exercise/training rooms, physical education and athletic facilities				
improvements, playground updates, parking lot improvements, paving, painting and flooring updates, and school-wide HVAC updates; and				
(5) Paying expenses incident to accomplishing the foregoing.	_	_	_	_
Subtotal SPLOST V Project				
545.5td. 5. 2551 V 110ject				
Total	\$ 3,971,376.04 \$	1,581,751.52 \$	\$	

⁽¹⁾ The School District's original cost estimate as specified in the resolution calling for the imposition of the Local Option Sales Tax.

⁽²⁾ The School District's current estimate of total cost for the projects. Includes all cost from project inception to completion.

⁽³⁾ The voters of Randolph County approved the imposition of a 1% sales tax to fund the above projects and retire associated debt.

Amounts expended for these projects may include sales tax proceeds, state, local property taxes and/or other funds over the life of the projects.

Section II

Compliance and Internal Control Reports



INDEPENDENT AUDITOR'S REPORT ON INTERNAL CONTROL OVER FINANCIAL REPORTING AND ON COMPLIANCE AND OTHER MATTERS BASED ON AN AUDIT OF FINANCIAL STATEMENTS PERFORMED IN ACCORDANCE WITH GOVERNMENT AUDITING STANDARDS

The Honorable Brian P. Kemp, Governor of Georgia
Members of the General Assembly of the State of Georgia
Members of the State Board of Education
and
Dr. Tangele Medge, Superintendent and Members of the

Dr. Tangela Madge, Superintendent and Members of the Randolph County Board of Education

We have audited the financial statements of the governmental activities and each major fund of the Randolph County Board of Education (School District) as of and for the year ended June 30, 2023, and the related notes to the financial statements, which collectively comprise the School District's basic financial statements, and have issued our report thereon dated October 29, 2024. We conducted our audit in accordance with the auditing standards generally accepted in the United States of America (GAAS) and the standards applicable to financial audits contained in *Government Auditing Standards* issued by the Comptroller General of the United States.

Report on Internal Control Over Financial Reporting

In planning and performing our audit of the financial statements, we considered the School District's internal control over financial reporting (internal control) as a basis for designing audit procedures that are appropriate in the circumstances for the purpose of expressing our opinions on the basic financial statements, but not for the purpose of expressing an opinion on the effectiveness of the School District's internal control. Accordingly, we do not express an opinion on the effectiveness of the School District's internal control.

A *deficiency in internal control* exists when the design or operation of a control does not allow management or employees, in the normal course of performing their assigned functions, to prevent, or detect and correct, misstatements on a timely basis. A *material weakness* is a deficiency, or a combination of deficiencies, in internal control, such that there is a reasonable possibility that a material misstatement of the School District's financial statements will not be prevented, or detected and corrected, on a timely basis. A *significant deficiency* is a deficiency, or a combination of deficiencies, in internal control that is less severe than a material weakness, yet important enough to merit attention by those charged with governance.

Our consideration of internal control was for the limited purpose described in the first paragraph of this section and was not designed to identify all deficiencies in internal control that might be material weaknesses or significant deficiencies and therefore, material weaknesses or significant deficiencies may exist that were not identified. Given these limitations, during our audit we did not identify any

deficiencies in internal control that we consider to be material weaknesses. We did identify certain deficiencies in internal control, described in the accompanying *Schedule of Findings and Questioned Costs* in findings FS 2023-001 and FS 2023-002 that we consider to be significant deficiencies.

Report on Compliance and Other Matters

As part of obtaining reasonable assurance about whether the School District's financial statements are free from material misstatement, we performed tests of its compliance with certain provisions of laws, regulations, contracts, and grant agreements, noncompliance with which could have a direct and material effect on the financial statements. However, providing an opinion on compliance with those provisions was not an objective of our audit, and accordingly, we do not express such an opinion. The results of our tests disclosed no instances of noncompliance or other matters that are required to be reported under *Government Auditing Standards*.

School District's Response to Findings

Government Auditing Standards requires the auditor to perform limited procedures on the School District's response to the findings identified in our audit and described in the accompanying Schedule of Findings and Questioned Costs. The School District's response was not subjected to the other auditing procedures applied in the audit of the financial statements and, accordingly, we express no opinion on the response.

Purpose of this Report

The purpose of this report is solely to describe the scope of our testing of internal control and compliance and the results of that testing, and not to provide an opinion on the effectiveness of the School District's internal control or on compliance. This report is an integral part of an audit performed in accordance with *Government Auditing Standards* in considering the School District's internal control and compliance. Accordingly, this communication is not suitable for any other purpose.

Respectfully submitted,

They S. Thisp.

Greg S. Griffin State Auditor

October 29, 2024



INDEPENDENT AUDITOR'S REPORT ON COMPLIANCE FOR EACH MAJOR FEDERAL PROGRAM AND ON INTERNAL CONTROL OVER COMPLIANCE REQUIRED BY THE UNIFORM GUIDANCE

The Honorable Brian P. Kemp, Governor of Georgia
Members of the General Assembly of the State of Georgia
Members of the State Board of Education
and
Dr. Tangela Madge, Superintendent and Members of the
Randolph County Board of Education

Report on Compliance for Each Major Federal Program

Opinion on Each Major Federal Program

We have audited the Randolph County Board of Education's (School District) compliance with the types of compliance requirements identified as subject to audit in the *OMB Compliance Supplement* that could have a direct and material effect on each of the School District's major federal programs for the year ended June 30, 2023. The School District's major federal programs are identified in the *Summary of Auditor's Results* section of the accompanying *Schedule of Findings and Questioned Costs*.

In our opinion, the School District complied, in all material respects, with the compliance requirements referred to above that could have a direct and material effect on each of its major federal programs for the year ended June 30, 2023.

Basis for Opinion on Each Major Federal Program

We conducted our audit of compliance in accordance with auditing standards generally accepted in the United States of America (GAAS); the standards applicable to financial audits contained in *Government Auditing Standards* issued by the Comptroller General of the United States; and the audit requirements of Title 2 U.S. Code of Federal Regulations Part 200, Uniform Administrative Requirements, Cost Principles, and Audit Requirements for Federal Awards (Uniform Guidance). Our responsibilities under those standards and the Uniform Guidance are further described in the Auditor's Responsibilities for the Audit of Compliance section of our report.

We are required to be independent of the School District and to meet our other ethical responsibilities, in accordance with relevant ethical requirements relating to our audit. We believe that the audit evidence we have obtained is sufficient and appropriate to provide a basis for our opinion on compliance for each major federal program. Our audit does not provide a legal determination of the School District's compliance with the compliance requirements referred to above.

Responsibilities of Management for Compliance

Management is responsible for compliance with the requirements referred to above and for the design, implementation, and maintenance of effective internal control over compliance with the requirements of laws, statutes, regulations, rules and provisions of contracts or grant agreements applicable to the School District's federal programs.

Auditor's Responsibilities for the Audit of Compliance

Our objectives are to obtain reasonable assurance about whether material noncompliance with the compliance requirements referred to above occurred, whether due to fraud or error, and express an opinion on the School District's compliance based on our audit. Reasonable assurance is a high level of assurance but is not absolute assurance and therefore is not a guarantee that an audit conducted in accordance with GAAS, *Government Auditing Standards*, and the Uniform Guidance will always detect material noncompliance when it exists. The risk of not detecting material noncompliance resulting from fraud is higher than for that resulting from error, as fraud may involve collusion, forgery, intentional omissions, misrepresentations, or the override of internal control. Noncompliance with the compliance requirements referred to above is considered material, if there is a substantial likelihood that, individually or in the aggregate, it would influence the judgment made by a reasonable user of the report on compliance about the School District's compliance with the requirements of each major federal program as a whole.

In performing an audit in accordance with GAAS, *Government Auditing Standards*, and the Uniform Guidance, we:

- Exercise professional judgment and maintain professional skepticism throughout the audit.
- Identify and assess the risks of material noncompliance, whether due to fraud or error, and design
 and perform audit procedures responsive to those risks. Such procedures include examining, on a
 test basis, evidence regarding the School District's compliance with the compliance requirements
 referred to above and performing such other procedures as we considered necessary in the
 circumstances.
- Obtain an understanding of the School District's internal control over compliance relevant to the
 audit in order to design audit procedures that are appropriate in the circumstances and to test and
 report on internal control over compliance in accordance with the Uniform Guidance, but not for the
 purpose of expressing an opinion on the effectiveness of the School District's internal control over
 compliance. Accordingly, no such opinion is expressed.

We are required to communicate with those charged with governance regarding, among other matters, the planned scope and timing of the audit and any significant deficiencies and material weaknesses in internal control over compliance that we identified during the audit.

Report on Internal Control over Compliance

A deficiency in internal control over compliance exists when the design or operation of a control over compliance does not allow management or employees, in the normal course of performing their assigned functions, to prevent, or detect and correct, noncompliance with a type of compliance requirement of a federal program on a timely basis. A material weakness in internal control over compliance is a deficiency, or a combination of deficiencies, in internal control over compliance, such that there is a reasonable possibility that material noncompliance with a type of compliance

requirement of a federal program will not be prevented, or detected and corrected, on a timely basis. A *significant deficiency in internal control over compliance* is a deficiency, or a combination of deficiencies, in internal control over compliance with a type of compliance requirement of a federal program that is less severe than a material weakness in internal control over compliance, yet important enough to merit attention by those charged with governance.

Our consideration of internal control over compliance was for the limited purpose described in the Auditor's Responsibilities for the Audit of Compliance section above and was not designed to identify all deficiencies in internal control over compliance that might be material weaknesses or significant deficiencies in internal control over compliance. Given these limitations, during our audit we did not identify any deficiencies in internal control over compliance that we consider to be material weaknesses, as defined above. However, material weaknesses or significant deficiencies in internal control over compliance may exist that were not identified.

Our audit was not designed for the purpose of expressing an opinion on the effectiveness of internal control over compliance. Accordingly, no such opinion is expressed.

The purpose of this report on internal control over compliance is solely to describe the scope of our testing of internal control over compliance and the results of that testing based on the requirements of the Uniform Guidance. Accordingly, this report is not suitable for any other purpose.

Respectfully submitted,

Lieg S. Lligg

Greg S. Griffin State Auditor

October 29, 2024

Section III

Auditee's Response to Prior Year Findings and Questioned Costs

RANDOLPH COUNTY BOARD OF EDUCATION AUDITEE'S RESPONSE SUMMARY SCHEDULE OF PRIOR AUDIT FINDINGS YEAR ENDED JUNE 30, 2023

PRIOR YEAR FINANCIAL STATEMENT FINDINGS

FS 2022-01 Improve Controls over Financial Reporting

Repeat of Prior Year Finding: FS 2021-001

Finding Status: Unresolved

The School District will be more diligent in the review of documentation to be used in the preparation of the financial statements.

FS 2021-001 Improve Controls over Financial Reporting

Finding Status: Unresolved

See response to finding number FS 2022-001.

PRIOR YEAR FEDERAL AWARD FINDINGS AND QUESTIONED COSTS

No matters were reported.

Section IV

Findings and Questioned Costs

I SUMMARY OF AUDITOR'S RESULTS

Financial Statements

Type of auditor's report issued:

Governmental Activities and Each Major Fund

Unmodified

Internal control over financial reporting:

Material weakness(es) identified?Significant deficiency(ies) identified?Yes

Noncompliance material to financial statements noted:

Federal Awards

Internal control over major programs:

Material weakness(es) identified?
 No
 Simiform definition (in) identified?

Significant deficiency(ies) identified?None Reported

Type of auditor's report issued on compliance for major programs:

All major programs

Unmodified

No

Any audit findings disclosed that are required to be reported in accordance with 2 CFR 200.516(a)?

Identification of major programs:

Assistance Listing Number Assistance Listing Program or Cluster Title

10.553, 10.555 Child Nutrition Cluster

84.010 Title I Grants to Local Educational Agencies

84.425 Education Stabilization Fund

Dollar threshold used to distinguish between Type A and Type B programs: \$750,000.00

Auditee qualified as low-risk auditee?

II FINANCIAL STATEMENT FINDINGS

FS 2023-001 Internal Control Procedures

Internal Control Impact: Significant Deficiency

Description:

The accounting procedures of the School District were insufficient to provide adequate internal controls over cash and cash equivalents.

Criteria:

The School District's management is responsible for designing and maintaining internal controls that provide reasonable assurance that the transactions are processed according to established procedures.

Condition:

Cash and Cash Equivalents

- Seven of eleven bank reconciliations reviewed by the auditor were noted as not prepared within 45 days as recommended by Georgia Department of Education (GDOE).
- The general ledger balance on five of eleven bank reconciliations does not agree to the cash balance on the general ledger. One of eleven bank reconciliations contained a reconciling item named "Unreconciled Item" totaling \$314.19 that was not documented. The overall variance between the bank reconciliations and the general ledger is \$44,508.40.
- Cash by bank and fund is not being accurately maintained due to posting errors between banks.
- One bank reconciliation contained a payroll check that was over one year old and was not submitted as unclaimed property.
- The School District did not ensure that its bank balances were fully collateralized as required by Official Code of Georgia Annotated (O.C.G.A.) §45-8-12 which states in part: "The collecting officer or officers holding public funds may not have a deposit at any one time in any depository for a time longer than ten days a sum of money belonging to the public body when such depository has not given bond to the public body as set forth in this code section. The aggregate of the face value of such surety bond and market value of the securities pledged shall be equal to not less than 110 percent of the public funds being secured after the deduction of the amount of deposit insurance." It was noted that \$1,148,917.42 of the bank balances held at First State Bank of Randolph were not collateralized as required by the O.C.G.A. §45-8-12.

Cause:

Through discussions with School District personnel and management, it was determined these errors were caused due to having a small finance staff with turnover during the year. In addition, internal controls were not established, implemented and functioning.

Effect:

Without satisfactory accounting controls and procedures in place, the School District could place itself in a position where potential misappropriation of assets could occur. In addition, the lack of controls impacted its reporting of financial position and results of operations.

Recommendation:

Management should take appropriate steps to ensure the time and resources are made available to implement controls over cash to ensure monthly bank reconciliations are performed accurately and in a timely manner. The School District should review accounting procedures in place and design and implement procedures relative to the above control categories to strengthen the internal controls over the accounting function.

Views of Responsible Officials:

We concur with this finding.

FS 2023-002 Improve Controls over Financial Reporting

Internal Control Impact: Significant Deficiency

Repeat of Prior Year Finding: FS 2022-01

Description:

The School District did not have adequate internal controls in place over the financial statement reporting process.

Criteria:

Management is responsible for having adequate controls over the preparation of financial statements in accordance with generally accepted accounting principles (GAAP). The School District's internal controls over GAAP financial reporting should include adequately trained personnel with the knowledge, skills and experience to prepare GAAP based financial statements and include all disclosures as required by the Governmental Accounting Standards Board (GASB).

GASB Statement No. 34, *Basic Financial Statements – Management's Discussion and Analysis – for State and Local Governments* (Statement), requires governments to present government-wide and fund financial statements as well as a summary reconciliation of the (a) total governmental fund balances to the net position of governmental activities in the Statement of Net Position, and (b) total change in governmental fund balances to the change in the net position of governmental activities in the Statement of Activities. In addition, the statement requires information about the government's major and nonmajor funds in the aggregate to be provided in the fund financial statements.

Chapter II – 2, *Annual Financial Reporting* of the <u>Financial Management for Georgia Local Units of Administration</u> provides that School Districts must prepare their financial statements in accordance with generally accepted accounting principles.

Condition:

The following errors and omissions were noted in the School District's financial statements, note disclosures and supplementary information presented for audit:

- An audit adjustment was proposed and accepted by the client to properly reflect contracts and retainage
 payable and capital outlay expenditures. Contracts and retainage payable and capital outlay were
 understated by \$248,828.03 in capital projects fund.
- Numerous other audit adjustments and reclassifications were proposed and accepted by the client to properly present the School District's financial statements, note disclosures and supplemental information.

Cause:

Per discussion with the finance director, it was determined that the misstatements were due to oversight.

Effect:

Significant misstatements were included in the financial statements presented for audit. The lack of controls and monitoring over the financial statement process could impact the reporting of the School District's financial position and results of operations.

Recommendation:

The School District should strengthen their internal controls and review procedures over the financial reporting process to ensure that the financial statements presented for audit are complete and accurate. These procedures should be performed by a properly trained individual possessing a thorough understanding of the applicable GAAP statements, GASB pronouncements and knowledge of the School District's activities and operations. The School District should also consider implementing the use of a review checklist to assist in the review process over the financial statements.

Views of Responsible Officials:

We concur with this finding.

III FEDERAL AWARD FINDINGS AND QUESTIONED COSTS

No matters were reported.

Section V

Management's Corrective Action



Randolph County School System 98 School Drive Cuthbert, GA 39840 Phone (229) 732-3601 Fax (229) 732-3840

Filone (229) 732-3001 1 ax (225)

Ra'Mel Thomas, Board Chairman Henry L. Cook, Board member Rodney Burks, Board member Jack Fowler, Vice-Chairman Dymple McDonald, Board member Tangela Madge, Superintendent

CORRECTIVE ACTION PLANS - FINANCIAL STATEMENT FINDINGS

FS 2023-001 Internal Controls over Cash and Cash Equivalents

Internal Control Impact:

Significant Deficiency

Description:

The accounting procedures of the School District were insufficient to provide adequate internal controls over cash and cash equivalents.

Corrective Action Plans:

A change in financial personnel within the district has been implemented. An internal policy has also been implemented that all bank account reconciliations have to be submitted to the current financial consultant for review no later than the end of the month following the month of reconciliation. That will allow for any inquires or adjustments to be made in a timely manner and keep the district in compliance within the forty-five-day requirement.

Estimated Completion Date: July 31, 2024

Contact Person: Dr. Tangela Madge, Superintendent

Telephone: 229-732-2641

Email: tangela.madge@sowegak12.org

FS 2023-002 Improve Controls over Financial Reporting

Internal Control Impact:

Significant Deficiency

Repeat of Prior Year Finding:

FS 2022-001

Description:

The School District did not have adequate internal controls in place over the financial statement reporting process.

Corrective Action Plans:

The financial consultant will review all invoices processed or received between the end of the fiscal year and the finalization of the required reports. All known vendors associated with the capital projects will also be subject to analysis to verify if there are any additional entries required to properly report all expenses.

Estimated Completion Date: December 28, 2024

Contact Person: Dr. Tangela Madge, Superintendent

Telephone: 229-732-2641

Email: tangela.madge@sowegak12.org

Signature:

Title: Superintendent